All-Big Ten Linebacker Tom Rusk

CHARLES &

中国的公司的 建制

1.20% Start

78



1978 Football Guide and Record Book

Compiled and edited by The University of Iowa Sports Information Office. Distributed free to news media. Available to the public for \$2.00 per copy.

Table of Contents

Assistant Coaches		•	•	•	•		•0	•3	•	•	. 1	8-9
Commings, Bob		•	•		•					•		7
Depth, Pre-Season		•••	•			.,		•				11
Depth, 1977 Final Game)		•	•	•	•	•	•	•	•	•	11
Directory, Staff			•					•				4
Elliott, Bump	s.•		•		•	•	•		•	•	•	5
Hall of Fame Hawkeyes	•	•	•		•	•	•		•	•	•	10
Headquarters on Road .	•		•	•	•	•	•		•	•	•	3
Herky and Floyd	•			ł	•	•		•	•			72
News Media Information	•	÷		÷					•		•	2

Opponents
Outlook12-13
Player Profiles
Pronunciation Guide10
Records Section43-71
Results, 1977 3
Review, 1977
Roster, Freshmen
Roster, Varsity
Schedule, 1978 3

Number, Please . . .

(The Iowa City area code is 319)

Office	Home	Office	Home
Beckman	5 338-8259	Kemp353-3919	351-6528
Commings353-5070	338-4411	McCarney353-4853	626-2081
Cecchini353-7091	337-4567	Pachis353-4129	351-5195
Donovan	354-3595	Solomon	338-2660
Elliott	338-9950	Whisler353-4289	351-7535
Haddy	351-3012	Wine353-3038	337-3933
Hayes	338-6387	Wyatt353-3040	338-9847

News Media Information

KINNICK STADIUM is located on the west campus in the heart of the University's athletic complex. It is a few minutes' drive from Interstate 80 and the lowa City airport, about 30 minutes from the Cedar Rapids airport.

PRESSBOX at the stadium is on the west side and accessible by elevator. One of the nation's finest, it was completed in 1958 at a cost of \$490,000 (cost to build Kinnick Stadium was \$500,000 in 1929). The first deck has 89 seats for working press. The second deck contains ten booths for radio and television. The third and four levels have photo and radio booths and VIP areas. A pregame lunch is served on the first and second decks. The pressbox is 100 feet high and extends between the 25-yard lines.

PRESS TICKET requests should be directed to George Wine, sports information director. Requests should be filed early enough in advance to allow time for processing.

ATHLETIC OFFICES are located on the east side of the lowa Field House. The Field House is also on the west campus, near the stadium.

MOTELS in the immediate lowa City area include the Carousel (351-6324), Highlander Inn (354-2000), Ironmen Inn (351-6600), Holiday Inn (338-9771), Howard Johnson Lodge (338-7841), Ramada Inn (645-2940), Colosseum Lodge (354-5500). YOUR HOSTS in the Kinnick Stadium pressbox are George Wine and Phil Haddy.



Phil, George and Lynn

Wine joined the Iowa staff in 1968 after working at Northern Iowa and Memphis State. He is a member of the NCAA Public Relations Committee. A native of North English, he's an Air Force veteran and an Iowa graduate. George and his wife, Anne, have a son, Steve. Born 6/9/31.

Haddy became part of the Hawkeye staff in 1971. A native of Cedar Rapids, he holds two degrees from Iowa and has worked for two radio stations. Phil and his wife, Elaine, have a son, Jason, and a daughter, Jamie. Born 9/10/47.

SPORTS INFORMATION OFFICE is located in Room 110 of the Iowa Field House. The office phone number is 319/353-3038, and the secretary is Lynn Kroeger.

The Iowa press box has been cited by the Football Writers of America for outstanding service.

1978 Schedule

Date	Opponent	Site	Time
Sept. 1	6 Northwestern	lowa City	1:05 CDT
Sept. 2	3 Iowa State	lowa City	1.05 CDT
Sept. 3	0 Arizona	Tucson	7:30 MST
Oct.	7 Utah (Band Day)	lowa City	1.05 CDT
Oct. 1	4 Minnesota	Minneapolis	1:30 CDT
Oct. 2	1 Onio State	Columbus	1:30 EDT
Oct. 2	8 Purdue (Homecoming)	lowa City	1:05 CDT
Nov.	4 Michigan	lowa City	1:05 CST
Nov. 1	1 Indiana	Bloomington	1.30 EST
Nov. 1	8 Wisconsin (Dad's Day		
	and Lettermen's Day)	Iowa City	1:05 CST
Nov. 2	5 Michigan State	East Lansing	1:00 EST

1977 Results

Won 4, Lost 7, Tied 0

Game S	core	Site	Attendance
UCLAL MinnesotaW	12-10 7-41 16-34 18-6	lowa City lowa City Los Angeles . lowa City	53,725 59,725 53,110 35,636 57,460
PurdueL Michigan	6-27 21-34 6-23	lowa City Lafayette Ann Arbor	
WisconsinW	21-24 24-8	Iowa City Madison	
Home Attendences			

Home Attendance: 377,410 (53,916 avg.) Road Attendance: 274,459 (68,615 avg.) Total Attendance: 651,869 (59,261 avg.)

Road Headquarters

Dates Sent or	Opponent	Motel/Hotel	City	Telephone
Sept. 29-30 Oct. 13-14	- anzona	Doubletree Inn	Tucson	602/881-4200
Oct. 20-21	annicsola	Marriott Inn	Bloomington	612/854-7441
Nov. 10-11	onio otale	Imperial House	Columbus	614/486-0211
Nov 24 05	Indiana		Bloomington	812/332-9453
- 24-25	Indiana Michigan State	Holiday Inn South	East Lansing	517/393-1650

Athletic Staff Directory


Athletic Director	. Chalmers (Bump) Elliott (Michigan, '48)
Associate Director	Francis Graham
Assistant Director	Gary Kurdelmeier (lowa, '58)
Assistant to Director	
Sports Information Director	
Assistant	Phil Haddy (lowa, '69)
Academic Counselor	
Medical Supervisor	Dr. Harley Feldick (Iowa, '42)
Physical Therapist	Ed Crowley (Purdue, '68)
Assistant	John Streif (lowa, '70)
Equipment Manager	
Assistant	Lamont Kelley
Maintenance Supervisor	Darrell Brown

Coaching Staff

Assistant	Duane Banks (Northern Colorado, '65) Fred Mims (Iowa, '72)
Basketball Coach	Lute Olson (Augsburg, Minn., '56)
Accistant	
Assistant	Johnie Butler (Carthage, '71)
Assistant	Jim Rosborough (Iowa, '66)
Assistant	Bab Commings (lowa, '60)
Football Coach	Bob Commings (Iowa, '60)
Assistant	Dave Beckman (Baldwin-Wallace, '61)
Assistant	
Assistant	Larry Donovan (Nebraska, '64)
	Dan McCarney (Iowa, '75)
	Gus Pachis (Miami-Ohio, '64)
Assistant	
Assistant	
Assistant	Bernie Wyatt (Iowa, '62)
Golf Coach	
Gymnastics Coach	Dick Holzaepfel (Michigan, '41)
Assistant	Noil Ocharity (Jame 170)
Assistant	
Tennis Coach	John Winnie (Cornell College, '36)
Assistant	J. Robinson (Oklahoma State, '69)
Assistant	
	Chuck Yagla (lowa, '77)

The Athletic Director

CHALMERS (BUMP) ELLIOTT is in his ninth year as lowa's top athletic administrator. He was appointed to the position June 11, 1970, and oversees a staff of 35 men, 11 intercollegiate sports, and a large physical plant.



Bump's rise through the Big Ten ranks has been punctuated with success at every stop. Highlights of his tenure at lowa include nine Big Ten championships in three sports plus three NCAA wrestling titles.

Elliott has been personally involved in four Big Ten football titles and four Rose Bowl appearances. He was an assistant coach at Iowa for five years and helped build the Hawkeyes into the power of the Big Ten that began with league and bowl championships in 1956.

lowa won two more Big Ten crowns in the next four years, but Bump was

tapped by his alma mater, Michigan, to join the staff there in 1957. He became head coach two years later, and his term as Wolverine boss was highlighted by conference and Rose Bowl wins in 1964. Elliott's 10-year record was 51-42-2 when he quit coaching after the 1968 season to accept administrative duties. After 18 months as Michigan's associate AD, he became athletic director at Iowa.

Elliott played three sports at Michigan in 1946-47-48. A brilliant halfback, he topped the Big Ten in scoring in 1947 with 54 points and spurred the Wolverines to Big Ten and Rose Bowl championships. He led his team in pass receiving and averaged more than five yards a carry. He earned All-America honors, as did his brother Pete, a Michigan quarterback. Bump also played parts of two seasons (1943-44) as a Marine trainee at Purdue. He was selected the Big Ten's MVP in 1947.

Elliott's first coaching job was as an assistant at Oregon State (1948-51). Then he served on the staffs at Iowa (1952-56) and Michigan (1957-58) before becoming head coach there.

Bump is a native of Bloomington, III. His father, Dr. J. Norman Elliott, was a physician there and also coached at Illinois Wesleyan and Northwestern. Bump was discharged from the Marines in 1946 and received his degree at Michigan in 1948. He and his wife Barbara have three children: Bill, Bob, and Betsy. All are married. Bump was born in Detroit January 30, 1925.



6-2,232-LB. SENIOR MIDDLE LINEBACKER FROM DUBUQUE, IA.

HAD SCHOOL RECORD 107 SOLO TACKLES IN 1977- 176 SOLOS LAST TWO SEASONS!

1977 HONORS INCLUDED UPI & AP DEFENSIVE PLAYER OF WEEK, PLUS DEFENSIVE PLAYER OF GAME (BY ABC-TV) IN BIG WIN OVER IOWA STATE ...



"SACK BENDER,

COACHES' COMMENTS: BO SCHEMBECHLER, MICH.-"RUSK IS A REAL PLAYER. WE HAVE GREAT RESPECT FOR HIM"

LEE CORSO, IND -"RUSK IS IOWA'S STOPPER. HE'S A SUPER LINEBACKER"

BOB COMMINGS, IOWA- "TOM IS AMAZINGLY CONSISTENT, HE'S A GREAT LEADER"

The Head Coach

BOB COMMINGS begins his fifth season as head coach with high hopes of piloting the Hawkeyes to a winning year and first-division finish in the Big Ten. Progress has been substantial since Bob took over at lowa following a



winless 1973 campaign. The schedule, always tough, has not prevented the Hawkeyes from becoming a highly competitive team under Commings. It looked like lowa was ready to break the .500 barrier last year after opening with two victories, but six losses in the next seven games ended those ambitions. Nobody was more disappointed than Commings, whose four-year record at lowa is 15-29 in all games and 11-21 in the Big Ten. Bob has spurred the Hawkeyes to some satisfying upsets, such as victories over UCLA, Penn State, Iowa State, Minnesota, and Michigan State.

Success at Iowa is nothing new to Commings, who enjoyed plenty as a player. The smallest lineman in the Big Ten at 173 pounds, Bob was a junior guard on Iowa's Big Ten and Rose Bowl championship team of 1956. The following season he won all-conference honors and was named his team's most valuable player. The Hawkeyes had a record of 16-2-1 in Bob's last two years at Iowa.

Bob finished his undergraduate work at Iowa and stayed on to serve as an assistant freshman coach two seasons. He left coaching for a brief time, then took over at Struthers, Ohio, in 1962 and in the next seven years compiled a record of 50-16-4. That was good enough to earn him a shot at the top job in the state: Washington High School in Massillon. In five seasons at the tradition-rich high school, Commings produced a record of 44-5-1 and had the state championship team in 1970, when he earned coach of the year honors. His total high school record is 94-21-5.

Bob is a native of Youngstown, Ohio, where he was an all-state football guard and a baseball shortstop. He enrolled at Iowa in 1952, won a letter the next season, then spent two years in the Army in Europe. He is married to the former Sharon McGinnis of Iowa City. The couple has two sons, Bob Jr., an Iowa quarterback, and Don.

An entertaining public speaker, Bob has appeared before literally thousands of persons since taking the Iowa job December 14, 1973. One of several former Massillon coaches now in major college or professional football, Bob is big on physical conditioning and regularly plays paddleball and tennis. He is the fifth former Hawkeye to coach at his alma mater. Commings was born December 24, 1932, in Youngstown, Ohio.

Coaching Staff

Dave Beckman Offensive Line



A native of Bellevue, Ohio, where he was an all-state lineman, Beckman went on to Baldwin-Wallace College and starred in football and track. He coached

in Ohio high schools at Youngstown, Warren and Akron after a year on the staff at Baldwin-Wallace. He came to lowa Dec. 21, 1973, after coaching at the college level at Adrian and Evansville. He and his wife Pat have two sons, Tim and Ted. Born 6/8/38.

Tom Cecchini Defensive Coordinator



This is the second time around on the Iowa staff for Cecchini, who was Hawkeye linebacker coach in 1974-75. He then served two years as defensive co-

ordinator at Tulane. Cecchini (pronounced cha-KEE-nee) was an all-Big Ten linebacker and captain at Michigan for Bump Elliott. He was head coach at Xavier two years. Tom and his wife Lynn have two sons, David and Jason. Born 9/12/46.

Larry Donovan Quarterbacks



A graduate of Nebraska, where he was president of the lettermen's club, Donovan started his coaching career there as a graduate assistant. He was on the staffs at South Dakota and Washington State before his appointment at Iowa February 10, 1976. As an army lieutenant, he coached a service team to an unbeaten season while serving in Korea. He and his wife Georgia have two daughters, Andrea and Molly. Born 3/31/41.

Tom Hayes Defensive Backs



A fine defensive back at Iowa, Tom Hayes played for two Hawkeye teams that finished in the Big Ten's first division. He joined the Iowa staff in April,

1977, after coaching three years at Kuemper of Carroll. He has also served on the staffs at Regina of Iowa City, LaSalle of Cedar Rapids, and Coe College. An Atlantic native, Tom and his wife Cindy have one son, Andy. Born 3/26/49.

Paul Kemp Offensive Backs



A former Iowa quarterback, Paul Kemp joined the Hawkeye staff in April, 1977, after serving as head coach four years at Boston University. His

background includes staff assignments at Ball State, Arizona State, Iowa State, and Pittsburgh, plus a scouting job with the Atlanta Falcons. A native of Waterloo and an Army veteran, Paul and his wife Beth have three daughters: Michelle, Melinda, and Mellissa. Born 2/9/ 31.

Dan McCarney Offensive Line



A co-captain at Iowa in 1974 (Bob Commings' first season as head coach), Dan Mc-Carney was a solid performer at offensive guard who was later

drafted by the Atlanta Falcons. One of the most dedicated Hawkeyes of his era, he served his apprenticeship at lowa as a graduate assistant before joining the staff full-time in April, 1977. Dan is a bachelor and a native of Iowa City. Born 7/28/53.

Gus Pachis Linebackers



A native of Massillon, Ohio, Pachis coached there and at Canton, Ohio, before joining the Iowa staff January 20, 1976. He was on the Massillon staff for

10 years, the last five while Bob Commings was head coach there. He is a graduate of Miami of Ohio and holds a master's degree from Akron. He and his wife Karen have a son, Trevor. Born 1/8/41.

Rich Solomon Receivers



Rich Solomon's biggest thrill as an Iowa defensive back came in 1969 when he made a game-saving interception against Michigan State in a regionally televised game. He was a Hawkeye graduate assistant before serving on the staffs at Dubuque University and Southern Illinois. He joined the Iowa staff in January, 1977. A New Orleans native, Rich is single. Born 12/8/49.

Bill Whisler Defensive Tackles



As an offensive end for the Hawkeyes, Whisler caught 30 passes for 444 yards and four touchdowns. He played in the North-South game following his

senior season. He played ten years in the Canadian League as a defensive end and made all-league four times. He played in the first Canadian all-star game. He was on the coaching staff at Yankton College before coming to Iowa February 27, 1974. He and his wife Earlyn have a daughter, Neeley. Born 11/15/40.

Bernie Wyatt Defensive Ends



An MVP for Iowa as a junior in 1960, Wyatt was a defensive back who intercepted seven career passes and played in the Blue-Gray game following

his senior season. He coached at Regina of Iowa City and Lindenhurst, N.Y., before returning January 15, 1974, to coach at his alma mater. An all-American prep at Amityville, N.Y., he and his wife Barbara have two sons, Brad and Barry. Born 8/21/38.

Pronunciation Guide

Doug Benschoter	BEN-scoot-ir
Gary Czerniakowski	sir-nuh-COW-ski
Charles Danzy	DAN-zee
Jeff DeVilder	duh-VILL-dur
Doug Dunham	DONE-um
Tom Frantz	FRAUNTZ
Greg Gilbaugh	GILL-baw
Tim Gutshall	GUTT-shawl
Jay Hilgenberg	HILL-gun-berg
John Hogarty	HOE-garr-tee
Dave Holsclaw	HOLES-claw
Herman Krieher	CRY-ir
Jon Lazar	

Tony Lucente lou-SENT-ee	
Mark Mahmens MAY-muns	
Dean McKillip muh-KILL-ip	
Jim Molini mo-LEE-nee	
Dennis Mosley MOZE-lee	
Sam Palladino pal-uh-DEAN-oh	
Matt Petrzelka PET-ruh-ZEL-ka	
Doug Piro PEER-oh	
Todd Schumacher SHOE-ma-kir	
Phil Suess SOOSE	
Steve Vazquez vass-KWEZ	
Leven Weiss WICE	
Ben Wozniak WOZE-nee-ak	

Hall of Fame Hawkeyes

Eleven men who have been associated with Iowa football are members of the Hall of Fame, named by the National Football Foundation and/or the Helms Athletic Foundation.

Six men have been named to the Halls of both foundations: Howard Jones, coach; Nile Kinnick, player; Gordon Locke, player; Fred (Duke) Slater, player; Dr. Edward Anderson, coach; Edward (Slip) Madigan, coach.

Four men have been named to the Hall of the Helms Foundation: Calvin Jones, player; Ossie Solem, coach; Emlen Tunnell, professional player; Eric Wilson, publicist. Aubrey Devine was named to the NFF Hall as a player.

Kinnick Stadium

lowa Stadium was renamed in 1972 to honor Nile Kinnick, Heisman Trophy winner and star halfback of the legendary 1939 lowa Ironmen. The concensus all-American and Phi Beta Kappa scholar was killed when his plane went down at sea while he was serving in the Navy in World War II. Kinnick Stadium was built in 1929 at a cost of less than a half million dollars. It has undergone several major renovations and today has a capacity of some 60,000.

Quick Facts

Location: Iowa City, Iowa Enrollment: 22,500 Nickname: Hawkeyes Colors: Black and Gold Conference: Big Ten Kinnick Stadium: 60,000

Ticket Price: \$8.00 Ticket Information: Phone 319-353-4710 Write Ticket Manager Iowa Field House The University of Iowa Iowa City, Iowa 52242

Preseason Depth

Jim Swift** TE Matt Petrzelka* LT Lemuel Grayson* LG Jay Hilgenberg* C Don Willey* RG Sam Palladino** RT Brad Reid* SE Bob Commings, Jr.* QB Dennis Mosley** TB Jim Frazier* WB Jon Lazar*** FB Scott Schilling PK

Offense

Ben Wozniak Brian Ward Joe Willis** Mike Mayer*** Jeff DeVilder* Jim Cody Mike Brady** Jeff Green Dennis Martin Rod Morton* Dean McKillip Dave Holsclaw*

Bill Ross Demetrius Tyson* Greg Gilbaugh* Tim Holmstrom* Herlyn Harrington Paul Postler Doug Dunham* Doug Piro*

Bill Harmon

Defense

LE Darrell Hobbs* LT Joe Hufford** BT John Harty* RE Steve Vazquez*** LLB Leven Weiss** MLB Tom Busk*** RLB Tim Gutshall** CB Mario Pace** SS Dave Becker** FS Charles Danzy*** CB Cedric Shaw** PUNT Dave Holsclaw*

Tom Woodland Mark Mahmens* Doug Benschoter*** Steve Wagner** Bryan Skradis* Bobby Hill* Jim Molini** Mike Steverson Kent Ellis* Kevin Ellis* George Person

Bruce Kittle Fred Kinkaid Dan Schultz** Phil Michel Tom Riley Jeff Bobek Tony Lucente

Tegre Taylor Phil Suess Gary Czerniakowski

Depth for Final Game of 1977 Season

(Underlined players NOT on 1978 roster)

OFFENSE

TE	Jim Swift Matt Petrzelka
LT	Barry Tomasetti Doug Benschoter
LG	Mike Mayer Lemuel Grayson
С	Jim Hilgenberg Mark Callaghan
RG	Rich Cunningham Greg Gilbaugh
RT	Sam Palladino Jay Hilgenberg
SE	Mike Brady Brad Reid
QB	Tom McLaughlin Bob Commings
TB	Tom Renn Dennis Mosley
FB	Jon Lazar Jim Arkeilpane
WB	Jim Frazier Jesse Cook

DEFENSE

LE	Darrell Hobbs Steve Wagner
LT	Mark Mahmens Joe Hufford
RT	John Harty Joe Willis
RE	Steve Vazquez Jim Molini
LLB	Mike Jackson Leven Weiss
MLB	Tom Rusk Tim Gutshall
RLB	Dean Moore Bryan Skradis
CB	Rod Sears Mario Pace
SS	Shanty Burks Cedric Shaw
FS	Dave Becker Kent Ellis
CB	Cedric Shaw Charles Danzy

The Outlook

There are several reasons Coach Bob Commings thinks this could be his turnaround year at Iowa. First of all, the Hawkeyes have become more competitive in each of Bob's four years at Iowa. Second, this is Commings' club; he and his staff recruited every member of the squad. Third, this is the first time Bob has had a senior-dominated team, one whose leaders will be mature veterans.

"I'll say it again," predicts Commings, slipping in his only qualification for a successful season: "If we can field a healthy football team this fall we will be good."

Injuries certainly cut down on the Hawkeyes' effectiveness last season, especially on offense. The absence of tailback Dennis Mosley took away the outside and home run threat, and a series of ailments in the line hurt the consistency of the running game.


"I thought our running game showed real improvement during spring practice," reports Commings. "I'm encouraged about progress there. We had a good spring practice in all areas. The attitude was good, we did a lot of teaching and we made a lot of progress."

Failure to win a couple of close games last year cost the Hawkeyes a winning season. To break the .500 barrier, lowa must jazz up its running game and improve a pass defense that was often burned in 1977. For the passing game to be as good as last year, a replacement must be found for quarterback Tom McLaughlin. Defense against the run could be lowa's best ever.

The schedule offers the usual stiff challenges and includes the perennial Big Ten leaders, Ohio State and Michigan. Illinois is the only conference opponent not on the slate. Nonleague foes are lowa State, Arizona, and Utah. THE OFFENSE: Although he missed three games because of injury, Tom Mc-Laughlin passed for more than 1,000 yards and had a 51 percent completion rate. His arm put punch in the wing-T attack and replacing him is vital to lowa's success. Four candidates are standing in line but the two who appear to have the inside track are Bobby Commings and Jeff Green. Both are sophomores. Commings directed lowa to victory over lowa State last year when Mc-Laughlin was sidelined.

Speedy Dennis Mosley, injured much of last year, keys the running game, although fullback Jon Lazar is also back (he has been the rushing leader two straight seasons). Mosley has the potential to break the 1,000-yard barrier. The coaching staff thinks wingback Jim Frazier is a budding star, but he must rebound from knee surgery.

Frazier is backed up by Rod Morton,



Dennis Mosley

who had lowa's only 100-yard game last year. Neither reserve tailback, Dennis Martin or Milton Turner, has experience. The reserve fullbacks are Dean McKillip, who played some as a freshman, and huge Bill Harmon, a transfer from Ohio State.

Tight end Jim Swift, going into his junior year, may be on the verge of stardom. Brad Reid and Mike Brady are sure-handed,' veteran wide receivers. The offensive line will feature another Hilgenberg at center (this one is Jay), but the other names are not so familiar although there is a fair amount of experience in the group.

THE DEFENSE: Iowa has a new coordinator, Tom Cecchini, and although he will continue to go with the 4-3 front that's been tough against the run, he's switched to zone coverage in the secondary. If that move noticeably improves the pass defense, then the Hawkeyes will be very difficult to attack.

At middle linebacker, Tom Rusk is the heart of the defense. His presence gives the Hawkeyes some latitude other teams may not enjoy. Around him, however, are some very talented and large veterans. Darrell Hobbs, Steve Vazquez, and Steve Wagner give Iowa a trio of tough, experienced ends.

In Commings's first year at Iowa he was looking for anybody, but ANYBODY, to play tackle. Now he has four big, proven men at that position. John Harty won all-Big Ten honors as a freshman and seems ticketed for stardom. Joe Hufford and Doug Benschoter return for their senior seasons, and Mark Mahmens came on rapidly as a sophomore last year.

There are six veteran linebackers, including Rusk. Leven Weiss and Tim Gutshall are listed as the top outside backers, but Jim Molini, switched from end, is certain to be a factor once he adjusts to the position. Bobby Hill and Bryan Skradis are lettermen who strengthen this spot.

The secondary may not be the swiftest in the Big Ten, but it does have four starters with considerable experience. Cedric Shaw and Mario Pace line up at the corners, while Dave Becker and Charles Danzy are the safeties. The Ellis twins, Kent and Kevin, developed rapidly as freshmen, but there are no other lettermen.

KICKING GAME: Dave Holsclaw was ticketed to handle lowa's punting game last year, which he did in fine style. He was also pressed into duty as a kickoff and placement specialist and proceeded to break three school field-goal records. He may handle everything again this season unless Scott Schilling beats him out of the placement job. Schilling suffered a freak accident with a golf cart just before the second game last year.




Steve Vazquez

**Dave Becker—DB, 6-2, 190, Sen., Atlantic, Ia.

COLLEGE-A captain for 1978 campaign. Starter at safety all of last year and half of 1976. Tied for team lead in interceptions in 1977 with three, and tied for second in solo tackles with 45. Forced two fumbles and recovered three. Returned 16 punts 99 yards, and six for 19 yards as a sophomore. Came to lowa as a walk-on, and was put on scholarship his sophomore season. HIGH SCHOOL-Won 12 letters: four in golf, three each in football and basketball, and two in baseball. Captained football and basketball teams his senior year while being named all-conference. PERSONAL-Born January 15, 1957, in Atlantic. Winner of 1978 Ben Trickey Scholarship. Engineering major.

***Doug Benschoter—DT, 6-3, 250, Sen., Waverly, Ia.

COLLEGE—Returns to defense, where he played his first two years, after a season at offensive guard. Has career



Mike Brady

totals of 51 solo tackles and 25 assists. Intercepted a pass against Michigan State in 1976. Finished fifth in the NCAA wrestling tournament as a freshman heavyweight, but has concentrated on football since. HIGH SCHOOL—Won eight letters: three each in football and track and two in wrestling at Waverly-Shell Rock. All-state in football twice. State champ in wrestling. Had a 57-3 career record. Set a school mark in the discus with a toss of 167-5. PERSONAL —Born August 15, 1957, in Waverly. General arts major.

**Mike Brady—SE, 5-10, 175, Sen., Canoga Park, Cal.

COLLEGE-Led Iowa in receiving last year with 26 catches for 357 yards, and was one of two players to catch two touchdown passes. Career figures show 35 catches for 511 yards, with a long gain of 32 yards against Wisconsin in 1976. Was sixth in the Big Ten last year with 22 catches for 293 yards and one touchdown. Caught six passes against Michigan. Returned three punts nine yards last year, and five for 19 as a sophomore. HIGH SCHOOL-Lettered twice each in football and baseball at Crespi Carmelite. All-state in football. Set school records with 19 catches in one game and 73 in a season. PER-SONAL-Born March 5, 1957, in Brunswick, O. Broadcasting major.

*Bob Commings, Jr.—QB, 6-1, 200, Soph., Iowa City, Ia.

COLLEGE—Debuted with two touchdown passes in season-opening win against Northwestern after two veterans were injured. Started in win over Iowa State and two ensuing Iosses, but saw only limited duty after Tom McLaughlin returned. Completed 21 of 43 passes for 199 yards and two touchdowns. Had minus-26 yards rushing in 32 carries. Had long pass of 27 yards at UCLA, and long run of 26 yards against Arizona. HIGH SCHOOL—Lettered six times at City High: twice in football and track and once in baseball and basketball. Named all-city and all-conference his senior year. PERSONAL—Born April 9, 1959, in Iowa City. Son of Iowa's head coach. Liberal arts major.

***Charles Danzy—DB, 5-11, 195, Sen., Massillon, O.

COLLEGE—Missed most of last season with injuries, but started some as sophomore. Recovered one fumble last year and made 12 tackles. Career totals of 52 solo stops and 20 assists. HIGH SCHOOL—Lettered three times in football as running back and linebacker at Washington under Bob Commings. Allstate on defense, and played in Ohio all-star game. PERSONAL—Born September 6, 1955, in Massillon. General studies major.

*Kent Ellis—DB, 6-2, 185, Soph., DeWitt, Ia.

COLLEGE—Played on specialty teams and saw limited action as a defensive back during freshman season. Had one solo tackle and three assists. HIGH SCHOOL—Won nine letters at Central: three in track and two each in football, basketball, and baseball. All-conference twice in both football and basketball, and ran on state-champion medley relay team. PERSONAL—Born February 26, 1958, in DeWitt. Twin brother Kevin also plays for Iowa. Member of National Honor Society. Engineering major.

*Kevin Ellis—DB, 6-2, 190, Soph., DeWitt, Ia.

COLLEGE-Led team in kickoff returns

as a freshman, with 10 for 195 yards, all in last five games. Long return of 35 yards came against Michigan State. Finished fifth in Big Ten with a 19.5 average. Also played on other specialty teams. HIGH SCHOOL-Lettered nine times at Central, with three in track and two each in basketball, baseball, and football. Won seven conference track titles, and ran on state-champion medley relay team. Second-team all-state in football as a senior. PERSONAL-Born February 26, 1958, in DeWitt. Twin brother Kent also plays for Iowa. Member of National Honor Society. Broadcasting and film major.

*Jim Frazier—WB, 5-9, 175, Soph., Waterloo, Ia.

COLLEGE—Saw increasing action as rookie season progressed, making 11 of his 12 catches in last six games. Started final four contests. Receptions were good for 126 yards, with a long gainer of 35 on a spectacular diving catch against Ohio State. Rushed 38 times for 77 yards, with long gain of 17 and a 13yard touchdown run against Wisconsin.



Jim Frazier


Returned one kickoff 17 yards. Had knee surgery last spring. HIGH SCHOOL —Lettered seven times at West: twice each in football and basketball and three times in track. All-state twice in football and track. Led football team to conference title twice. One of the state's top hurdlers. PERSONAL—Born July 5, 1959, in Portageville, Mo. Broadcasting major.

*Lemuel Grayson—OG, 6-3, 221, Jun., Detroit, Mich.

COLLEGE—Started last season against Michigan, and saw considerable action in six other games at guard. HIGH SCHOOL—Won three letters in football and two in track at Cass Tech. All-conference and all-city in football as a senior. PERSONAL—Born January 22, 1958, in Detroit. Engineering major.

Jeff Green—QB, 6-0, 185, Soph., Newhall, Cal.

COLLEGE-Played last 75 seconds of



John Harty

Wisconsin game in only action of rookie season. Completed four of 10 passes for 66 yards and a touchdown in the spring game, and carried six times for 37 yards. HIGH SCHOOL—Won three letters in football and two in baseball at Hart. All-city and all-conference in both sports. PERSONAL—Born June 4, 1959, in Madison, Wis. Liberal arts major.

**Tim Gutshall—LB, 6-0, 205, Sen., Massillon, O.

COLLEGE—A 1978 captain who saw action in all but one game last season, on specialty teams and as back-up to Tom Rusk. Had 14 tackles and seven assists. Won the 1978 Nile Kinnick Scholarship, given annually to the Iowa athlete displaying excellence in academics and leadership. HIGH SCHOOL —Won three letters each in football and baseball at Washington, playing football under Bob Commings. All-conference twice in football. PERSONAL— Born March 14, 1957, in Massillon. Premedicine major.

*John Harty—DT, 6-6, 260, Soph., Sioux City, Ia.

COLLEGE—Second-team all-Big Ten following exceptional freshman season. Third on team in tackles, with 34 solos and 26 assists. Forced one fumble and recovered one. HIGH SCHOOL—Won two letters each in football, basketball, and track. First-team all-state in football. PERSONAL—Born December 17, 1958, in Sioux City. Liberal arts major.

*Jay Hilgenberg—C, 6-3, 240, Soph., Iowa City, Ia.

COLLEGE—Played in last 10 games of rookie season as a reserve offensive lineman: three at right tackle and seven at center. HIGH SCHOOL—Lettered twice each in football and wrestling at City High. All-conference in football. PERSONAL—Born March 21, 1959, in Iowa City. Follows in footsteps of brother Jim, who was a three-year starter at center and graduated last year. Father, Jerry, was all-America center at Iowa in 1950s. Uncle, Wally, was all-Big Ten linebacker at Iowa in 1960s, and now plays for Minnesota Vikings. Liberal arts major.

*Darrell Hobbs—DE, 6-6, 250, Sen., Cedar Rapids, Ia.

COLLEGE—Made 45 tackles last season and was fifth on team with four tackles for losses while seeing action mostly in a reserve role. Transferred to lowa after being named to the first-team junior college all-America unit while playing at Ellsworth, which went to the national championship game. HIGH SCHOOL— Won two letters each in football, basketball, and track at Washington. Captain in all three sports, and all-state in football. PERSONAL—Born July 4, 1957, in Cedar Rapids. Nicknamed Pooky. General studies major.

*Dave Holsclaw—K, 6-2, 193, Jun., Clinton, Ia.

COLLEGE-Given place-kicking duties last year when Scott Schilling was injured on eve of Iowa State game. Responded by breaking three school fieldgoal records: had four (33, 18, 24, and 20 yards) against Minnesota, kicked nine during season (in 16 tries), and had 51-yard boot against Michigan State. Fifth in the Big Ten in kick-scoring, and tallied 39 points for Iowa. Averaged 35.8 yards on 73 punts in 1977, and was sixth in Big Ten with 35.9 average. Longest kick of 60 yards came in freshman year against Indiana. Career average is 36.3. HIGH SCHOOL-Won 10 letters at Clinton: three in track and

baseball and two in football and basketball. All-conference in football as a senior, when he kicked a state-record 48-yard field goal, and three times in baseball. PERSONAL—Born October 12, 1957, in Clinton. Business major.

**Joe Hufford—DT, 6-2, 238, Sen., Mt. Vernon, Ia.

COLLEGE—Knee problems required frequent visits to sideline last year, but still made 38 tackles and recovered two fumbles. Career totals show 63 solo tackles and 30 assists. Played linebacker as a freshman. HIGH SCHOOL—Won 10 letters at Mount Vernon: four in wrestling and three each in football and baseball. All-state in football twice, and captained state champions in senior season. All-conference in wrestling and baseball, twice each. PERSONAL— Born April 24, 1957, in Mt. Vernon. Nicknamed Puffy. Business major.



Dave Holsclaw

Bruce Kittle—DE, 6-4, 230, Soph., Cedar Falls, Ia.

COLLEGE—Missed most of freshman season with neck injury. Moved from defensive tackle to end last spring. HIGH SCHOOL—Won two letters in football and one in wrestling at Cedar Falls. Captain in both sports. First-team all-state in football, and heavyweight runnerup in state wrestling tournament. PERSONAL—Born January 20, 1959, in Waterloo, Ia. Liberal arts major.

***Jon Lazar—FB, 6-1, 210, Sen., Tama, Ia.

COLLEGE—Captain who has led Iowa in rushing each of the last two seasons. Totaled 411 yards last year and 392 in 1976. Has caught 20 career passes for 310 yards, and has tallied eight touchdowns. Long run of 40 yards came against Michigan State in 1976 on a



Jon Lazar

fake punt that went for a touchdown. Gained 90 yards rushing in that game, a career high. Iowa's second leading scorer last year with five touchdowns and second leading pass receiver with 19 receptions for 225 yards. Best day last year came against Minnesota, with 82 yards in 22 carries. Caught 35-yard touchdown pass, his longest career reception, against Indiana. HIGH SCHOOL -Lettered nine times at South Tama, with three in both football and basketball, two in baseball, and one in track. All-state in football twice, and MVP in 1974 Iowa Shrine Bowl game. Third in state 440-yard dash as a senior. PER-SONAL-Born January 19, 1957, in Marshalltown, Ia. Art major.

*Mark Mahmens—DT, 6-2, 255, Jun., Clinton, Ia.

COLLEGE—Shifted from offensive line to defensive tackle during 1977 season. Played in last seven games. Tallied 23 solo tackles, 13 assists, and recovered one fumble. Made seven solo stops against Indiana. HIGH SCHOOL—Won 15 letters at Northeast (Goose Lake): four each in football, track, and baseball, and three in basketball. All-conference in football three times, and firstteam all-state as a senior. PERSONAL— Born January 6, 1958, in Clinton. Business major.

Dennis Martin—TB, 6-0, 200, Soph., Cedar Rapids, Ia.

COLLEGE—Played briefly against Iowa State and UCLA last year. Did not carry the ball. Gained 78 yards in nine carries and scored a touchdown in spring game. HIGH SCHOOL—Lettered nine times at Regis; four each in football and basketball and once in baseball. Named all-state as a senior in football and allcity final two years in football and basketball. Set school rushing record for yards in a season. PERSONAL—Born July 14, 1959, in Chicago, III. Business major.

***Mike Mayer—C, 6-2, 250, Sen., Taylorville, III.

COLLEGE—Started at center as a sophomore, and at guard last year. Received Big Ten honorable mention last season. HIGH SCHOOL—Lettered in football, basketball, and baseball at Taylorville. All-state in football as a senior, and played in Illinois all-star game. PER-SONAL—Born October 23, 1957, in Springfield, III. Recreation major.

Dean McKillip—FB, 6-1, 205, Soph., Galesburg, Ill.

COLLEGE—Saw first extensive action in Arizona game, with nine carries for 49 yards, a pass reception, and a kickoff return. Suffered ankle injury the next week in practice, and saw little action remainder of the season. Rushing average of 5.4 was second-best on team. HIGH SCHOOL—Won six letters at Galesburg: three in track, two in football, and one in wrestling. State shot put and discus champion. All-state in football, and all-conference twice. National Honor Society member. PERSON-AL—Born September 4, 1959, in Fort Madison, Ia. Liberal arts major.

**Jim Molini—LB, 6-4, 225, Jun., Norfolk, Neb.

COLLEGE—Before sidelined by ankle injury, moved to linebacker last spring after two years at defensive end. Despite reserve role, led team in tackles for losses in 1977 with 10 for minus-69 yards. Had 42 other tackles, two forcing fumbles. Blocked a kick as a freshman. HIGH SCHOOL—Won five letters at Norfolk: two each in football and track and one in basketball. All-state in football. National Honor Society member. PERSONAL—Born October 29, 1958, in Anaheim, Cal. Liberal arts major.

*Rod Morton-WB, 6-0, 190, Sen., Neptune, N.J.

COLLEGE-Moved to wingback last spring. Injuries to others boosted him from number 4 tailback to a starting post at UCLA last year. Gained 60 yards in that game, and 115 in 16 carries the next week against Minnesota. That was the only three-figure rushing effort by an lowa player in 1977. Resumed reserve role late in the campaign, but still finished third in rushing with 259 yards in 61 carries, caught six passes and scored four touchdowns. HIGH SCHOOL—Won eight letters at Neptune: three each in football and baseball and two in basketball. First-team all-state in football as a senior, when he rushed for 1,121 yards and scored 15 TDs, one on a 93-yarder. PERSONAL-Born October 25, 1956, in Parkesburg, W. Va. General studies major.



Dean McKillip

**Dennis Mosley—TB, 5-9, 175, Jun., Youngstown, O.

COLLEGE-Second on team in rushing last year despite missing four games with elbow injury. Gained 327 yards in 59 carries, and 5.5 average was team's best. Only touchdown came on 77-yard run in Iowa State game. Named ABC offensive player of the game for his efforts against Iowa State. Scored against Indiana on a 74-yard dash as a freshman. Had career-best 99 yards on four carries in that game. Career rushing figures are 574 yards and 6.2 average. Returned nine kickoffs 180 yards in 1976, fourth best in the Big Ten. Has run 9.6 100-dash for Hawkeye track team. HIGH SCHOOL-Won three letters in football at Rayen, and was all-state as a senior. Captured state championships in the 100-, 220-, and 440-yard dashes. PERSONAL-Born March 19, 1957, in Birmingham, Ala. Liberal arts major.



Bob Commings, Jr.

**Mario Pace—DB, 6-0, 172, Jun., Stow, O.

COLLEGE—Saw action as a reserve last year. High point was interception in end zone to stop Indiana third-quarter scoring threat in a tie game. Was in on 14 tackles last season. Moved to defense from quarterback following freshman season. HIGH SCHOOL—Won three football letters as quarterback at Stow. Team captain and all-conference. Threw 99-yard scoring pass. PERSON-AL—Born January 23, 1958, in Washington, Pa. Business major.

**Sam Palladino—OT, 6-2, 255, Jun., Lindenhurst, N.Y.

COLLEGE—Has played every game for two years, starting all 11 contests at right tackle last season despite being hampered with a leg injury. HIGH SCHOOL—Won seven letters in high school: three in football and two each in wrestling and lacrosse. Captained football and wrestling squads as a senior. PERSONAL—Born October 3, 1958, in Brooklyn, N.Y. Business administration major.

*Matt Petrzelka—OT, 6-6, 250, Soph., Cedar Rapids, Ia.

COLLEGE—Played in all but one game last year as reserve tight end. Did not catch a pass. Moved to offensive tackle last spring. HIGH SCHOOL—Won four letters each in football and basketball at Regis. All-state twice in football and once in basketball. PERSONAL—Born December 31, 1958, in Cedar Rapids. Plays trombone and guitar. Prelaw major.

*Doug Piro—QB, 6-1, 185, Sen., Iowa City, Ia.

COLLEGE—Suffered knee injury in opening game last season after leading

Hawkeyes in two scoring drives. Sidelined for rest of the campaign. In his only game, completed one of two passes for minus yardage. Only lowa quarterback to finish season with plus yardage rushing, carrying five times for 26 yards. Saw limited action in 1976, hitting one of four passes and rushing nine times for minus-19 yards. Transferred to Iowa after one year at North Iowa Area Community College in Mason City. HIGH SCHOOL-Lettered seven times at City High, with three in baseball and two each in football and basketball. All-state in football for Mississippi Valley Conference champions. All-conference in basketball. Captain in all three sports. PER-SONAL-Born October 13, 1956, in lowa City. Father, Whitey, was an assistant coach at Iowa under Forest Evashevski and Jerry Burns. Business major.

*Brad Reid—SE, 5-11, 170, Jun., Marion, Ia.

COLLEGE—Caught eight passes for 151 yards last year, his first at Iowa. Was at receiving end of Iowa's longest aerial play, a 39-yarder at Michigan. Returned five kickoffs 78 yards. Transferred from Iowa Lakes Community College, where he caught 56 passes for 992 yards in his only season. HIGH SCHOOL —Won letters in five sports at Marion: three each in wrestling and baseball, and two each in football, track, and golf. All-state in football. Ran a 22.2 220dash. PERSONAL—Born December 23, 1957, in Cedar Rapids, Ia. Liberal arts major.

**Tom Renn—TB, 5-9, 182, Jun., Lowell, Ind.

COLLEGE—Knee injury last spring required surgery, and status is uncertain. Hampered by ankle problems in 1977 which limited playing time. Carried 11 times for 23 yards in 1977, after gaining 355 yards in 91 attempts in 1976. Gained 98 yards against Wisconsin as a frosh, but 14 yards in eight carries versus Indiana was best performance last year. Long gain of 30 yards came against Wisconsin in 1976. Has caught seven passes for 46 yards in two years. Has scored 20 points, all as a freshman. HIGH SCHOOL—Won 10 letters at Lowell: four in wrestling and three each in football and track. All-state in football and wrestling. Won state wrestling crown. PERSONAL—Born November 17, 1957, in Gary, Ind. Education major.

***Tom Rusk—LB, 6-2, 225, Sen., Dubuque, Ia.

COLLEGE—A 1978 captain. Made coaches look wise in their decision to move him from fullback to middle linebacker. Switch came before sophomore season, and two fine campaigns have followed. First-team all-Big Ten last year, after making second team as a sophomore. Has led lowa in tackles both years, last season nearly doubling



Doug Benschoter

closest teammate with 105 solo stops and 33 assists. The former figure is a school record. Forced three fumbles and recovered two. Led Big Ten with 75 tackles and 26 assists. Had best tacklesassists games against lowa's toughest opponents: 16-4 at UCLA, 13-3 against Ohio State, and 15-1 at Michigan. Named ABC defensive player of the game for his efforts against Iowa State. Intercepted a pass and returned it 11 vards as a sophomore. Carried twice for 10 yards during freshman season, and saw extensive action on specialty teams, Named winner of Dr. John Skien Scholarship this season, HIGH SCHOOL -Won three letters in wrestling and two in football at Hempstead. All-state twice in football. Won state 185-pound wrestling title as a senior. Captain in both sports. PERSONAL-Born July 14, 1957, in Virguoe, Wis. General studies major.

**Dan Schultz—DT, 6-2, 260, Sen., Detroit, Mich.

COLLEGE—Moved from defense to offensive tackle last year, and was moved back to defense last spring before being sidelined by a knee injury. Saw action against only Minnesota and Wisconsin in 1977. Had 19 tackles and 12 assists as a sophomore, and career figures are 29-21. HIGH SCHOOL—Won four letters each in football and basketball at St. Ladislaus. All-America in football. All-conference in basketball twice. PERSONAL—Born March 23, 1956, in Detroit. Education major.

**Cedric Shaw—DB, 6-0, 190, Jun., Newark, N.J.

COLLEGE—Had fine rookie season, with 41 solo tackles, eight assists, two passes defended, and a fumble recovery. Saw less action last year. Tallied 17 solo stops and three assists, two passes defended, and two fumble recoveries. Career-high nine solo tackles came against Minnesota in 1976. HIGH SCHOOL—Earned six letters at Barringer: four in football and two in track. Was all-city and all-conference in football twice each. National Honor Society member. PERSONAL—Born June 10, 1958, in Newark. Brother Pete was a football standout at Northwestern. Liberal arts major.

*Brian Skradis—LB, 6-1, 210, Soph., Omaha, Neb.

COLLEGE—Saw action primarily on specialty teams as a freshman. Also had reserve duty at linebacker, and recovered two fumbles in fourth quarter against Ohio State. Made six solo tackles and assisted on 10. HIGH SCHOOL —Won three letters in football and one in baseball at South. All-state in football. PERSONAL—Born February 21, 1959, in Omaha. Business major.

**Jim Swift—TE, 6-4, 238, Jun., Des Moines, Ia.

COLLEGE-Fourth on squad in receiving last year, with 11 catches for 211 yards and 25-yard touchdown catch against Michigan State. Three other receptions were good for 25 yards or more, including a long gain of 32 against Wisconsin to set up a score. Made at least one catch in eight of 11 games. Saw action on specialty teams as a rookie. HIGH SCHOOL-Won six letters at Dowling: three in basketball, two in football, and one in baseball. All-America and first-team all-state in football. Captain in basketball. PER-SONAL-Born January 7, 1958, in Des Moines. Business major.

***Steve Vazquez—DE, 6-2, 225, Sen., Lodi, N.J.

COLLEGE-Third on team in tackles for

losses last year, with six for minus-15 yards. Made 31 solo tackles and added 12 assists. Third in tackles as a sophomore, and saw considerable action as a freshman linebacker. Career totals are 83 solo tackles and 36 assists. HIGH SCHOOL—Won 11 letters at Lodi: four each in football and track and three in basketball. All-state in football, and a captain in football and basketball. PERSONAL—Born May 3, 1957, in New York, N.Y. General studies major.

**Steve Wagner—DE, 6-3, 230, Sen., Chicago, III.

COLLEGE—Saw considerable action last year, with 26 solo tackles and 10 assists. Tackled opponents behind the line three times for minus-31 yards, the latter figure fourth-best on team. Played primarily on specialty teams as a sophomore, tallying 15 tackles and six assists while forcing two fumbles. Finger injury limited practice time last spring. HIGH SCHOOL—Won three letters in football at St. Rita. All-conference and all-city. PERSONAL—Born January 6, 1957, in Chicago. Brother Mike played football for Northwestern. Business major.

**Leven Weiss—LB, 6-3, 215, Jun., Detroit, Mich.

COLLEGE—Fourth on team in tackles last year, with 42 solos and 17 assists. Career-high nine solo stops came against Michigan. Had 18 solo tackles and nine assists as a freshman. Had four tackles for losses both seasons. HIGH SCHOOL—Lettered on three conference-champion football teams, and once in swimming at Cass Tech. Allstate once and all-conference twice in football. PERSONAL—Born March 17, 1958, in Detroit. Business major.

**Joe Willis-OG, 6-4, 264, Sen., Linden, N.J.

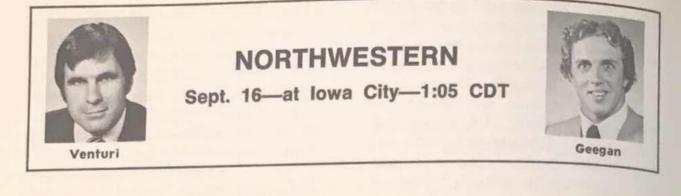
COLLEGE—Moved last spring from defensive tackle, where he played well during occasional stints of duty in 1977. Had 11 solo tackles, nine assists, and five tackles for losses. HIGH SCHOOL —Won two letters in track and one in football at Linden. PERSONAL—Born October 2, 1956, in Linden. Liberal arts major.

*Don Willey—OG, 6-2, 235, Jun., St. Louis, Mo.

COLLEGE—Moved from linebacker last year to offensive line, where he saw action at guard and tackle in seven games, and started at right guard in finale against Michigan State. HIGH SCHOOL—Won three letters in football, two in track, and one in basketball at Bishop-DuBourg. All-city, all-conference, and team captain twice each in football. PERSONAL—Born September 7, 1957, in St. Louis. Business major.



Cedric Shaw



Head Coach-Rick Venturi, first year

Ath. Director—John Pont Sports Info.—Susie Prichard Office Phone—312/492-7503 Home Phone—312/824-7104 Enrollment—6,600 Dyche Stadium—48,500 Nickname—Wildcats Colors—Purple and White Returning Lettermen—42 Returning Starters—11 Conference—Big Ten Series Record—Iowa, 24-14-3

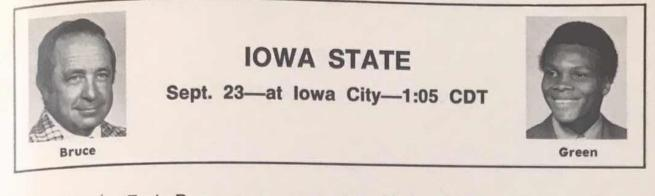
THE OUTLOOK—On the positive side, only one Big Ten team has a longer winning streak than Northwestern. On the realistic side, the Wildcats have won only one in a row, and that triumph was their lone win of 1977. New coach Rick Venturi, 31, will try to rebuild a program that has seen only 12 victories in the last half-decade. Since throwing an 80-yard touchdown pass as a freshman at Northwestern in 1965, Venturi has been partial to the forward pass, so expect the Wildcats to come out throwing. Scott Stranski, Steve Breitbeil, Bill Dierberger, and Dana Hemphill have all started at quarterback, but 6-4 junior Kevin Strasser had the edge at the close of spring drills. Todd Sheets is the top returning receiver. Dave Misler led the team in rushing as a freshman with 520 yards. There have been several position switches on the defensive side. Pat Geegan is the best of three returning starters in the secondary.

1978 Schedule Sept. 9 at Illinois Sept. 16 at Iowa Sept. 23 Wisconsin Sept. 30 at Colorado Oct. 7 Arizona State Oct. 14 at Indiana Oct. 21 Minnesota Oct. 28 at Ohio State Nov. 4 at Purdue Nov. 11 Michigan Nov. 18 Mich. State



1977 Results (1-10)

Iowa	L	0-24
Arizona State	L	3-35
North Carolina	L	7-41
Wisconsin	L	7-19
Indiana	L	3-28
Minnesota	L	7-13
Ohio State	L	15-35
Purdue	L	16-28
Michigan	L	20-63
Mich. State	L	3-44
Illinois	W	21-7



Head Coach-Earle Bruce, seven years, won 38, lost 30

Ath. Director—Lou McCullough Sports Info.—Tom Starr Office Phone—515/294-3372 Home Phone—515/232-6064 Enrollment—22,500 Jowa State Stadium—45,000

Nickname—Cyclones Colors—Cardinal and Gold Returning Lettermen—43 Returning Starters—14 Conference—Big Eight Series Record—Iowa, 17-8

THE OUTLOOK—Optimism is high at lowa State, which has won 16 games the past two seasons. Coach Earle Bruce doesn't try to hide his enthusiasm when he says, "This is probably the most talent we've ever had at lowa State." Bruce has 14 starters returning from a team that wound up 1977 with a loss at the Peach Bowl. The gem is tailback Dexter Green, who has gained well over 1,000 yards in each of the last two seasons and would be a candidate for the Heisman Trophy were the Cyclones to enjoy another good year. Quarterback Terry Rubley is the Big Eight's top returning passer, but he'll get competition from Walter Grant, a juco transfer. The defensive is molded around tackle Mike Stensrud and linebacker Tom Boskey. The search is on for both a punter and placement specialist. Bruce started his ISU career with three consecutive 4-7 seasons. He'd like to have his third straight eightvictory year.


1978 Schedule

Sept. 9 at Rice Sept. 16 San Diego St. Sept. 23 at Iowa Sept. 30 Drake Oct. 7 Nebraska Oct. 14 at Missouri Oct. 21 Oklahoma Oct. 28 at Kansas Nov. 4 Kansas State Nov. 11 at Okla. State Nov. 18 at Colorado



1977 Results (8-4)

		1.5
Wichita State	W	35-9
Iowa	L	10-12
Bowling Green	W	35-21
Dayton	W	17-13
Missouri	W	7-0
Nebraska	W	24-21
Oklahoma	L	16-35
Kansas	W	41-3
Colorado	L	7-12
Kansas State	W	22-15
Okla. State	W	21-13
N. Carolina St.	L	14-24



ARIZONA

Sept. 30-at Tucson-7:30 MST



Beyer

Head Coach-Tony Mason, five years, won 31, lost 25

Ath. Director-David Strack Sports Info.-Frank Soltys Office Phone-602/629-1919 Home Phone-602/326-5697 Enrollment-32,000 Arizona Stadium-57.000

Nickname-Wildcats Colors-Cardinal Red and Navy Blue Returning Lettermen-36 Returning Starters-13 Conterence-Pac-10 Series Record—Arizona, 3-2

THE OUTLOOK-An abundance of veterans will help Arizona play a tougher schedule resulting from the switch to the Pac-10. Thirty-six lettermen return, including 13 starters, and coach Tony Mason has signed 13 transfers. Among the returning regulars are six offensive linemen, including tight end Ron Beyer, an all-America candidate. Tackle Bill Segal's return to health is a plus. Jim Krohn, who threw for 392 yards in a back-up role last season, will start at quarterback. Hubert Oliver, who ran for 519 yards in eight games as a freshman, has moved from tailback to fullback. New tailback Dearl Nelson carried only five times in 1977. Arizona surrendered 250 points last season, and it is the defense from which the most improvement is expected. The Wildcats are in good shape at linebacker with five lettermen, including both starters, returning. Purdue transfer Cleveland Crosby will beef up the front line.

1978 Schedule

Sept. 9 Kansas State Sept. 16 Oregon State Sept. 23 at Texas Tech Sept. 30 Iowa Oct. 7 at Michigan Oct. 14 California Oct. 27 at UCLA Nov. 4 at Washington Nov. 11 at Oregon Nov. 18 Washington St. Nov. 25 Arizona State




1977 Results (5-7)

	10.00	the second se
Auburn	L	10-21
San Diego St.	L	14-21
Iowa	W	41-7
Wyoming	L	12-13
Texas Tech	L	26-32
Utah	W	45-17
Brigham Young	L	14-34
Colorado State	L	14-35
New Mexico	W	15-13
Texas-El Paso	W	41-24
Arizona State	L	7-23
Hawaii	W	17-10



UTAH

Oct. 7-lowa City-1:05 CDT



Head Coach-Wayne Howard, six years, won 43, lost 21

Ath. Director—Arnie Ferrin Sports Info.—Bruce Woodbury Office Phone—801/581-3510 Home Phone—801/295-3594 Enrollment—22,000 Rice Stadium—30,000

Nickname—Utes Colors—Crimson and White Returning Lettermen—36 Returning Starters—15 Conference—WAC Series Record—first game


THE OUTLOOK—The last two games of 1977 were typical of Coach Wayne Howard's first season at Utah: his team scored 53 points but lost twice. The return of nine defensive starters may mean improvement of last year's weakest link. Defensive end Guy Morrell will lead the unit. The offense should again be potent with quarterback Randy Gomez. The 5-8 senior was 10th in the nation in passing, throwing for 2,015 yards, and 13th in total offense. Three of the top five pass receivers also return, as do three starters in the interior line and top rusher Tony Lindsay. Gomez's throwing may preclude the need for much punting, but Howard is still happy Rick Partridge and his 44-yard average are back. Sixteen redshirts and several transfers are counted on to help the Utes. Among the former are Mike Moseley, who will start at fullback. Among the latter are defensive tackle Jeff Lyall and wide receiver Jerry Everett.

1978 Schedule

Sept. 9 Idaho State Sept. 23 at Houston Sept. 30 Colorado State Oct. 7 at Iowa Oct. 14 Weber State Oct. 21 at Wyoming Nov. 4 New Mexico Nov. 11 at Texas-El Paso Nov. 18 Brigham Young Nov. 25 at Utah State Dec. 2 at San Diego State



1977 Results	; (3	-8)
Oklahoma	L	24-62
Houston	L	16-34
Colorado State	L	3-44
Wyoming	W	23-13
Utah State	W	20-0
Arizona	L	17-45
Arizona State	L	19-47
Brigham Young	L	8-38
Texas-El Paso	W	29-17
Florida	L	29-38
New Mexico	L	24-41



MINNESOTA

Oct. 14-at Minneapolis-1:30 CDT

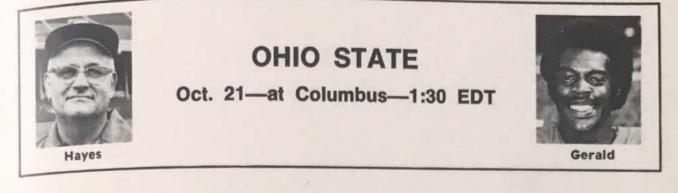


Head Coach-Cal Stoll, nine years, won 49, lost 49

Ath. Director—Paul Giel Sports Info.—Bob Peterson Office Phone—612/373-5236 Home Phone—612/757-1538 Enrollment—47,000 Memorial Stadium—56,552 Nickname—Gophers Colors—Maroon and Gold Returning Lettermen—32 Returning Starters—13 Conference—Big Ten Series Record—Minnesota, 47-22-2

THE OUTLOOK—Minnesota had a fine defensive team in 1977, holding five teams, including then number 1 Michigan, to a touchdown or less. But seven starters have departed from that unit, including two linebackers who were taken early in the NFL draft. Coach Cal Stoll has some patching up to do, but the offense won't require much of his attention because it's pretty well set. Seven of last year's top eight rushers are back, and that spells gold for the Gophers because they like to keep the ball on the ground. Kent Kitzmann, who carried an NCAA-record 57 times against Illinois, is the top returnee. Top receivers Jeff Anhorn and Elmer Bailey return to catch the infrequent throws of Wendell Avery and Mark Carlson. On defense, end Stan Sytsma and tackles Jim Ronan and Alan Blanshan are the best players. Kicker Paul Rogind has tallied 107 points in two seasons.

1978 Schedule	1977 Result	ts (7-5)
Sept. 16 Toledo	W. Michigan	W 10-7
Sept. 23 Ohio State	Ohio State	L 7-38
Sept. 30 at UCLA	UCLA	W 27-13
Oct. 7 Oregon State	Washington	W 19-17
Oct. 14 Iowa	lowa	L 6-18
Oct. 21 at Northwestern	Northwestern	
Oct. 28 at Michigan		W 13-7
Nov. 4 Indiana	Michigan	W 16-0
Nov. 11 at Mich. State	Indiana	L 22-34
Nov. 18 Illinois	Mich. State	L 10-29
Nov. 25 at Wisconsin	Illinois	W 21-0
	Wisconsin	W 13-7
	Maryland	L 7-17



Head Coach-Woody Hayes, 31 years, 231-68-9

Ath. Director—Hugh Hindman Sports Info.—Marv Homan Office Phone—614/422-6861 Home Phone—614/885-5611 Enrollment—50,000 Ohio Stadium—83,112

Nickname—Buckeyes Colors—Scarlet and Gray Returning Lettermen—44 Returning Starters—13 Conference—Big Ten Series Record—Ohio State, 26-10-2

THE OUTLOOK—That the Buckeyes will be least as good as last year's 9-3 squad is a safe guess. Some big names—Jeff Logan, Chris Ward, Aaron Brown, and Ray Griffin—are gone; but others—Rod Gerald, Tom Cousineau, and Kelton Dansler—should step smoothly into leadership roles. Woody Hayes's 27th Buckeye club will doubtless move the ball. Six of seven linemen return, and depth is plentiful. Quarterback Gerald had 1,462 yards total offense last season. The three returning fullbacks rambled for 1,054 yards, and Joel Payton scored 13 touchdowns. Tailback Ron Springs, last year's leading rusher with 1,166 yards, is back. Linebacker Cousineau and end Dansler were important cogs in 1977's defense, which recorded four shutouts. Dansler's counterpart, Paul Ross, returns, as does tackle Bryon Cato. Three veteran kickers return including Vlade Janakievski, who hit all 44 PAT tries.

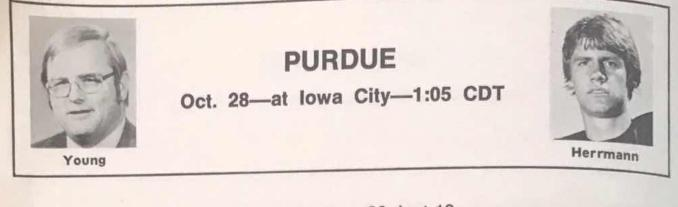
1978 Schedule

Sept. 16 Penn State Sept. 23 at Minnesota Sept. 30 Baylor Oct. 7 SMU Oct. 14 at Purdue Oct. 21 Iowa Oct. 28 Northwestern Nov. 4 at Wisconsin Nov. 11 Illinois Nov. 18 at Indiana Nov. 25 Michigan



1977 Results (9-3)

Miami (Fla.)	W	10-0
Minnesota	W	38-7
Oklahoma	L	28-29
SMU	W	35-7
Purdue	W	46-0
Iowa	W	27-6
Northwestern	W	35-15
Wisconsin	W	42-0
Illinois	W	35-0
Indiana	W	35-7
Michigan	L	6-14
Alabama	L	6-35



Head Coach-Jim Young, five years, won 36, lost 19

Ath. Director—George King Sports Info.—Tom Shupe Office Phone—317/494-8561 Home Phone—317/583-2201 Enrollment—30,500 Ross-Ade Stadium—69,200 Nickname—Boilermakers Colors—Old Gold and Black Returning Lettermen—38 Returning Starters—14 Conference—Big Ten Series Record—Purdue, 36-16-2

THE OUTLOOK—Only at Purdue, the quarterback factory, could Mark Herrmann's status as number 1 be in doubt. Herrmann threw for 18 touchdowns and 2,453 yards as a freshman, but three classmates are in contention to unseat him, Coach Jim Young insists. Whoever the QB is, he's going to be good, the Boilermakers are going to score lots of points, and an improved defense would make them an excellent team. Five defensive starters are gone, but the switches of Steve Schlundt from center to middle guard and Wayne Smith from tailback to cornerback may compensate. The return of tackle Ken Loushi, who missed most of last season with an inner-ear problem, is a plus. There have been position switches on the offensive side, too. Tackle John LeFeber has moved to guard, while guard Steve McKenzie has gone to tackle. Young must find a replacement for leading rusher John Skibinski.

1978 Schedule Sept. 16 Mich. State Sept. 23 Ohio Sept. 30 at Notre Dame Oct. 7 Wake Forest Oct. 14 Ohio State Oct. 21 at Illinois Oct. 28 at Iowa Nov. 4 Northwestern Nov. 11 at Wisconsin Nov. 18 at Michigan Nov. 25 Indiana



1977 Results (5-6)

	addies and the second	Contraction of the second second
Mich. State	L	14-19
Ohio	W	44-7
Notre Dame	L	24-31
Wake Forest	W	26-17
Ohio State	L	0-46
Illinois	L	22-29
Iowa	W	34-21
Northwestern	W	28-16
Wisconsin	W	22-0
Michigan	L	7-40
Indiana	L	10-21



MICHIGAN

Nov. 4-at Iowa City-1:05 CST



Head Coach-Bo Schembechler, 15 years, won 126, lost 30, tied 6

Ath. Director—Don Canham Sports Info.—Will Perry Office Phone—313/763-1381 Home Phone—313/971-6438 Enrollment—34,349 Michigan Stadium—101,701

Nickname—Wolverines Colors—Maize and Blue Returning Lettermen—34 Returning Starters—11 Conference—Big Ten Series Record—Michigan, 24-4-3

THE OUTLOOK—Four backfield regulars return from last year's team which averaged over 29 points a game and hit the 40 mark four times. Rick Leach will run the triple option for the fourth straight year. Ralph Clayton, whose 211 pounds do 40 yards in 4.4 seconds, and Harlan Huckleby, who's nearly as fast, are the halfbacks. Russell Davis, last season's team MVP, is the fullback. Two all-Americas and a third all-Big Ten selection are gone from the offensive line, but standout tackle Bill Dufek returns after missing last season with an injury, and Coach Bo Schembechler has three fine tight ends to choose from. Ron Simpkins set a school tackle record as a sophomore, and he could be the Wolverine's fourth all-America linebacker in recent years. Mike Jolly returns to anchor the secondary, and both starting tackles are back. Most of last season's number 2 unit also returns, and Schembechler will undoubtedly have another fine defense.

1978 Schedule

Sept. 16 Illinois Sept. 23 at Notre Dame Sept. 30 Duke Oct. 7 Arizona Oct. 14 Mich. State Oct. 21 at Wisconsin Oct. 28 Minnesota Nov. 4 at Iowa Nov. 11 at Northwestern Nov. 18 Purdue Nov. 25 at Ohio State



1977 Results	(10	-2)
Illinois	W	37-9
Duke	W	21-9
Navy	W	14-7
Texas A&M	W	41-3
Mich. State	W	24-14
Wisconsin	W	56-0
Minnesota	L	0-16
Iowa	W	23-6
Northwestern	W	63-20
Purdue	W	40-7
Ohio State	W	14-6
Washington	L	20-27



INDIANA

Nov. 11-at Bloomington-1:30 EST



Head Coach-Lee Corso, nine years, won 43, lost 49, tied 5

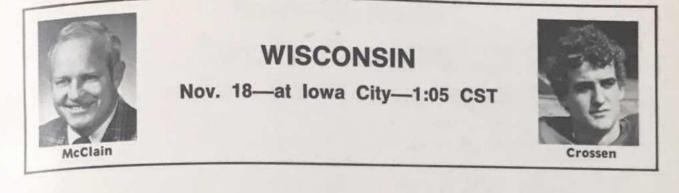
Ath. Director—Paul Dietzel Sports Info.—Tom Miller Office Phone—812/337-2421 Home Phone—812/332-9880 Enrollment—31,884 Memorial Stadium—52,354 Nickname—Hoosiers Colors—Cream and Crimson Returning Lettermen—35 Returning Starters—14 Conference—Big Ten Series Record—Iowa, 24-17-4

THE OUTLOOK—The 1977 Hoosiers set a school rushing record, and this year's team may depend on the ground game even more. Tailback Darrick Burnett, fullback Tony D'Orazio, and quarterback Scott Arnett, who all gained over 400 yards, return. Tailback Mike Harkrader, hurt last year after gaining 1,003 yards in 1976, is also back. Center Mark Heidel, tackle Doug Peacock, and tight end Dave Harangody anchor the offensive line. The wide receiver picture is not bright, with both Keith Calvin and Markus Hardy departed, hence the possibility of increased emphasis on the ground game. A ball-control attack might be wise, too, because the defense, which surrendered at least three touchdowns in eight games last year, remains suspect. Joe Norman is a fine linebacker, but cornerback Dave Abrams and safety Dale Keneipp will need help in the secondary, and Al Leake, Carl Smith, and Greg McIntosh are the lone veterans up front.

1978 Schedule				
Sept.	16	at LSU		
Sept.	23	Washington		
Sept.	30	Nebraska		
Oct.	7	at Wisconsin		
Oct.	14	Northwestern		
Oct.	21	at Mich. State		
Oct.	28	Illinois		
Nov.	4	at Minnesota		
Nov.	11	Iowa		
Nov.	18	Ohio State		
Nov.	25	at Purdue		



1977 Results	(5-	5-1)
Wisconsin	L	14-30
LSU	W	24-21
Miami (O.)	L	20-21
Nebraska	L	13-31
Northwestern	W	28-3
Mich. State	Т	13-13
Illinois	L	7-21
Minnesota	W	34-22
Iowa	W	24-21
Ohio State	L	7-35
Purdue	W	21-10



Head Coach-Dave McClain, seven years, won 46, lost 25, tied 3

Ath. Director-Elroy Hirsch Sports Info .-- Jim Mott Office Phone-608/262-1811 Home Phone-608/233-5009 Enrollment-37,021 Camp Randall Stadium-77,280

Nickname-Badgers Colors-Cardinal and White Returning Lettermen-32 Returning Starters-15 Conference-Big Ten Series Record-Wisconsin, 34-20-1

THE OUTLOOK-Fifteen starters return from Wisconsin's curious 1977 team, including nine from a defense that held five teams to a touchdown or less. New coach Dave McClain, taking the helm after seven seasons at Ball State, will look to defensive end Dave Ahrens (outstanding as a freshman), senior linebacker Dave Crossen, and tackle Tom Schremp for leadership. The secondary remains intact, with safety Scott Erdmann, who intercepted seven passes in 1976, and hard-hitting cornerbacks Greg Gordon and Lawrence Johnson the standouts. McClain will attempt to resurrect 1977's early-season offense, which died in the last six games. Charles Greene, who started three games last year and threw for 408 yards, will be the quarterback. Secondleading rusher Ira Matthews is back at tailback. David Charles, who has caught 63 passes the last two seasons, also returns.

1978 Schedule Sept. 16 Richmond Sept. 23 at Northwestern Sept. 30 Oregon Oct. 7 Indiana Oct. 14 at Illinois Oct. 21 Michigan Oct. 28 at Mich. State Nov. 4 Ohio State Nov. 11 Purdue Nov. 18 at Iowa Nov. 25 Minnesota



1977 Results	(5	-6)
Indiana	W	30-14
N. Illinois	W	14-3
Oregon	W	22-10
Northwestern	W	19-7
Illinois	W	26-0
Michigan	L	0-56
Mich. State	L	7-9
Ohio State	L	0-42
Purdue	L	0-22
Iowa	L	8-24
Minnosota	L	7-13

Minnesota



Head Coach-Darryl Rogers, 13 years, won 79, lost 57, tied 6

Ath. Director—Joseph Kearney Sports Info.—Fred Stabley Office Phone—517/355-2271 Home Phone—517/332-2334 Enrollment—44,211 Spartan Stadium—76,000

Nickname—Spartans Colors—Green and White Returning Lettermen—45 Returning Starters—12 Conference—Big Ten Series Record—MSU, 9-5-1

THE OUTLOOK—Coach Darryl Rogers turned Michigan State's program around in his second season. Winners only four times in 1976, the Spartans lost just one Big Ten game last year. A number of good players have departed, including league MVP Larry Bethea and three starting linebackers. The offense will be built around the senior passing combination of quarterback Ed Smith and flanker Kirk Gibson. Tight end Mark Brammer can also catch the ball, and tailback Leroy McGee can run it. Three interior-line starters are back. Three secondary regulars return on defense. Mel Land is the lone vet in the three-man line. All-Big Ten punter Ray Stachowicz returns. The early-season schedule discourages optimism, but if nothing else it will make the Spartans mean for the Big Ten campaign.

1978 Schedule			
Sept.	16	at Purdue	
Sept.	23	Syracuse	
Sept.	29	at USC	
Oct.	7	Notre Dame	
Oct.	14	at Michigan	
Oct.	21	Indiana	
Oct.	28	Wisconsin	
Nov.	4	at Illinois	
Nov.	11	Minnesota	
Nov.	18	at Northwestern	
Nov.	25	lowa	



1977 Results (7-3-1)									
Purdue	W	19-14							
Washington St.	L	21-23							
Wyoming	W	34-16							
Notre Dame	L	6-16							
Michigan	L	14-24							
Indiana	Т	13-13							
Wisconsin	W	9-7							
Illinois	W	49-20							
Minnesota	W	29-10							
Northwestern	W	44-3							
Iowa	W	22-16							

Freshman Roster

Pos.	Ht.	Wt.	
Name	6-0		Hometown (High School)
Joe Aulisi DB		203	South Orange, N.J. (Seton Hall)
Phil Blatcher RB	5-11	190	New Orleans, La. (St. Augustine)
Bill BradleyOL	6-3	225	Cedar Falls, Ia. (Cedar Falls)
Jeff Brown TB	5-11	170	Fremont, O. (Fremont)
Kenny BurkeTB	6-3	197	Chicago, III. (Morgan Park)
Vince Campbell DB-W	/R 6-3	200	Alachua, Fla. (Santa Fe)
Mel ColeLB	6-2	220	Elgin, III. (Elgin)
Tracy Crocker RB	6-0	180	Cedar Rapids, Ia. (Kennedy)
Jeff Davis FB	6-4	215	
Darin EricksonQB	6-4	200	Riverside, Ia. (Highland)
John HagerOL	6-6	270	Northridge, Cal. (Cleveland)
			Sioux City, Ia. (Heelan)
Frank Harty DE	6-3	230	W. Des Moines, Ia. (Dowling)
Victor Holloway RB	6-0	200	Somerville, N.J. (Somerville)
Jeff JansenRB	5-11	190	Davenport, Ia. (Assumption)
Louis King DB	6-1	180	Jersey City, N.J. (Snyder)
Mike Lamson DB	6-3	210	Evergreen, Colo. (Evergreen)
Dave MayhanOT	6-4	240	Omaha, Neb. (Gross)
Dave OakesOL	6-3	235	Mason City, Ia. (Mason City)
Greg SchlickmanDB	6-2	195	Dubuque, Ia. (Wahlert)
Tom Schroeder DE	6-6	225	Bloomington, III. (Bloomington)
Todd Simonsen LB	6-4	220	Racine, Wis. (Case)
Bobby Stoops SE-D	DB 6-0	175	Youngstown, O. (Cardinal Mooney)
Clay Uhlenhake OL	6-3	263	Moravia, Ia. (Moravia)
Dwayne WilliamsRB	5-11	185	Bayonne, N.J. (Bayonne)
	011	100	Dayonno, N.O. (Dayonno)

Homecoming Record 29-32-5

1912	Wisconsin	L	10-28	1934	Minnesota	L	12-48	1956	Michigan	L	14-17
1913	Iowa State	W	45-7	1935	Minnesota	L	6-13	1957	Wisconsin	W	21-7
1914	Minnesota	L	0-7	1936	Illinois	Т	0-0	1958	N'western	W	26-20
1915	Iowa State	L	0-16	1937	Minnesota	L	10-35	1959	Mich. State	W	37-8
1916	Nebraska	L	17-34	1938	Wisconsin	L	13-31	1960	Purdue	W	21-14
1917	Iowa State	W	6-3	1939	Minnesota	W	13-9	1961	Wisconsin	W	47-15
1918	Minnesota	W	6-0	1940	Purdue	L	6-21	1962	Purdue	L	3-26
1919	Iowa State	W	10-0	1941	Indiana	W	13-7	1963	Indiana	W	37-26
1920	Minnesota	W	28-7	1942	Wisconsin	W	6-0	1964	Purdue	L	14-19
1921	Illinois	W	28-14	1943	Illinois	L	10-19	1965	Purdue	L	13-17
1922	Minnesota	W	28-14	1944	Purdue	L	7-26	1966	N'western	L	15-24
1923	Illinois	L	6-9	1945	Wisconsin	L	7-27	1967	Purdue	L	22-41
1924	Minnesota	W	13-0	1946	Illinois	L	0-7	1968	Indiana	L	34-38
1925	Illinois	W	12-10	1947	Indiana	W	27-14	1969	Mich. State	W	19-18
1926	Minnesota	L	0-41	1948	Purdue	L	13-20	1970	Purdue	L	3-24
1927	Illinois	L	0-14	1949	Indiana	W	35-9	1971	N'western	L	3-28
1928	Minnesota	W	7-6	1950	Purdue	W	33-21	1972	Mich. State	Т	6-6
	Illinois	Т	7-7	1951	Michigan	L	0-21	1973	Minnesota	L	23-31
1930	Penn State	W	19-0	1952	Ohio State	W	8-0	1974		W	35-10
1931	Indiana	Т	0-0	1953	Indiana	W	19-13	1975	Minnesota	L	7-31
	Minnesota	L	6-21	1954		W	25-14	1976	Indiana	L	7-14
	Wisconsin	W		1955	Purdue	т	20-20	1977	Ohio State	L	6-27

Hawkeye Roster

					Ilawke	ye noster
6610346 37013809239982492512744775407542225593221975477260359832182519472477171	Player Steve Allison Mike Barber * Dave Becker * Doug Benschoter Jeff Bobek * Mike Brady Jim Cody * Bob Commings, Jr. Gary Czerniakowski * Charles Danzy Pat Dean * Jeff DeVilder * Bill Dolan * Doug Dunham * Kent Ellis * Kevin Ellis Tom Frantz * Jim Frazier Keith Frisk Pete Gales * Greg Gilbaugh * Lemuel Grayson Jeff Green * Tim Gutshall Bill Harmon HeryIn Harrington * John Hogarty * Jay Hilgenberg * Bobby Hill * Darrell Hobbs John Hogarty * Tim Holmstrom * Dave Holsclaw Wally Hommerding * Joe Hufford Bruce Kittle * Herman Krieher * Jon Lazar * Mark Mahmens Dennis Matin * Mike Mayer Dean McKillip Phil Michel * Jim Molini * Rod Morton Dorcus Patterson George Person * Matt Petrzelka * Doug Piro Paul Postler * Brad Reid	LB DB DB LB SOT DB SOT DB DB DB DB SE DB DB SE DB DB SE DD SE DD SE DD SE DD SE DD SE DD SE DD SE DD SE DD SE DD SE DD SE DD SE DD SE SE DD SE SE DD SE SE DD SE SE DD SE SE DD SE SE DD SE SE DD SE SE DD SE SE SE SE SE SE SE SE SE SE SE SE SE	H: 502320 6-02320 6-02320 6-112229534300136-3160421243120212409020 1-161411 6-1411	Wt. 200 200 190 250 217 248 200 2175 248 200 2175 248 200 205 180 195 245 205 245 205 245 220 240 215 250 240 215 250 240 215 250 240 215 250 240 215 250 240 215 250 240 215 250 240 215 250 240 215 250 240 215 250 240 215 250 240 215 250 240 215 250 240 215 250 240 215 250 240 255 250 250 250 250 250 250 250 250 25	Year Soph. Sen. Sen. Sen. Soph	Hometown (High School) Fairfield, Ia. (Pekin-Packw, Ruthven, Ia. (Ruthven) Atlantic, Ia. (Atlantic) Waverly, Ia. (Shell Rock) Clinton, Ia. (Clinton) Canoga Park, Cal. (Carme Racine, Wis. (Case) Iowa City, Ia. (City) Columbus Junction, Ia. Massillon, O. (Washington W. Islip, N.Y. (W. Islip) Brooklyn, Ia. (B-G-M) Winthrop, Ia. (E. Buchanau Iowa City, Ia. (City) DeWitt, Ia. (DeWitt-Clinton DeWitt, Ia. (DeWitt-Clinton Iowa City, Ia. (City) Waterloo, Ia. (West) Ackley, Ia. (Ackley-Genew Paterson, N.J. (Kennedy) Rockford, III. (Harlem) Detroit, Mich. (Cass Tech Newhall, Cal. (Hart) Massillon, O. (Washington Kansas City, Mo. (Central Sioux City, Ia. (City) Mt. Clemens, Mich. (Mt. C Cedar Rapids, Ia. (Washington Kansas City, Mo. (Central Sioux City, Ia. (City) Mt. Clemens, Mich. (Mt. C Cedar Rapids, Ia. (Washington Kansas, Ia. (Clinton) Clinton, Ia. (Clinton) Mt. Prospect, III. (Hersey) Mt. Vernon, Ia. (Mt. Vernon, Ia. (Mt. Vernon, Cedar Falls, Ia. (Cedar Fa Chicago, III. (St. Rita) Tama, Ia. (South Tama) Clinton, Ia. (Ne Goose La Cedar Rapids, Ia. (Regis) Taylorville, III. (Taylorville Galesburg, III. (Senior) Iowa City, Ia. (Regis) Taylorville, III. (Taylorville Galesburg, III. (Senior) Iowa City, Ia. (Regis) Taylorville, III. (Caylon) Norfolk, Neb. (Norfolk) Neptune, N.J. (Barringer) Cedar Rapids, Ia. (Regis) Taylorville, III. (City) Mt. Newark, N.J. (Barringer) Cedar Rapids, Ia. (Cedy)
34 50 75 54 32 92	Bill Harmon Heryln Harrington *John Harty *Jay Hilgenberg *Bobby Hill *Darrell Hobbs	- FB - OG - DT - C - LB - DE	6-1 6-3 6-6 6-3 6-1 6-6	250 220 260 240 215 250	Soph. Jun. Soph. Soph. Sen. Sen.	Iowa City, Ia. (City) Mt. Clemens, Mich. (Mt. C Cedar Rapids, Ia. (Washir
59 3 82 31 79 57	*Tim Holmstrom *Dave Holsclaw Wally Hommerding *Joe Hufford Bruce Kittle *Herman Krieher	. C . P-K SE DT DE C	6-4 6-2 6-1 6-2 6-4 6-3	227 193 190 238 230 230	Sen. Jun. Soph. Sen. Soph. Sen.	Clinton, Ia. (Clinton) Clinton, Ia. (Clinton) Mt. Prospect, III. (Hersey) Mt. Vernon, Ia. (Mt. Verno Cedar Falls, Ia. (Cedar Fa Chicago, III. (St. Rita)
21 60 35 90 83 25	*Mark Mahmens Dennis Martin Wike Mayer Dean McKillip Phil Michel *Jim Molini *Rod Morton	DT TB C FB DE LB WB	6-0 6-2 6-1 6-2 6-4 6-0	200 250 205 230 225 190	Soph. Sen. Jun. Jun. Sen.	Cedar Rapids, Ia. (Regis) Taylorville, III. (Taylorville Galesburg, III. (Senior) Iowa City, Ia. (Regina) Norfolk, Neb. (Norfolk) Neptune, N.J. (Neptune)
2 51 19 4 72 14	**Mario Pace *Sam Palladino Dorcus Patterson George Person *Matt Petrzelka *Doug Piro	DB OT WB DB OT QB	6-0 6-2 5-10 6-1 6-6 6-1	172 255 170 190 250 185	Jun. Jun. Soph. Soph. Soph. Sen.	Stow, O. (Stow) Lindenhurst, N.Y. (Linden Omaha, Neb. (South) Newark, N.J. (Barringer) Cedar Rapids, Ia. (Regis) Iowa City, Ia. (City)
87 22 40 89 63 47 89 53 20	*Brad Reid *Drad Rein Tom Renn Tom Riley Bill Ross John Rushton Tom Rusk Scott Schilling Dan Schultz Todd Schumacher *Cedric Shaw	SE TB LB TE OG LB K TC OG		1.		Marion, Ia. (Linn-Mar) Lowell, Ind. (Lowell) Iowa City, Ia. (City) LeMars, Ia. (LeMars) Boulder, Colo. (Boulder) Dubuque, Ia. (Hempstead Wauwatosa, Wis. (Wauwa Detroit, Mich. (St. Ladisla Massillon, O. (Washingto Newark, N.J. (Barringer)
61 16 27 91 41 48 73 45 38 94	*Bryan Skradis Mike Steverson Phil Suess *Jim Swift Tegre Taylor Milton Turner *Demetrius Tyson *Steve Vazquez Howie Vernon	LB DB DB TE DB DB OT DE DB	6-1 5-10 6-5 6-4 6-0 5-10 6-3 6-2 6-2 6-2 6-3	210 180 165 238 180 185 235 225 190 230	Soph. Sen. Jun. Jun. Soph. Soph. Sen. Sen. Soph.	Omaha, Neb. (South) Davenport, Ia. (Central) Des Moines, Ia. (Dowling Des Moines, Ia. (Dowling Detroit, Mich. (Inkster) Cedar Rapids, Ia. (Washi Detroit, Mich. (Pershing) Lodi, N.J. (Lodi) Iowa City, Ia. (City)
76 42 68 67 69 84	Brian Ward Leven Weiss Don Willey * Don Willey Tom Woodland	OT LB OG OG DE	6-3 6-4 6-3 6-2 6-4 6-2 6-7	250 250 215 235 264 245 225	Sen. Soph. Jun. Jun. Sen. Soph. Jun.	Detroit, Mich. (Cass Tech St. Louis, Mo. (Bishop-Du Linden, N.J. (Linden)

Hometown (High School) Fairfield, Ia. (Pekin-Packwood) Ruthven, Ia. (Ruthven) Atlantic, Ia. (Atlantic) Waverly, Ia. (Shell Rock) Clinton, Ia. (Clinton) Canoga Park, Cal. (Carmelite) Racine, Wis. (Case) Iowa City, Ia. (City) Columbus Junction, Ia. Massillon, O. (Washington) W. Islip, N.Y. (W. Islip) Brooklyn, Ia. (B-G-M) Winthrop, Ia. (E. Buchanan) Winthrop, Ia. (E. Buchanan) lowa City, Ia. (City) DeWitt, Ia. (DeWitt-Clinton) DeWitt, Ia. (DeWitt-Clinton) Iowa City, Ia. (City) Waterloo, Ia. (West) Ackley, Ia. (Ackley-Geneva) Paterson, N.J. (Kennedy) Rockford, III. (Harlem) Detroit, Mich. (Cass Tech) Newhall, Cal. (Hart) Massillon, O. (Washington) Massillon, O. (Washington) Kansas City, Mo. (Central) Sioux City, Ia. (Heelan) Iowa City, Ia. (City) Mt. Clemens, Mich. (Mt. Clemens) Cedar Rapids, Ia. (Washington) Staten Island, N.Y. (Tottenville) Clinton, Ia. (Clinton) Clinton, Ia. (Clinton) Mt. Prospect, III. (Hersey) Mt. Vernon, Ia. (Mt. Vernon) Cedar Falls, Ia. (Cedar Falls) Chicago, III. (St. Rita) Tama, Ia. (South Tama) Clinton, Ia. (NE Goose Lake) Cedar Rapids, Ia. (Regis) Taylorville, III. (Taylorville) Galesburg, III. (Senior) Iowa City, Ia. (Regina) Norfolk, Neb. (Norfolk) Neptune, N.J. (Neptune) Youngstown, O. (Rayen) Stow, O. (Stow) Lindenhurst, N.Y. (Lindenhurst) Omaha, Neb. (South) Newark, N.J. (Barringer) Cedar Rapids, Ia. (Regis) Iowa City, Ia. (City) Madison, Wis. (West) Marion, Ia. (Linn-Mar) Lowell, Ind. (Lowell) Iowa City, Ia. (City) LeMars, Ia. (LeMars) Boulder, Colo. (Boulder) Dubuque, Ia. (Hempstead) Wauwatosa, Wis. (Wauwatosa) Detroit, Mich. (St. Ladislaus) Massillon, O. (Washington) Newark, N.J. (Barringer) Omaha, Neb. (South) Davenport, Ia. (Central) Des Moines, Ia. (Dowling) Des Moines, Ia. (Dowling) Detroit, Mich. (Inkster) Cedar Rapids, Ia. (Washington) Detroit, Mich. (Pershing) Lodi, N.J. (Lodi) Iowa City, Ia. (City) Chicago, III. (St. Rita) Lindenhurst, N.Y. (Lindenhurst) Detroit, Mich. (Cass Tech) St. Louis, Mo. (Bishop-Dubourg) Linden, N.J. (Linden) St. Louis, Mo. (Central) Lombard, III. (Glenbard East) Omaha, Neb. (South)

Numerical Roster
2 **Mario Pace 3 *Dave Holsclaw
3 *Dave Holsclaw 4 George Person
4 George Person 5 **Tim Gutshall
6 Jeff Bobek
7 Steve Allison
8 Scott Schilling 9 **Dave Becker
10 *Bob Commings, Jr.
12 Pete Gales
13 *Bill Dolan
14 *Doug Piro 16 Mike Steverson
17 Jeff Green
18 ** Dennis Mosley
19 Dorcus Patterson
20 **Cedric Shaw 21 Dennis Martin
22 **Tom Renn
23 *Kevin Ellis
25 *Rod Morton
27 Phil Suess 29 *Jim Frazier
31 **Joe Hufford
32 *Bobby Hill
34 Bill Harmon
35 Dean McKillip 36 Pat Dean
38 Howie Vernon
39 *Kent Ellis
40 Tom Riley
41 Tegre Taylor
42 **Leven Weiss 43 G. Czerniakowski
44***Jon Lazar
45***Steve Vazquez
46***Charles Danzy
47***Tom Rusk 48 Milton Turner
49 Tors Frantz
50 Herlyn Harrington
51 **Sam Palladino 53 Todd Schumacher
54 *Jay Hilgenberg
55 John Hogarty
56 Mike Barber
57 *Herman Krieher 58 Keith Frisk
59 *Tim Holmstrom
60* * * Mike Mayer
61 *Brvan Skradis
63 John Rushton 64 *Lemuel Grayson
66 Jim Cody
67 **Joe Willis
68 *Don Willey
69 Tom Woodland
70 *Jeff DeVilder 71 Paul Postler
72 *Matt Petrzelka
73 *Demetrius Tyson
74 *Greg Gilbaugh
75 *John Harty 76 Brian Ward
77 *Mark Mahmens
79 Bruce Kittle
80 *Doug Dunham
82 Wally Hommerding 83 **Jim Molini
84 Ben Wozniak
87 *Brad Reid
88 **Mike Brady 89 Bill Ross
89 Bill Ross 90 Phil Michel
91 **Jim Swift
92 *Darrell Hobbs 94 **Steve Wagner
97***Doug Benschoter
99 **Dan Schultz

81 Man Squad-26 Seniors, 23 Juniors, 32 Sophomores

	1977 Team Statistics			
	15// Team Olationer	lowa		Opp.
Einst Dawns	By Rushing	86		121
First Downs	By Passing	63		65
	By Penalty	11		8
		160		194
		540		
Rushing	Times Carried	1961		566 2424
	Yards Gained	399		432
	Yards Lost	1562		1992
	Net Gain	14		13
	Touchdowns	197		
Passing		100		189
	Completed	16		96
	Had Intercepted	1276		9
	Yards Gained	6		1500
	Touchdowns			14
Total Offense	(a) S. S. Markelli, C. M. Markelli, Phys. Rev. E 49, 101 (1994). Rev. Rev. Lett. 11, 115 (1994).	737		755
	Net Yards	2838		3492
Punting		74		57
	Yards	2617		2024
	Average	35.4		35.5
	Had Blocked	1		1
Punt Returns		20		22
	Yards Returned	120		123
	Touchdowns	0		1
Pass Interceptions	Number	9		16
	Yards Returned	122		113
	Touchdowns	1		0
Kickoff Returns	Number	33		23
	Yards Returned	540		423
Fumbles		23		44
	Lost	12		26
Penalties	Number	60		57
	Yards Penalized	642		459
Scoring	Touchdowns	21		28
ocoring	By Rushing			13
	By Passing			14
	By Punt Return			1
	By Interception			0
	Field Goals			10/22
	Kick Conversions			23/25
	Two Point Conversions			2/3
	Safeties			2
	Total Points			229
	Score by Quarters	171		
	lowa	40 50	26	55-171
	Opponents	74 51	49	55-229
		14 01	45	100

	1977	Ind	ivid	lua	I St	tatistics				
- Had	Att.		Yds.		Loss	Net	Avg.	т		LG
Rushing Lazar	100		421		10	411	4.1	3		30
Macley			343		16	327	5.5	1		77
			268		9	259	4.2	4		20
Askoilnane	04		188		4	184	3.4	2		20
Cook	00		188		34	154	2.6	0		19
Fration	50		105		28	77	2.0	1		17
tchooler	23		64		6	58	2.3	0		9
McKillip	9		49		0	49	5.4	0		10
Piro	D		26		0	26	5.2	0		13
Renn	11		31		8	23	2.1	C		8
Thomas	5		16		0	16	3.2	0		6 5
*Mackey	3		8		3	5	1.7	0		5 15
*McLaughlin	77		194		194	0	0.0	3		-1
Green	1		0		1	-1	_	0		26
Commings			60		86	-26	_	0		
Passing	Att.	Co	mp.		Pct.	Yds.	Int.		D	LG 39
*McLaughlin			78		.513	1081	13	4		27
Commings			21		.488	199	3	4		-4
Piro			1		.500	-4	0			
Scoring TD		FG	TP		Punti		Yds.		vg.	LК 56
Holsclaw	12/14 9	/16	39			claw73	2617		5.8	
Lazar 5		—	30		Tear	m 1	0		0.0	0
Morton 4		-	24		Kicko	ff Ret.	No.	Yds.	Avg.	LR
*McLaughlin 3	-	-	18		Ellis		10	195	19.5	35
Brady 2	_	_	12		Coo	k	10	167	16.7	25
Arkeilpane 2	-	—	12		Reid	1	5	78	15.6	21
Mosley 1	—	-	6		Mar	tin	3	40	13.3	15
Cook 1	-	-	6		*Sod	ergren	2	39	19.5	21
Sears 1	_	-	6		Fraz	ier	1	17	17.0	17
Frazier 1	-	-	6		Mor	ton	1	13	13.0	13
Swift 1			6		*She	eler	1	10	10.0	10
Schilling		/1	6		Mck	(illip	1	0	0.0	0
Receiving No.	Yds.	TD	LG		Punt	Pot	No.	Yds.	Avg.	LR
Brady	357	2	30			ker		99	6.2	14
Lazar	225	2	35			dy		9	3.0	5
Frazier12	126	0	35			rs		12	12.0	12
Swift	211	1	32		Jea	15				
Reid 8	151	0	39		Int. R		No.	Yds		LR
Morton 6	82	0	31			rs		11	20 V 100	90
Cook 5	33	1	27			ker			0 0	0
Dunham 3	34	0	12			ks			6 0	6
Mosley 3	16	0	7			h			0 0	0
Arkeilpane 2	19	0	13		Pac	e	1		0 0	0
Renn 2	5	0	6							
Thomas 1	15	0	15							
*Mackey 1	3	0	3				11-111-			
McKillip 1	-1	0	-1		* Cor	mpleted Elig	Dility			

1977 Game Summaries

Sept. 10-at Iowa City

lowa	0	10	7	7—24
Northwestern	0	0	0	0-0
Iowa-Arkeilpane, 1	ru	n (Sch	hillir	ng kick)
Iowa-FG, Schilling				
Iowa—Lazar, 10 pa (Schilling kick)	ISS	from	Co	mmings
Iowa—Brady, 18 pa (Schilling kick)	iss	from	Co	mmings

Attendance—53,725

Sept. 17-at Iowa City

Sept. 24-at Iowa City

Oct. 1-at Los Angeles, Cal.

lowa	0	3 (0 13-16
UCLA		3	7 7-34
UCLA—Owens, 67 kick)	run	(Bo	ermeester
UCLA-FG, Boerme	ester	28	
UCLA—Cannon, 6 (Boermeester kick	pass		Bashore
UCLA-FG, Boerme		35	
Iowa-FG, Holsclaw	42		
UCLA—Pederson, 16 (Boermeester kick	5 pas	s fron	n Bashore

Iowa-Morton, 6 run (pass failed)

Iowa—Brady, 26 pass from McLaughlin (Holsclaw kick)

UCLA—Bukich, 13 run (Boermeester kick)

Attendance-35,636

Oct. 8-at Iowa City

001. 0-01 1	0.000 0000				
lowa		0	6	9	3-18
Minnesota .		-	0	0	6-6
Iowa-FG, H	lolsclaw	33			
Iowa-FG, H	lolsclaw	18			
Iowa-FG, H	lolsclaw	24			
lowa—Cook (kick faile		is fi	rom	McL	aughlin
Minn.—Baile failed)	ey, 39 pa	ss f	rom	Aver	y (pass
Iowa-FG, F	lolsclaw	20			
Attendence	57 400				

Attendance-57,460

Oct. 15-at Iowa City

Iowa 0 0 0 6— 6 Ohio State 3 10 7 7—27 OSU—FG, Janakievski 25 OSU—Gerald, 44 run (Janakievski kick) OSU—FG, Janakievski 28 OSU—Gerald, 2 run (Janakievski kick) OSU—Campbell, 1 run (Janakievski kick) Iowa—Lazar, 2 run (pass failed) Attendance—60,070

Oct. 22-at Lafayette, Ind.

lowa	7	14	0	0-21
Purdue				
PurArnold, 22	pass	fron	n He	errmann
(Sovereen kick)				
Iowa-Morton, 2 i	run (H	olscla	aw ki	ick)
PurArnold, 43	and the second			
(Sovereen kick)				
Iowa-Sears, 90	inte	rcep	tion	return
(Holsclaw kick)				
Iowa-Morton, 1 r	un (H	olscla	aw ki	ck)
PurArnold, 28	CONTRACTOR OF STREET			
(Sovereen kick)	and the second sec			

Pur.—Young, 21 pass from Herrmann (Sovereen kick) Pur.—Arnold, 26 pass from Herrmann (kick failed) Attendance—62,443

Oct. 29-at Ann Arbor, Mich.

Iowa 0 0 0 6— 6 Michigan 7 7 7 2—23 Mich.—Davis, 63 pass from Leach (Willner kick) Mich.—Johnson, 6 pass from Leach (Willner kick) Mich.—White, 32 pass from Leach (Willner kick)

lowa-McLaughlin, 1 run (run failed)

Mich.—Safety, McLaughlin tackled in end zone

Attendance-104,617

Nov. 5-at Iowa City

lowa	0	0	7-21
Indiana 0	14	7	3-24
lowa-Lazar, 2 run (Ho	Iscla	w kic	:k)
Iowa-Lazar, 35 pass	from	McL	aughlin
(Holsclaw kick)			
IndEnis, 28 run (Fre	ud ki	ck)	
IndPowers, 1 pas	s fr	om	Clifford

(Freud kick)

Ind .- D'Orazio, 1 run (Freud kick)

lowa—McLaughlin, 1 run (Holsclaw
kick)

Ind.—FG, Freud 23 Attendance—49,620

Nov. 12-at Madison, Wis.

Nov. 19-at Iowa City

Iowa 0 10 0 6—16 Michigan State ...17 0 3 2—22 MSU—S. Smith, 11 run (Nielsen kick) MSU—Earley, 2 pass from E. Smith (Nielsen kick) MSU—FG, Nielsen 45 Iowa—Swift, 25 pass from McLaughlin (Holsclaw kick) Iowa—FG, Holsclaw 47 MSU—FG, Nielsen 19 Iowa—FG, Holsclaw 48

Iowa-FG, Holsclaw 51

MSU—Safety, McLaughlin tackled in end zone

Attendance-43,700

1977 Tackle Chart

Tackles	Solo	Asst.	Total	T/Loss	Tackles	Solo	Asst.	Total	T/Loss
Rusk	105	33	138	2/-13	Stech	13	4	17	2/-7
Moore		26	71	9/-46	Skradis	6	10	16	1/-10
Harty	34	26	60	1/-1	Danzy	12	2	14	1/-1
Weiss	42	17	59	4/-18	Pace	11	3	14	0/0
Becker	45	11	56	1/-1	Brady	5	0	5	0/0
Burks	38	14	52	1/-6	Holtorf	1	4	5	0/0
Hobbs	22	23	45	4/-19	Thomas	4	0	4	0/0
Vazquez	31	12	43	6/-15	Sodergren	3	1	4	0/0
Wolini	29	13	42	10/-69	Ellis	1	3	4	0/0
nutford	28	10	38	2/-8	Kittle	3	0	3	0/0
wagner	26	10	36	3/-31	Lazar	3	0	3	0/0
oears	26	10	36	0/0	Hilgenberg	1	1	2	0/0
Mahmens	23	13	36	2/-13	Mayer	1	0	1	0/0
Jackson	20				Frazier	1	0	1	0/0
Gutshall	24	7	31	1/-5	Schultz	0	1	1	0/0
Shaw	14	7	21	1/-10		0	1	1	0/0
Willia Willia	17	3	20	1/-12	Commings	2	0	2	0/0
Willis	11	9	20	5/-30	TEAM	4			and the second

1977 Game Statistics

	Score	First	Rushes- Yards	Yds. Pass		Punts- Avg.	Fum	Pen.— Yds.
lowa	24	18	52-214	95	9-18 -0	7-37	2-1	7-82
Northwestern		14	45-119	51	4-16 -1	8-36	5-2	5-35
lowa	12	6	49-160	32	7-10 -1	12-36	1-1	6-76
Iowa State	10	8	43-41	55	4-14 -2	9-42	7-3	3-25
Iowa	7	13	49-147	71	8-24 -2	7-34	4-2	2-10
Arizona	41	19	52-242	137	8-14 -0	4-38	3-1	6-45
Iowa	16	17	47-94	167	10-20 -3	6-37	0-0	9-96
UCLA	34	23	71-341	140	12-19 -0	4-28	2-1	14-110
Iowa	18	23	70-245	156	8-13 -0	4-38	6-3	5-71
Minnesota	6	11	36-61	115	6-16 -0	8-35	4-3	5-51
lowa	6	12	40-69	151	11-24 -3	8-36	3-0	3-36
Ohio State	27	26	68-373	91	9-12 -0	2-38	5-4	1-4
Iowa	21	16	47-142	105	8-20 -4	5-36	1-1	5-35
Purdue	34	22	54-209	257	13-20 -3	4-34	2-1	9-104
Iowa	6	12	36-50	174	16-22 -0	7-37	2-1	5-70
Michigan	23	19	57-208	202	9-12 -0	3-47	2-2	5-35
lowa	21	20	55-197	128	10-17 -2	4-27	1-0	6-52
Indiana	24	19	51-173	148	9-17 -1	3-35	4-3	1-5
lowa	24	12	58-183	64	4-8 -0	8-35	2-2	8-81
Wisconsin	8	16	37-71	222	13-27 -2	5-27	8-5	5-24
Iowa	16	11	37-61	133	9-21 -1	6-32	1-1	4-39
Mich. State	22	17	52-154	82	9-22 -0	7-33	2-1	3-21
Iowa Totals		160	540-1562	1276	100-197-16	74-35	23-12	60-642
Opp. Totals	229	194	566-1992	1500	96-189-9	57-36	44-26	57-459

All-Time Opponents

	First				11				
Opponent	Game	W	L	т	Opponent	First Game	w		
Air Force	1958	0	0	1	Michigan State	1953	5	9	1
Arkansas	1925	1	0	0	Minnesota	1891	22	47	2
Arizona	1966	2	3	0	Missouri	1892	5	7	0
Augustana	1894	2	0	0	Monmouth	1905	4	0	0
Berg AAF	1945	1	0	0	Montana	1954	1	0	0
Boston U.	1948	1	0	0	Morningside	1908	4	0	0
Bradley Tech	1930	5	0	0	Nebraska	1891	11	21	3
Butler	1924	1	0	0	N.C. State	1965	0	1	0
California	1958	3	0	0	North Dakota	1926	1	0	0
Camp Dodge	1918	0	0	1	N.D. State	1946	2	0	0
Camp Grant	1942	1	0	0	Northwestern	1897	24	14	3
Carleton	1936	1	0	0	Notre Dame	1921	8	13	3
Carroll	1926	2	0	0	Ohio State	1922	10	26	2
Centenary	1930	0	1	0	Oklahoma State	1923	1	1	0
Chicago	1894	3	9	2	Oregon	1949	1	0	Ő
Coe	1892	9	0	0	Oregon State	1956	7	5	0
Colgate	1935	1	1	0	P&S	1897	0	1	0
Colo. Teachers	1926	1	0	0	Parsons	1895	1	0	0
Cornell	1891	13	1	0	Penn College	1895	2	0	0
Denver	1927	1	0	0	Penn State	1930	2	5	0
Denver A.C.	1893	0	1	0	Pittsburgh	1931	1	2	Ő
Des Moines	1905	1	0	0	Purdue	1910	16	36	2
D. M. YMCA	1896	1	0	0	Ripon	1928	1	0	0
Detroit	1930	1	0	0	Rush	1898	1	1	0
Doane	1895	0	1	0	St. Louis	1905	2	1	0
Drake	1896	11	3	0	Simpson	1898	4	0	0
Geo. Wash.	1931	1	1	0	South Dakota	1917	8	0	0
Great Lakes	1917	0	4	0	S.E. Oklahoma	1924	1	0	0
Grinnell	1889	11	5	1	Southern Cal	1925	2	6	0
Hawaii	1956	1	0	0	Syracuse	1975	1	1	0
Idaho	1964	1	0	0	Temple	1936	1	0	0
Illinois	1899	14	27	2	Texas A&M	1931	0	1	0
Indiana	1912	24	17	4	TCU	1958	2	1	0
Iowa Preflight	1943	0	2	0	UCLA	1938	1	6	0
Iowa State	1894	17	8	0	Upper Iowa	1898	2	0	0
lowa Teachers	1898	10	1	0	Utah	1978	0	0	0
Iowa Wesleyan	1890	1	0	0	Utah State	1957	1	0	0
Kansas	1891	4	6	0	Wabash	1925	2	0	0
Kansas State	1951	3	0	0	Washington	1937	2	1	0
Knox	1892	6	0	1	Wash. State	1953	3	1	1
Lawrence	1924	1	0	0	Wash. (Mo.)	1902	4	0	0
Luther	1893	1	0	0	Wilton	1896	2	0	0
Marquette	1930	1	1	0	Wisconsin	1894	20	34	1
Miami, Fla.	1950	o	2	0	Wyoming	1953	1	0	0
Michigan	1900	4	24	3	Yale	1922	1	0	0
	and the second s	1	A CONTRACTOR OF						

Series Scores

*at Iowa City

		ui	iowa city			
Northwester (24-14-3)	r n *1904	W 10-6	1915 L	13-51	1968 W	35-28
1897 W 12-			1916 L	0-67	*1969 L	
1000				6-0	1970 T	8-35
			*1918 W			14-14
1404 1 1 1 1 1 1	-10 1907	L 14-20	1919 W	9-6	*1971 L	14-19
1911 W 6-	1000	W 16-0	*1920 W	28-7	1972 L	14-43
1913 W 78-			1921 W	41-7	*1973 L	23-31
1914 W 27-	-0 *1911		*1922 W	28-14	1974 L	17-23
'1915 W 9-	-16		1923 L	7-20	*1975 L	7-31
1916 L 13-	-20 1912		*1924 W	13-0	1976 W	22-12
1917 L 14-	*1010	W 45-7	1925 L	0-33	*1977 W	
*1918 W 23-		W 26-6	*1926 L	0-41	1977 00	18-6
1919 W 14-			1927 L	0-38		
- A Company of the local state of the					Ohio S (10-26	tate
			*1928 W	7-6	1922 W	12-9
THE PERSON NEW YORK			*1929 W	9-7	1923 W	20-0
*1922 W 37-		W 21-0	1931 L	0-34	*1924 T	
1923 W 17-	-14 *1919	W 10-0	*1932 L	6-21		0-0
	-13 1920		1933 L	7-19	1925 W	15-0
	-12 *1933		*1934 L	12-48	1926 L	6-23
*1931 L 0-			*1935 L	6-13	*1927 L	6-13
1932 L 6-	-44 1934		1936 L	0-52	1928 W	14-7
1933 W 7-	*1077	W 12-10	*1937 L	10-35	1929 L	6-7
1934 W 20-			1938 L	0-28	1934 L	7-40
1935 T 0-	Δ	rizona	*1939 W	13-9	1944 L	0-34
		(2-3)	1940 L	6-34	1945 L	0-42
			*1941 L	13-34	1947 T	13-13
			1941 L		1948 W	14-7
*1949 W 28-	1010	I I I I I I I I I I I I I I I I I I I		7-27	1950 L	21-83
1952 W 39-	19/0	L 20-23	1943 L	14-33	1951 L	
1957 W 6-	1977	L 7-41	*1944 L	0-46		21-47
*1958 W 26-	20		*1945 W	20-19	*1952 W	8-0
*1959 L 10-	·14 I	UCLA	1946 L	6-16	1954 L	14-20
1960 W 42-	0	(1-6)	*1947 W	13-7	1955 L	10-20
1965 L 0-	9 1938	L 3-27	*1948 L	21-28	*1956 W	6-0
*1966 L 15-	24 1947	L 7-22	1949 L	7-55	1957 L	13-17
1967 L 24-	39 *1949	L 25-41	1950 W	13-0	*1958 L	28-38
*1968 W 68-			*1951 T	20-20	1959 W	16-7
			1952 L	7-17	*1960 W	35-12
1972 W 23-	10		*1953 W	27-0	1961 L	13-29
1973 L 15-	21		1954 L	20-22	*1962 W	28-14
	1.1.1.1	L 16-34	*1955 W		1963 L	3-7
*1974 W 35-	~			26-0		
1975 W 24-		nnesota	1956 W	7-0	*1964 L	19-21
*1976 W 13-	10 (2	2-47-2)	*1957 W	44-20	1965 L	0-38
*1977 W 24-	0 *1891		1958 W	28-6	*1966 L	10-14
Laura Chata	1901	and the second sec	*1959 W	33-0	1967 L	10-21
lowa State (17-8)	*1902		1960 L	10-27	*1968 L	27-33
	16 1903		*1961 L	9-16	1971 L	21-52
*1895 L 0-	*1904		1962 L	0-10	1972 L	0-21
	e 1905		*1963 W	27-13	1973 L	13-55
	1909	L 0-41	1964 L	13-14	*1974 L	10-35
*1899 W 5-	0 *1911		*1965 L		1975 L	0-49
*1901 W 12-	0 1912		1966 L	3-14		14-34
*1902 W 12-	6 *1914	and the second s		0-17	*1976 L	
	1314	- 0-1	*1967 L	0-10	*1977 L	6-27

Purdue	*1976 L 0-21	*1941 W 13-7	*1942 W 6-0
(16-36-2)	1977 L 21-34	1942 W 14-13	*1943 L 5-7
*1910 W 16-0		*1943 T 7-7	1944 L 7-26
1911 W 10 10	Michigan (4-24-3)	1944 L 0-32	*1945 L 7-27
1915 L 13-10	1900 W 28-5	*1945 L 20-52	1946 W 21-7
*1916 W 24-0	1901 L 0-50	1946 W 13-0	1947 L 14-46
1921 W 13-0	1902 L 0-107	*1947 W 27-14	*1948 W 19-13
*1922 W 50-0	*1923 L 3-9	1948 L 0-7	1949 L 13-35
*1923 W 7-0	and the second sec	*1949 W 35-9	*1950 L 0-14
1929	1924 W 9-2	1950 L 7-20	1951 L 7-34
1930 -	1928 L 7-10	1952 L 13-20	*1952 L 13-42
1931	1929 T 0-0	*1953 W 19-13	1953 L 6-10
906 -	1933 L 6-10	1954 W 27-14	*1954 W 13-7
1900 11 - 10	*1937 L 6-7	*1955 W 20-6	1955 L 14-37
1904 -	1939 L 7-27	1956 W 27-0	*1956 W 13-7
1900 -	1941 L 0-6	1957 W 47-7	*1957 W 21-7
1900 -	1942 L 14-28	*1958 W 34-13	1958 W 20-9
1001 -	1946 L 7-14	*1961 W 27-8	1959 L 16-25
*1938 T 0-0 1939 W 4-0	*1951 L 0-21	1962 W 14-10	*1960 W 28-21 *1961 W 47-15
*1940 L 6-21		*1963 W 37-26	1962 L 14-42
1940 L 6-7	1953 L 13-14	1964 W 21-20	*1963 L 7-10
*1942 W 13-7	1954 L 13-14	1965 L 17-21	1964 L 21-31
1942 L 7-28	1955 L 21-33	*1966 W 20-19	1965 L 13-16
*1944 L 7-26	*1956 L 14-17	1967 L 17-21	*1966 L 0-7
1945 L 0-40	1957 T 21-21	*1968 L 34-38 1969 W 28-17	1967 T 21-21
*1946 W 16-0	1958 W 37-14	1969 W 28-17 *1970 W 42-13	*1968 W 41-0
1947 L 0-21	1961 L 14-23	*1971 L 7-14	1969 L 17-23
*1948 L 13-20	*1962 W 28-14	1972 L 8-16	*1970 W 24-14
1949 W 21-7	1963 T 21-21	1975 W 20-10	*1971 W 20-16
*1950 W 33-21	*1964 L 20-34	*1976 L 7-14	1972 L 14-16
1951 L 30-34	*1969 L 6-51		1973 L 7-35
1952 L 14-41	1970 L 0-55	*1977 L 21-24	*1974 L 15-28
1953 W 26-0			*1975 W 45-28
*1954 W 25-14	1971 L 7-63	Wisconsin (20-34-1)	1976 L 21-38
*1955 T 20-20	*1972 L 0-31	1894 L 0-44	1977 W 24-8
1956 W 21-20	*1973 L 7-31	1906 L 4-18	
1959 L 7-14	1974 L 7-24	*1907 L 5-6	Michigan State
*1960 W 21-14	1977 L 6-23	1911 L 0-12	(5-9-1) *1953 L 7-21
1961 L 0-9		*1912 L 10-28	*1953 L 7-21 *1954 W 14-10
*1962 L 3-26	Indiana (24-17-4)	1917 L 0-20	*1959 W 37-8
1963 L 0-14	1912 W 13-6	1924 W 21-7	1960 W 27-15
*1964 L 14-19	*1913 W 60-0	*1925 L 0-6	*1965 L 0-35
*1965 L 14-17	1920 W 17-7	1926 L 10-20	1966 L 7-56
1966 L 0-35	*1921 W 41-0	1927 W 16-0	*1969 W 19-18
*1967 L 22-41	*1931 T 0-0	*1928 L 0-13	1970 L. 0-37
1968 L 14-44	1932 L 0-12	1929 W 14-0	1971 L 3-34
1969 L 31-35	1934 T 0-0	1932 L 0-34	*1972 T 6-6
"1970 L 3-24	*1935 T 6-6	*1933 W 26-7	*1973 L 6-15
1971 12 15	1936 L 6-13	1937 L 6-13	1974 L 21-60
19721 0.04	*1937 L 0-3	*1938 L 13-31	*1975 L 23-27
1973 L 23-48	1937 L 0-5 1938 L 3-7	1939 W 19-13	1976 W 30-17
1974 L 14-39	*1939 W 32-29	*1940 W 30-12	*1977 L 16-22
1975 L 18-19	1939 W 32-23 1940 L 6-10	1941 L 0-23	10// 2 10 22
	1340 2 0-10		

20 Best Attendance Years

	Hame	Comos			All	Games	
Year	Games	Games Total 290,250	Average 58,050	Year 1958	Games 10*	Total 630,262	Average 63,026
1961	5	230,200	57,550	1955	9	545,025	60,558
1963	4	281,216	56,212	1977	11	651,869	59,261
1962	5		55,880	1963	8	463,096	57,887
1959	5	279,400	54,912	1959	9	518,894	57,655
1958	6	329,673	53,916	1961	9	516,360	57,373
1977	1	377,410	53,465	1960	9	506.590	56,288
1976	5	267,327	53,448	1976	11	614,382	55,853
1975	6	320,690		1957	9	500,856	55,651
1964	5	266,391	53,278	1954	9	491,608	
1960	5	264,100	52,820		9	487,752	54,623
1965	5	263,700	52,740	1947	9		54,195
1956	6	306,478	51,079	1964		483,697	53,744
1957	4	203,709	50,927	1956	10*	534,550	53,455
1955	4	201,072	50,268	1962	9	478,828	53,203
1969	6	301,287	50,218	1974	11	571,185	51,926
1970	5	248,643	49,729	1971	11	569,876	51,807
1950	4	196,921	49,230	1965	10	513,198	51,319
1954	5	245,431	49,086	1950	9	456,473	50,719
1968	6	294,126	49,021	1967	10	506,550	50,655
1974	6	291,600	48,600	1969	10	505,083	50,508
			4				

*Rose Bowl included

Largest Home Crowds

		(58,000 or more)	
Year	Att.	(58,000 or more) Opponent Wisconsin	Score
1901		Wisconsin	W 4/-15
1961			L 9-16
1962			L 3-26
1977		Ohio State	L 6-27
1965		Purdue	L 14-17
1977		Iowa State	
1963		····· Wisconsin	L 7-10
1964		· · · · · · · · · · · · Purdue	L 14-19
1963		· · · · · · · · · Minnesota	W 27-13
1959		····· Michigan State	W 37-8
1900		Northwestern	W 26-20
1960		Purdue	W 21-14
1965		······ Minnesota	1 3-14
1976		······ Ohio State	1 14-34
1975			L 14-04
1964	58 700	Minnesota	L /-01
1958	58 640	····· Ohio State	L 19-21
1963		······ Ohio State ·····	L 28-38
	*****************	Indiana	W 37-26
100000000000000000000000000000000000000		Notro Domo	10/ 31-21
	*****.00,147	Wisconsin	W/ 21-7
		Michigan	1 14-1/
1968		Notre Dame	1 28-51
		Dame	

Most Valuable Hawkeyes

1924-Leland Parkin, QB 1925-Donald Graham, FB 1926-Nick Kutsch, HB 1927-Emerson Nelson, T 1928-Willis Glassgow, HB *1929-Willis Glassgow, HB 1930-Oliver Sansen, FB 1931-Oliver Sansen, FB 1932-Joe Laws, HB *1933-Joe Laws, HB 1934-Dick Crayne, FB 1935-Dick Crayne, FB 1936-Homer Harris, E 1937-Bob Lannon, E 1938-Erwin Prasse, E *1939-Nile Kinnick, HB 1940-Mike Enich, T 1941-William Diehl, C 1942-Tom Farmer, QB 1943-Bob Liddy, G 1944-Bob Snyder, C 1945-Arthur Johnson, FB 1946-William Kay, T 1947-Harold Shoener, E 1948-Al DiMarco, QB 1949-Jack Dittmer, E 1950-Harold Bradley, T *1951—William Reichardt, FB

1952-William Fenton, E 1953-William Fenton, E 1954-Warren Lawson, C 1955-Jerry Reichow, QB *1956-Kenneth Ploen, QB 1957-Robert Commings, G *1958-Randy Duncan, QB 1959-Don Norton, E 1960-Bernie Wyatt, HB 1961-Al Hinton, T 1962-Larry Ferguson, HB 1963-Mike Reilly, G 1964-Karl Noonan, FL 1965-Dave Long, DE 1966-Dick Gibbs, DB 1967-Silas McKinnie, TB 1968-Ed Podolak, TB 1969-Larry Ely, LB 1970-Dave Clement, LB 1971-Craig Clemons, DB 1972-Dan Dickel, DE 1973-Brian Rollins, SE 1974-Rob Fick, QB 1975-Andre Jackson, LB 1976-Butch Caldwell, QB Tom Grine, TE 1977-Dean Moore, LB Rod Sears, DB

*Won Chicago Tribune silver trophy awarded to Big Ten's MVP

Largest Road Crowds

(79,000 or more)

	(19,000)		
	Site	Opponent	Score
1977	Ann Arbor	Michigan	L 6-23
1959	Pasadena	California	W 38-12
1957 97 126	Decadena	Oregon State	W 35-19
1947 00.010	Fasauena	UCLA	L 7-22
1057	Los Angeles		T 21-21
1957	Ann Arbor	Michigan	
1975. 87 826	Columbus	Ohio State	L 0-49
1973 97 447	Oclumbus	Ohio State	L 13-55
1965	Columbus	Obio State	.L 0-38
	Columbus	Ohio State	1 13-29
1961 00 705	Oslamburg	Ohio State	
1963 00 100	O L SALAND	Ohio State	
1957 00.00-	the second se	Ohio State	· · · · · · · · · · · · · · · · · · ·
1055	Columbus	Obio State	L 10-20
1905	Columbus	Ohio State	1 21-83
1950	Columbus	Ohio State	W 16-7
	Columbus	Ohio State	L 21-38
1976	Madison	Wisconsin	

Hawkeye Captains

1889-Martin Sampson, HB 1890-Arthur Smith, QB 1891-Frank Pierce, QB 1892-Allen Sanford, HB 1893-Lloyd Elliott, FB 1894-Prince Sawyer, QB 1895-Kalita Leighton, G 1896-Iver Iverson, C 1897-J. Walker, G 1898-Samuel Hobbs, FB 1899-Moray Eby, T 1900-John Griffith, FB 1901-S. Clyde Williams, QB 1902-H. S. Hollenbeck, G 1903-C. H. Coulthard, E 1904-Nyle Jones, HB 1905-A. E. McGowan, FB 1906-George Allen, HB 1907-R. A. White, E 1908-Charles Kirk, FB 1909-H. R. Gross, T 1910-M. W. Hyland, E 1911-J. R. Murphy, FB-HB 1912-Henry Hanson, G 1913-Ralph McGinnis, FB 1914-A. H. Gunderson, E 1915-Irving Barron, T 1916-Charles Laun, FB 1917-J. E. Davis, HB 1918-Ronald Reed, E 1919-Fred Lohman, FB 1920-William Kelly, QB 1921-Aubrey Devine, HB 1922-Gordon Locke, FB 1923-Glenn Miller, HB 1924-Leland Parkin, QB 1925-Harold Griffen, C 1926-Paul Smith, E 1927-Emerson Nelson, T 1928-Richard Brown, C 1929-Willis Glassgow, HB 1930-Grover Higdon, G 1931-Oliver Sansen, FB 1932-Marcus Magnussen, C 1933-Tom Moore, C

1934-Russell Fisher, HB 1935-Richard Crayne, FB 1936-John Hild, HB; Ted Osmaloski, C 1937-Homer Harris, E 1938-Jack Eicherly, HB 1939-Erwin Prasse, E 1940-Mike Enich, T 1941-William Diehl, C 1943-Robert Liddy, G; William Barbour, E 1952-William Fenton, E 1953-Andrew Houg, T 1954-George Broeder, FB 1955-Calvin Jones, G 1956-Richard Deasy, T; Donald Suchy, C 1957-Jim Gibbons, E 1958-John Nocera, FB 1959-Don Norton, E; Ray Jauch, HB 1960-Jerry Mauren, HB 1961-Bill Van Buren, C; Wilburn Hollis, QB 1962-Larry Ferguson, HB 1963-Paul Krause, HB; Wally Hilgenberg, G 1964-Tony Giacobazzi, E 1965-Karl Noonan, FL 1966-Dick Gibbs, DB; Dan Hilsabeck, LB 1967-Tony Williams, DHB; Silas McKinnie, TB 1968-Ed Podolak, TB; Steve Wilson, DB 1969-Jon Meskimen, OG; Larry Ely, DLB 1970-Ray Manning, TE; Dan McDonald, LB 1971-Geoff Mickelson, OG; Craig Clemons, DB 1972-Craig Darling, OG; Dave Harris, TB; Dave Simms, LB 1973-Dan Dickel, DE; Brian Rollins, SE Roger Jerrick, C 1974-Dan McCarney, OG; Earl Douthitt, DB 1975-Andre Jackson, LB; Brandt Yocom, TE 1976-Tom Grine, TE; Jim Caldwell, DB 1977-Jim Hilgenberg, C; Dean Moore, LB

Rod Morton and Jon Lazar

All-Big Ten First Team

- 1900-Clyde Williams, quarterback Joe Warner, tackle
- 1912-James Trickey, tackle
- 1913-Ralph McGinnis, fullback
- 1916-Fred Becker, tackle
- 1918—Harry Hunzelman, guard Ronald Reed, end
- 1919—Fred Slater, tackle Fred Lohman, fullback Lester Belding, end Aubrey Devine, quarterback
- 1920—Fred Slater, tackle Aubrey Devine, quarterback Lester Belding, end
- 1921—Fred Slater, tackle Aubrey Devine, quarterback Gordon Locke, fullback Lester Belding, end John Heldt, center Chester Mead, guard Max Kadesky, end
- 1922—Gordon Locke, fullback Paul Minick, guard George Thompson, tackle
- 1923-Lowell Otte, end
- 1924—Lowell Otte, end John Hancock, tackle Leland Parkin, quarterback William Fleckenstein, guard
- 1925-Richard Romey, end
- 1926-Emerson Nelson, tackle
- 1927-Emerson Nelson, tackle
- 1928—Peter Westra, tackle Richard Brown, center Fred Roberts, guard Willis Glassgow, halfback
- 1929—Fred Roberts, guard Willis Glassgow, halfback
- 1933—Joe Laws, quarterback Francis Schammel, guard
- 1934—Ozzie Simmons, halfback
- 1935-Ozzie Simmons, halfback
- 1937-Robert Lannon, end
- 1938-Erwin Prasse, end

1939-Erwin Prasse, end Nile Kinnick, halfback Mike Enich, tackle 1940-Mike Enich, tackle 1942-Tom Farmer, guarterback 1946-Earl Banks, guard Dick Hoerner, fullback 1948-William Kay, tackle 1950-William Reichardt, fullback 1951-William Reichardt, fullback 1952-Bill Fenton, end 1953-Calvin Jones, guard Jerry Hilgenberg, center 1954-Calvin Jones, guard 1955-Calvin Jones, guard Eddie Vincent, halfback 1956-Alex Karras, tackle Kenneth Ploen, guarterback Donald Suchy, center Frank Gilliam, end 1957-Alex Karras, tackle Jim Gibbons, end Frank Bloomquist, guard Randy Duncan, guarterback 1958-Randy Duncan, guarterback Willie Fleming, halfback 1959-Don Norton, end Bill Lapham, center Bob Jeter, halfback 1960-Mark Manders, guard Larry Ferguson, halfback Wilburn Hollis, quarterback 1962-Larry Ferguson, halfback 1963-Mike Reilly, guard Wally Hilgenberg, guard 1964-Gary Snook, quarterback Karl Noonan, end 1965-John Niland, guard 1968-Ed Podolak, tailback Jon Meskimen, guard 1969-Jon Meskimen, guard 1971-Craig Clemons, cornerback 1973-Brian Rollins, split end 1974-Earl Douthitt, cornerback 1975-Rod Walters, tackle Joe Devlin, guard

1977-Tom Rusk, linebacker

All-America First Team

- 1916-Fred Becker (tackle) Eckersall
- 1919-Lester Belding (end) Menke
- 1921-Fred (Duke) Slater (tackle) Reed (Athletic World), Eckersall
- Aubrey Devine (quarterback) Camp, Football World (207 Coaches), Eckersall Gordon Locke (quarterback) Reed (Athletic World)
- 1922-Gordon Locke (quarterback) Camp, Eckersall, Reed (Athletic World)
- 1925-Dick Romey (end) Liberty Magazine
- 1926-Emerson Nelson (tackle) New York Sun
- 1928-Peter Westra (tackle) Farrell, NEA
- 1929-Willis Glassgow (halfback) Grantland Rice, NEA, Football Annual, New York Sun, Consolidated Press
- 1933-Francis Schammel (guard) AP, UP, NANA
- 1935-Ozzie Simmons (halfback) Sporting News
- 1939-Nile Kinnick (halfback) Collier's, AP, UP, INS, New York Sun, NEA, All-American Board, Hearst, Central Press, N.Y. Daily News, Sporting News
- 1940-Mike Enich (tackle) New York News, Sporting News
- 1953-Jerry Hilgenberg (center) Look (Football Writers Assn.) Calvin Jones (guard) NBC-TV
- 1954-Calvin Jones (guard) Look, ABC-TV, Sporting News, All-American Board, Jet, UP, NEA, Central Press, CBS-Radio, New York News, Metropolitan Sunday Newspapers, All-Players, Pitts Smith Football News, Gridiron Record, Williamson Rating
- 1955-Calvin Jones (guard) UP, Sporting News, Look, New York News, Williamson Rating, Jet, All-American Board
- 1956—Alex Karras (tackle) AP, Hearst, Look, NBC-TV, Central Press Kenneth Ploen (quarterback) NBC-TV, ABC, Frank Leahy
- 1957-Alex Karras (tackle) AP, UP, INS, Look, Hearst, Sporting News, NEA, NBC-TV and All-Players, Central Press
 - Jim Gibbons (end) UP, Hearst, Sporting News, Today, TV, Look, New York **Daily News**
- 1958-Randy Duncan (quarterback) AP, UPI, NEA, Sporting News, Look, Football Coaches, New York Daily News, Helms Athletic Foundation
 - Curt Merz (end) Look, NBC-TV
- 1959-Don Norton (end) Look, NBC-TV
- 1960-Larry Ferguson (halfback) Look
 - Mark Manders (guard) Look, New York News, Sporting News
- 1961-Bill Van Buren (center) Sporting News
- 1963-Mike Reilly (guard) Look
- 1964-Karl Noonan (flanker) NEA, Football Digest
- 1965-John Niland (off. guard) Sporting News, Time
- Dave Long (def. end) New York News
- 1971-Craig Clemons (cornerback) NEA, Sporting News, Time 1975-Rod Walters (off. tackle) Sporting News, Time, NEA
 - Joe Devlin (off. guard) Sporting News, Time

All-America Second Team

1912-James Trickey (tackle) Camp 1916-Fred Becker (tackle) 1919-Fred (Duke) Slater (tackle) Camp, Eckersall 1920-Les Belding (end) Eckersall 1921-Gordon Locke (halfback) Eckersall Fred (Duke) Slater (tackle) Camp, Football World 1922-Max Kadesky (end) Camp 1924-John Hancock (tackle) Billy Evans 1925-Richard Romey (end) Rice 1926-Emerson Nelson (tackle) Evans, AP 1928-Willis Glassgow (halfback) Central Press, NANA Peter Westra (guard) N.Y. Sun, NANA 1929-Willis Glassgow (halfback) UP 1933-Joe Laws (quarterback) Collier's, NANA Francis Schammel (guard) Hearst 1934-Ozzie Simmons (halfback) INS, NANA 1935-Ozzie Simmons (halfback) NEA, NANA, AP 1939-Erwin Prasse (end) UP 1940-Mike Enich (tackle) UP, Bill Stern 1948-William Kay (tackle) AP 1951—William Reichardt (fullback) Players 1953-Jerry Hilgenberg (center) AP 1954—Calvin Jones (guard) AP 1955-Calvin Jones (guard) NEA, AP 1956-Alex Karras (tackle) UP, NEA Kenneth Ploen (quarterback) AP Frank Gilliam (end) NEA Don Suchy (center) Central Press, INS 1957-Jim Gibbons (end) Central Press 1959-Don Norton (end) Sporting News, NEA 1960-Mark Manders (guard) AP, Football Coaches, ABC-TV Wilburn Hollis (quarterback) ABC-TV 1963-Mike Reilly (linebacker) AP 1964-John Niland (guard) NEA Karl Noonan (end) AP 1965-John Niland (guard) AP

1971-Craig Clemons (cornerback) Central Press, Universal Sports

Hawkeyes in Post-Season Games

East-West Game

at San Francisco 1926-Wesley Fry, FB 1930-Willis Glassgow, HB 1931-Harold Ely, T 1934-Joe Laws, HB Francis Schammel, G 1936-Dick Crayne, HB 1941-Mike Enich, T Ray Murphy, FB 1942-Al Couppee, QB 1943-Bill Burkett, E 1944-William Baughman, C 1948-Harold Shoener, E Bob Smith, HB 1949-Dick Woodard, C 1953-Don Chelf, T Jerry Hilgenberg, C

1954-George Broeder, FB John Hall, T 1955-Jerry Reichow, QB Calvin Jones, G 1957-Jim Gibbons, E Alex Karras, T 1959-Bob Jeter, HB Ray Jauch, HB Don Norton, E 1960-Mark Manders, G 1961-Bill Van Buren, C 1962-Larry Ferguson, HB Earl McQuiston, G 1963-Mike Reilly, G Paul Krause, HB 1965-Karl Noonan, FL John Niland, G 1968-Ed Podolak, TB



1969—Larry Ely, LB 1970—Kerry Reardon, SE 1975—Rod Walters, OT

Hula Bowl

at Honolulu, Ha. 1955-George Broeder, FB 1956-Calvin Jones, G 1957-Frank Gilliam, E 1958-Alex Karras, T Jim Gibbons, E 1959-Randy Duncan, QB 1960-Ray Jauch, HB 1961-Mark Manders, G Charles Lee, T 1962-Bill Van Buren, C 1963-Larry Ferguson, HB Earl McQuiston, G 1964-Mike Reilly, G Wally Hilgenberg, G 1965-Tony Giacobazzi, E 1966-Karl Noonan, FL John Niland, OG 1967-Silas McKinnie, TB 1968-Ed Podolak, TB 1969-Larry Ely, LB 1970-Kerry Reardon, SE

North-South Game

at Miami, Fla. 1948-Bill Kay, T 1953-Bill Fenton, E George Rice, HB 1954-Warren Lawson, C Lou Matykiewicz, E 1955-Jim Freeman, E 1957—Frank Bloomquist, G Bob Commings, G Frank Rigney, T 1959-Don Horn, FB Curt Merz, E Bill Lapham, C 1960—Lloyd Humphreys, C 1961-Bill Whisler, E 1962—Bill Perkins, FB

1963—Cloyd Webb, E Gary Fletcher, C Wally Hilgenberg, G 1964—Tony Giacobazzi, E Phillip Deutsch, T 1969—Jon Meskimen, G 1970—Layne McDowell, DT Tim Sullivan, FB 1972—Craig Darling, OG

Senior Bowl

at Mobile, Ala. 1952-Bill Reichardt, FB 1954—Jerry Hilgenberg, C Don Chelf, T 1956-Jerry Reichow, QB Jim Freeman, E 1958-Jim Gibbons, E Alex Karras, T Frank Rigney, T 1960-Bill Lapham, C Don Norton, E Olen Treadway, QB Curt Merz, E 1964-Paul Krause, E 1970-Layne McDowell, DT 1971-Craig Clemons, DB 1975-Rod Walters, OT Jim Jensen, HB

Blue-Gray Game

at Montgomery, Ala. 1947—Lou King, QB 1949—Bob McKenzie, E Don Winslow, T 1951—Bill Reichardt, FB 1955—Roger Swedberg, T Roger Wiegmann, FB 1959—John Sawin, T 1960—Jerry Mauren, HB 1961—Sherwyn Thorson, G Bernie Wyatt, HB 1963—Lonnie Rogers, HB Gus Kasapis, T



1965—Dave Long, DE Bill Briggs, DT
1968—Al Bream, OE Barry Crees, WB
1969—Mike Cilek, QB Melvin Morris, T
1971—Craig Clemons, DB
1972—Bill Windauer, DT Jerry Nelson, MG
1975—Rick Penney, DB Dave Bryant, NG
1977—Barry Tomasetti, OT Jim Hilgenberg, C

Coaches All-Star Game

at Lubbock, Tex. 1961—Mark Manders, G 1962—Al Hinton, T Sherwyn Thorson, G 1963—Larry Ferguson, HB 1964—Wally Hilgenberg, G Gary Fletcher, C 1976—Mark Fetter, FB

Tribune All-Star Game

at Chicago, III. 1934—Joe Laws, HB 1936—Dick Crayne, FB 1939—Frank Balazs, FB 1940—Nile Kinnick, HB Floyd Dean, HB Dick Evans, E 1941-Ken Pettit, E 1942-Bill Diehl, C Jim Walker, T 1943-Tom Hand, C Jim Youell, QB Bob Penaluna, G 1945-Stan Mohrbacher, T 1947-Bruno Niedziela, T 1949-Bill Kay, T Al DiMarco, QB 1950-Don Winslow, G 1952-Bill Reichardt, FB 1954-Jerry Hilgenberg, C Bill Fenton, E 1956-Jerry Reichow, QB Edward Vincent, HB 1958-Jim Gibbons, E Alex Karras, T 1959-Charles Lewis, T 1960-Bill Lapham, C 1963-Larry Ferguson, HB 1964-Wally Hilgenberg, G Mike Reilly, G Paul Krause, HB 1966-Al Randolph, DB John Niland, OG 1969-Ed Podolak, HB 1972-Craig Clemons, DB 1976-Joe Devlin, OG Jim Jensen, HB Rod Walters, OT

NOTE—Jerry Reichow was named most valuable player in 1956 East-West Game. Paul Krause was named most valuable North lineman in 1964 Senior Bowl Game. Craig Clemons was named best defensive back in 1971 Senior Bowl.

Historical Highlights

- 1889—Played first intercollegiate football game.
- 1899—First undefeated season (8-0-1) was recorded under Coach Alden Knipe. Admitted to the Western Conference (Big Ten) Dec. 1.
- 1900—A share of the conference championship highlighted another unbeaten season.
- 1901—Loss to Minnesota ended string of 23 games without defeat.
- 1921—First unbeaten and untied team (7-0) was coached by Howard Jones and won clear Big Ten title.
- 1922—Another perfect season (7-0) included share of conference crown with Michigan.
- 1923—Loss to Illinois ended string of 20 straight victories.
- 1929—Suspended from Big Ten for one year.
- 1939—Dr. Eddie Anderson coached the Iron Men, Ied by halfback Nile Kinnick, recipient of the Heisman Trophy, the Maxwell Award, and the Walter Camp Trophy.
- 1952—Forest Evashevski named head coach.
- 1955—Guard Cal Jones received the Outland Award.
- 1956—Won the Big Ten and appeared in Rose Bowl for the first time. Finished 9-1 in all games and beat Oregon State at Pasadena.
- 1957—Tackle Alex Karras received the Outland Award.

- 1958—Big Ten champions again and made California a victim in the Rose Bowl. Honors included No. 1 ranking by the Football Writers and Grantland Rice trophy by Look Magazine. Led the nation in total offense. Quarterback Randy Duncan was named the Helms Foundation Player of the Year and received the Walter Camp Trophy.
- 1960—Shared the Big Ten title with Minnesota. Evashevski quit coaching to devote full time to the athletic directorship after the completion of 8-1 season.
- 1961—Shutout by Purdue ended string of 78 games in which one or more touchdowns were scored.
- 1963—Notre Dame game was canceled following the assassination of President Kennedy.
- 1964—Some 28 Iowa and Big Ten records were broken despite 3-6 season.
- 1968—Big Ten scoring and total-offense marks set by Hawkeyes.
- 1969—Black boycott disrupted spring practice.
- 1972—Iowa Stadium was renamed Kinnick Stadium in honor of Iowa's Heisman Trophy winner of 1939. AstroTurf was installed.
- 1973—Bob Commings was named head coach Dec. 15.

lowa in the Top Ten

Since the wire services began running polls 35 years ago, lowa has ranked among the nation's top ten a half-dozen times. Additionally, the Hawkeyes were named national champions by the Football Writers Association in 1958. Here is the way lowa has been ranked by the Associated Press and United Press International:

1939-No.	9	by	both	wire	services.
1953-No.	9	by	both	wire	services.
1056_No	3	hy	both	wire	services

1957—No. 5 by UPI, No. 6 by AP. 1958—No. 2 by both wire services. 1960—No. 2 by UPI, No. 3 by AP.

Television Appearances

Televised games bring out the best in Iowa football teams. Hawkeyes have a record of 19-5-1 on TV, and during one stretch (1955 to 1959) went 10 games without defeat. In national appearances the record is 9-2-1, in regional appearances, 10-3.

doi-	Site*	Score
pate Oct. 24, 1953 Sept. 25, 1954 Oct. 29, 1955 Nov. 5, 1955 Sept. 29, 1956 Nov. 10, 1956 Jan. 1, 1957 Nov. 2, 1957 Nov. 23, 1957 Oct. 18, 1958 Nov. 22, 1958 Jan. 1, 1959 Oct. 10, 1959 Oct. 15, 1960 Nov. 12, 1961 Nov. 11, 1961 Oct. 3, 1964	Site* Iowa City (N) Iowa City (N) Ann Arbor (N) Iowa City (R) Bloomington (R) Minneapolis (N) Rose Bowl (N) Ann Arbor (N) South Bend (R) Madison (R) Iowa City (N) Rose Bowl (N) Iowa City (R) Lafayette (N) Iowa City (R) Iowa City (R) Portland (N)	Score lowa 19, Indiana 13 lowa 14, Michigan State 10 Michigan 33, Iowa 21 lowa 26, Minnesota 0 lowa 27, Indiana 0 lowa 27, Indiana 0 lowa 35, Oregon State 19 lowa 35, Oregon State 19 lowa 21, Michigan 21 lowa 21, Notre Dame 13 lowa 20, Wisconsin 9 lowa 31, Notre Dame 21 lowa 33, California 12 lowa 34, California 12 lowa 35, Chio State 8 Purdue 14, Iowa 7 lowa 28, Wisconsin 21 lowa 35, Ohio State 12 lowa 35, Southern Cal. 34 Minnesota 16, Iowa 9 lowa 28, Washington 18 lowa 27, Oregon State 7
Oct. 7, 1961 Nov. 11, 1961	Los Angeles (N) Iowa City (R)	Iowa 35, Southern Cal. 34 Minnesota 16, Iowa 9 Iowa 28, Washington 18
Sept. 25, 1965 Nov. 6, 1965 Oct. 25, 1969 Nov. 8, 1969 Sept. 25, 1971	Portland (N) Iowa City (R) Iowa City (R) Bloomington (R) Iowa City (R) Iowa City (R)	Iowa 27, Oregon State 7 Michigan State 35, Iowa 0 Iowa 19, Michigan State 18 Iowa 28, Indiana 17 Penn State 44, Iowa 14 Iowa 12, Iowa State 10
Sept. 17, 1977 *N—national, R—regional	Iowa Oity (II)	

Five-Year Coaches

Since Iowa started playing football in 1889, nine men have coached the Hawkeyes five or more seasons. They are listed here by winning percentage.

			W	L .	1	PCI.
Name		Seasons	29	11	4	.725
Alden Knipe	5	(1898-99-1900-01-02)	42	17	1	.712
Howard Jones	8	(1916-17-18-19-20-21-22-23)	52	27	4	.658
Forest Evashevski	9	(1952-53-54-55-56-57-58-59-60)	24	18	0	.571
Jess Hawley	6	(1010-11-12-13-14-15)	33	27	4	.550
Burt Ingwersen	8	(1024-25-26-27-28-29-30-31)	35	33	2	.515
Eddie Anderson	8	(1939-40-41-42-46-47-48-49)	15	21	4	.417
Ossie Solem	5	(1932-33-34-35-36)	16	27	2	.372
Jerry Burns	5	(1961-62-63-64-65)	16	32	2	.333
Ray Nagel	5	(1966-67-68-69-70)				

Best Performances

This list of best performances compiled by the Iowa Sports Information Office starts with the 1939 season, commonly called the "Modern Era" of Big Ten and National Collegiate athletics.

Touchdowns of 75 Yards or More

Touchdo	wns or		is of more		
Player	ds.		of Play	Opponent	Year
1. George (Dusty) Rice	100	K.O.	Return	Purdue	1951
Joe Williams	100		Return	Notre Dame	1961
3 Bill Beichardt	. 99		Return	Oregon Northwestern	1949
4 Dave Schick	. 97		Return	Purdue	1975 1954
5. Eddle Vincent	. 96	Run	Deturn	Northwestern	1968
6. Kerry Reardon	. 95		Return	Oregon	1949
7. Robert Longley	. 94		Return	Montana	1954
Bobby Stearns	. 94		Return	South Dakota	1939
9. Henry Vollenweider Levi Mitchell	92		Return	Wash. State	1969
Royce Mix	. 92	Run		Illinois	1972
12. Larry Ferguson	. 91	Run		Ohio State	1960
13. Rod Sears	. 90		Return	Purdue Michigan	1977
14. Dick Hoerner	. 88	10 200 70 70 10 10	Return	Minnesota	1942 1964
15. Gary Snook to Craig Nourse	. 87	Pass		Northwestern	1966
Ed Podolak		Run		Oregon State	1960
17. Larry Ferguson Dick Gibbs			Return	Indiana	1965
19. Dayton Perry			ole Return	Purdue	1960
20. Paul Krause			Return	Michigan	1962
Tom Smith	. 82	Run		Wash. State	1969
22. Bob Jeter*	. 81	Run		California	1958
23. Randy Duncan to Geno Sessi		Pass	Determ	Utah State Notre Dame	1957 1959
Gerald Mauren		L 1739330	Return	Wisconsin	1962
M. Szykowny to L. Ferguson		Pass		Wisconsin	1971
Frank Sunderman to Dave Triplett . 27. James Hatch		Run		Illinois	1952
L. Lawrence to K. Reardon		Pass		Arizona	1969
Butch Caldwell	. 78	Run		Michigan State	1973
Butch Caldwell to Bill Schultz		Pass		Ohio State	1973
31. Bill Burkett	. 77	K.O.	Return	Nebraska	1940
Tom Farmer to Bus Mertes to	77	Page	& Lateral	Minnonato	1941
Al Couppee Dennis Mosley	77	Run	a Lateral	Minnesota Iowa State	1977
34. Earl Smith	. 76		Return	Ohio State	1954
Don Dobrino to Earl Smith	. 76	Pass		Notre Dame	1954
Fred Riddle to Paul Krause		Pass		Indiana	1963
Jim Jensen	. 76	Run		Indiana	1975
*1959 Rose Bowi	ards Pa	ssing, G	ame		
	Att.				
Player Yds. 1. Mike Cilek	48	Comp. 27	2 TD	Opponent	Year
2. Gary Snook	49	26	2	Illinois	1967 1964
3. Gary Snook	36	18	2	Purdue Minnesota	1964
4. Olen Treadway	41	26	1	Wisconsin	1959
5. Ed Podolak	44	21	1	Oregon State	1967
Pas	s Com	oletions,	Game		
Player Comp.	Att.	Yds.	TD	Opponent	Year
1. Mike Cilek	48	316	2	Illinois	1967
2. Olen Treadway26	41	304	1	Wisconsin	1959
Gary Snook	49 38	310	2	Purdue	1964
4. Frank Sunderman25 5. Randy Duncan22	33	216 249		Ohio State	1971
6. Ed Podolak	44	295	-	Ohio State Oregon State	1958 1967
Ed Podolak21	31	202	2	Purdue	1967
	chdow	n Passes,	Game	1 diddo	
	Comp.	Att.	Yds.	Opponent	Year
1. Fred Riddle	10	16	155	Indiana	1963
2. Nile Kinnick	4	13	108	Indiana	1939
Nile Kinnick	7	14	126	Wisconsin	1939
Tom Farmer	7	19 25	210 203	Nebraska	1942
Burt Britzmann3 Randy Duncan	14	18	174	Pittsburgh	1951
Gary Snook	9	21	164	Northwestern Minnesota	1958 1963
Mike Cilek3	7	10	143	Northwestern	1968
				Contraction of the second s	

	Yards Rusi	hing, Game		
Yds. Player	Att. 17 21	TD 2	Opponent Northwestern	Year
2. Jim Jeter*	9 34	2 1 2	California	1968 1975 1959
4. Frank Faske	20 18 31	1 2 2 0	Oregon State Northwestern TCU	1972 1949
7. Bill Helchald	30 13	2 0 1	Minnesota Minnesota	1968 1951 1970
9. Eddle Ferguson	20 25 25	10	Minnesota Michigan Michigan	1954 1962
10. Bill Reichardt	20	0	Indiana	1951 1967
	Scoring	, Game		
player TD	XP	Pts.	Opponent	Year
Player 1. Larry Lawrence4 2. Nile Kinnick3 3. Bill Green3	50	24 23 18	Minnesota South Dakota	1968 1939
Nelson Tunnell	Ö	18 18	Wisconsin Nebraska Indiana	1940 1944
George Rice	0	18 18	Purdue Wyoming	1947 1951
George Rice	0	18 18	Minnesota Utah State	1953 1953 1957
Joe Williams	0 0	18 18	Southern Cal Idaho	1961 1964
Levi Mitchell	0	18 18 18	Northwestern Purdue Wash, State	1968 1969 1969
Y	ards Receiv	ving, Game		
Player Yds. 1. Jim Gibbons164	No. 9	TD 2	Opponent	Year
2. Al Bream	12 7	2	Minnesota Illinois Wisconsin	1957 1967 1971
4. Emlen Tunnell	6 10	3 1	Indiana Wisconsin	1947 1964
6. Jack Dittmer151	5	2	Boston U.	1948
	ass Recepti			
Player No. 1. Al Bream	Yds. 160	2 2	Opponent Illinois	Year 1967
2. Karl Noonan	146 155 127	1 1 0	Washington Wisconsin Purdue	1964 1964 1964
Al Bream	106	1 2	Purdue Northwestern	1967 1967
Kerry Reardon10	144	ĩ	Oregon State	1969
T	otal Offen	se, Game		
Player Yards Larry Lower Rush	Yards Pass	Total Yards	Opponent	Year 1969
1. Larry Lawrence	260 295	337 330 323	Purdue Oregon State Illinois	1967 1967
3. Mike Cilek	316 34 304	320 295	Northwestern Wisconsin	1968 1959
	Scoring,	Season		
Player 1. Wilburn Hollis1960 11	XP Pts.	Player	Year TD 1951 9	XP Pts. 0 54
3. George Bico 11	2 68 0 66	Willie Fleming	1958 9 1961 9	0 54 0 54
Larry Lawrence1953 10 5. Silas McKinnie1967 9	0 60 0 60 2 56	Ed Podolak		0 54 0 48 0 48
	2 00	Tim Sullivan	1968 0	0 40

Total Offense, Season

Player 1. Larry Lawrence 2. Gary Snook 3. Ed Podolak 4. Larry Lawrence 5. Randy Duncan 6. Ed Podolak 7. Ed Podolak 8. Randy Duncan 9. Frank Sunderman 10. Jerry Reichow 11. Tom McLaughlin 12. Al DiMarco	1966 1968 1958 1967 1967 1957 1971 1955 1977 1948	Yards Pass 1,680 2,062 1,041 1,307 1,347 1,014 261 1,124 1,297 722 1,081 1,105 662	Yards Rush 406 -18 450 161 59 323 937 59 -192 369 0 -48 374	Yards 2,086 2,044 1,491 1,468 1,406 1,337 1,198 1,183 1,105 1,091 1,081 1,057 1,036	TDR 15 15 67 15 8 9 15 9 7 7 6 16
13 Nile Kinnick	1939	662	014		10

Yards Rushing, Season

Player Year 1. Ed Podolak 1968 2. Levi Mitchell 1970 3. Bill Reichardt 1951 4. Tim Sullivan 1968 5. Larry Ferguson 1960 6. Jim Jensen 1974 7. Levi Mitchell 1971 8. Dave Harris 1972 9. Eddle Vincent 1959 11. Silas McKinnie 1967 12. Bill Beichardt 1950	Att. 154 205 178 131 90 163 149 136 95 108 166 138	Gain 1,005 980 773 686 680 685 687 695 634 619 636 620	Loss 68 80 36 4 15 26 64 74 16 10 48 35	Net 937 900 737 682 665 659 623 621 618 609 588 585	Avg. 6.1 4.4 5.2 7.3 4.0 4.2 4.6 6.5 5.5 3.5 4.2	TD 832761345490
12. Bill Reichardt 1950	138	620	35	585 579	4.2 3.9	0
13. Tim Sullivan 1970 14. Larry Ferguson 1962 15. Silas McKinnie 1966 16. Jim Jensen 1973	147 113 124 111	580 570 549 520	23 33 11	547 516 509	4.8 4.2 4.6	215

Yards Passing, Season

	Player	Year	Att.	Comp.	Pct.	Yards	TD	Int.
1.	Gary Snook	1964	311	151	.485	2,062	11	14
2.	Larry Lawrence	1969	239	113	.473	1,680	10	11
3.	Randy Duncan	1958	172	101	.587	1.347	11	9
	Larry Lawrence	1968	156	88	.564	1,307	7	9
5,	Frank Sunderman		235	109	.463	1,297	9	12
6.	Randy Duncan		119	70	.588	1,124	10	12
7.	Tom McLaughlin		152	78	.513	1,081	4	13
8.	Matt Szykowny		120	79	.561	1,078	7	15
9.	Rob Fick		165	79	.479	1,059	6	12
10.			191	77	.403	1,041	3	18
11.	Olen Treadway		147	86	.585	1,014	6	3
	Ed Podolak		162	79	.489	1,014	5	9
13.	Gary Snook	1905	230	95	.413	1,009	4	23

Yards Receiving, Season

2	Player Karl Noonan Kerry Reardon Al Bream	.1969	Yds. 933 738 704	No. 59 43 55	Э,	Karl Noonan	Year 1957 1965 1967	Yds. 587 545 520	No. 36 43 32
			Pass	Recept	ions,	Season			
	Player Karl Noonan		No. 59	Yds. 933 704	4.	Player Karl Noonan	Year	No. 43	Yds. 545

2. Al Bream	55 43	704 738	5. Jim Gibbons 6. Ray Manning	1057	43 36 35	545 587 426
-------------	----------	------------	----------------------------------	------	----------------	-------------------

Touchdown Receptions, Season

Year TD .1942 5
nzie

Tackles, Season

	Year	Solo Tkls.
Player 1. Tom Rusk 2. Dave Simms 3. Andre Jackson 4. Andre Jackson 5. Mike Phillips 5. Dan LaFleur 6. Dave Clement Dave Brooks		105 84 83 77 75 75 75

1.	Andre Jackson	ear	Total Tkls. 171
3.	Dave Simms	1970	140
4.			139
5.			138 127
7.	Red Damber	1975	126
8.	Mike Phillips	1000	124
9.	Ban Larieur	1074	119 115
11.	TOTT HUSK	1070	114
2.52	Dave Brooks Craig Clemons	1969	102
	and the second	1903	102

Yards Rushing, Career

Player Years	Fresh.	Soph.	Jun.	Sen.	Total
1. Levi Mitchell	20	404 450 343 509 323	900 323 585 659 682	623 937 737 473 579	1,927 1,710 1,665 1,661 1,584
6. Silas McKinnie	50	286 374 665 288 232	516 618 35 482 483	588 381 547 470 420	1,390 1,373 1,297 1,240 1,135
11. Butch Caldwell	60	312 441	300 218	389 391	1,061
12. George Broeder	50	311 51	410 356	254 609	1,025
15. Mark Fetter	44	263	304	395	1,006

Scoring, Career

Player	Years	TD	XP	FG	Pts.
1. George Rice		21	0	0	126
2. Nick Quartaro		0	55/57	17/38	106
	59-60-61	16	4	0	100
4. Earl Smith		16	0	0	96
Tim Sullivan		16	0	0	96
6. Ed Podolak	66-67-68	15	2	0	92
7. Bill Reichardt		6	51/63	1	90
Bob Prescott		4	60/73	2	90
Larry Lawrence		15	0	0	90
10. Joe Williams		14	0	0	84
Utilitis Green	68-69-70	14	0	0	84
12. Levi Mitchell		13	2	0	80
IS. Bill Green	39-40-41	13	0	0	78
Jack Dittmor	46-47-48-49	13	0	0	78
15. Bob Anderson	65-66-67	0	32/32	15/23	77

Total Offense, Career

Player Years	Yards Rushing	Yards Passing	Yards
1. Ed Podolak Years 2. Gary Snook	1,710	2,316	4,026
	79	3,738	3,817
	567	2,987	3,554
	104	2,615	2,719
	1,061	1,651	2,719
	850	1,327	2,177
	1,927	0	1,927
	-197	2,038	1,841

Player Years Att. Comp. Pet. Yds. To 1. Baryer <					Passing	, Caree	r			
Player Years No. Yds. Tp 1. Al Bream 65-67-86 114 1,642. 7 2. Karl Noonan 65-67-86 102 1,473 4 4. Eill Schultz 77-74-75-76 57 1,272 9 5. Barry Crees	1. Gary Snook 2. Larry Lawren 3. Randy Dunca 4. Ed Podolak 5. Matt Szykowr 6. Tom McLaug	ce n ny hlin		Yea 	rs 65 69 58 68 62 77 48 in 1948-49	Att. 631 395 328 398 290 296 261 -50)	Comp. 280 201 186 172 155 123 113	.443 .509 .564 .432 .534 .416	3,738 2,987 2,615 2,316 2,038 1,795	20 17 23 8 14 7
Player 12 mark 114 1,442 7 2. Karl Noonan 63-64-65 102 1,442 7 2. Karl Noonan 63-64-65 102 1,361 11 4. Bill Schultz 73-74-75-76 61 1,361 11 4. Bill Schultz 73-74-75-76 66 1,022 10 7. Jin Gibbons 66-67-88 66 1,022 10 7. Jin Gibbons 66-67-88 66 1,022 10 7. Jin Gibbons 65-44-83 34 454 6 7. Jin Gibbons 65 443 15 431 6 7. 1969 Washington State				Yard	Is Recei	iving, Co	1000		Vde	
Year Opponent Att. Gain Loss Net TD 1. 1995 Washington State	1. Al Bream 2. Karl Noonan 3. Kerry Reardo 4. Bill Schultz 5. Barry Crees 6. Cloyd Webb	on				-67-68 -64-65 -69-70 -75-76 -67-68 -62-63	114 102 81 57 66 61		1,642 1,478 1,361 1,272 1,069 1,029	7 4 11 9 2 10
1 Year Opponent Year Year Year Yards Yards Yards Yards Total 1 1969 Washington State				Ya	rds Rus	hing, G	ame			
Year 1. 1957 2. 1967 Opponent Utah State Att. 22 Comp. 24 Pct. 25 Yards 328 TD Int. 2 3. 1964 4. 1964 Minnesota Minesota	1. 1969 2. 1975 3. 1968 4. 1958 5. 1956 6. 1953 7. 1970 8. 1940	Washin Wiscon Northwe *Californ Notre Washin Minnes South Purdue	gton Stat sin estern . Dame gton Stat ota Dakota	ie			498 453 446 445 432 418 377 412	34 14 15 16 23 22 8 44	464 439 431 429 409 396 369 368	65656726
1. 1957 Utah State				Yo	irds Pas	ssing, G	ame			
$ \begin{array}{c c c c c c c c c c c c c c c c c c c $	1. 1957 2. 1967 3. 1964 4. 1964	Utah S Illinois Purdue Minnes	State Sota			10 27 26 18	.455 .551 .520 .500	328 316 310 309	3 4 5 2 9 2	2 1 2 2
$ \begin{array}{c c c c c c c c c c c c c c c c c c c $				To	otal Off	ense. Go	ame			
$\begin{tabular}{ c c c c c c c c c c c c c c c c c c c$	1. 1969 2. 1957 3. 1968 4. 1959 5. 1969 6. 1947	Washin Utah Northw Kansa Illinois North	ngton State State s State Dakota S	te		Yards Rush 464 320 431 365 334 294	Yar Pas 232 328 208 250 266 266	S	Yards 696 648 639 615 600 560	8 10 10 7 6 9
$\begin{tabular}{ c c c c c c c c c c c c c c c c c c c$					Passin	a. Seaso	n			
Total Offense, SeasonYards Rushing, SeasonYearYardsYardsTotalTDYearAtt.GainLossNetTD1. 19682,5281,9764,404462.19755592,6632572,406182. 19692,1552,0884,243333.19604392,4631792,284273. 19582,1251,5303,655344.19574532,3762062,170274. 19572,1701,3033,473385.19694742,4913362,155205. 19592,1511,2483,399326.19594402,2611102,151246. 19741,9821,1933,175217.19534562,2951482,14721	1. 1964 2. 1969 3. 1967 4. 1971	Comp. 154 142 140 126	Att 321 309 298 282		Pct. 480 459 470 447	Year 1. 1964 2. 1969 3. 1968 4. 1967	Yards 2,125 2,088 1,876 1,748	1	Year . 1949 1968 1969	TD 13 13 13
YearYards RushYards PassTotal YardsYear TDAtt.Gain 530Loss 2,861Net 333TD1. 19682,5281,9764,404462. 19755592,6632572,406182. 19692,1552,0884,243333. 19604392,4631792,284273. 19582,1251,5303,655344. 19574532,3762062,170274. 19572,1701,3033,473385. 19694742,4913362,155205. 19592,1511,2483,399326. 19594402,2611102,151246. 19741,9821,1933,175217. 19534562,2951482,14721	Tot		ense. S	eason						
60	Year 1. 1968 2. 1969 3. 1958 4. 1957 5. 1959	Yards Rush 2,528 2,155 2,125 2,125 2,170 2,151	Yards Pass 1,976 2,088 1,530 1,303 1,248	Total Yards 4,404 4,243 3,655 3,473 3,399	46 33 34 38 32	1. 19 2. 19 3. 19 4. 19 5. 19 6. 19	ar Att. 68 530 75 559 60 439 57 453 69 474 59 440	Gain 2,861 2,663 2,463 2,376 2,491 2,261	Loss Ne 333 2, 257 2, 179 2, 206 2, 336 2, 110 2,	TD 528 32 406 18 284 27 170 27 155 20 151 24
						60				

Iowa's All-Time Team

The selection of Nile Kinnick as the greatest player ever to perform for the Hawkeyes highlights the naming of Iowa's all-time football team. Fans selected the team as part of the Big Ten's 75th anniversary celebration in 1970. Calvin Jones received more votes than any other player, but in a separate ballot Kinnick got the greatest player nod over Jones by a sizable margin. Kinnick received the Heisman, Maxwell and Walter Camp trophies in 1939. Jones won the Outland Trophy in 1955.

First Team	Pos.	Second Team
Jim Gibbons, 1957 (717) Frank Gilliam, 1956 (258) Calvin Jones, 1955 (978) Alex Karras, 1957 (921) Duke Slater, 1921 (828) Jerry Hilgenberg, 1953 (558) John Niland, 1964 (414) Nile Kinnick, 1939 (954) Kenny Ploen, 1956 (450) Aubrey Devine, 1921 (393) Gordon Locke, 1922 (390) Players who also received 10	End End Lineman Lineman Lineman Lineman Lineman Back Back Back Back Back O or more votes:	 Erwin Prasse, 1939 (252) Don Norton, 1959 (243) Mike Enich, 1940 (399) Mike Reilly, 1963 (237) Francis Schammel, 1933 (192) Don Suchy, 1956 (114) Mark Manders, 1960 (57) Ozzie Simmons, 1936 (279) Randy Duncan, 1958 (258) Bob Jeter, 1959 (231) Ed Podolak, 1968 (219)
Ends—Lester Belding, 1921 (Backs—Bill Reichardt, 1951 1929 (147); Willie Fle	(207); Larry Ferg	n, 1965 (123); Curt Merz, 1959 (123) uson, 1960 (195); Willis Glassgow,

Team Records

Points

Game-70 vs Utah State, 1957 Season-322 in 1968 Touchdowns Game-10 vs Utah State, 1957; Northwestern, 1968 Season-46 in 1968 Extra Points Game-8 vs Utah State, 1957; Northwestern, 1968 Season-40 in 1968 **Rushing Yards** Game-464 vs Wash. State, 1969 Season-2,528 in 1968 **Times Carried from Scrimmage** Game-82 vs South Dakota, 1940; Minnesota, 1968 Season-574 in 1974

Pass Attempts Game-50 vs Purdue, 1964 Season-321 in 1964 **Pass Completions** Game-27 vs Illinois, 1967 Season-154 in 1964 **Passing Yards** Game-328 vs Utah State, 1957 Season-2,125 in 1964 Touchdown Passes Game-5 vs Indiana, 1963 Season-13 in 1949, 1968 and 1969 Total Offense Game-696 vs Wash. State, 1969 Season-4,404 in 1968 Plays from Scrimmage Game-101 vs Minnesota, 1968 Season-789 in 1969

Individual Records

Points

Game—24 by Larry Lawrence vs Minnesota, 1968 Season—68 by Wilburn Hollis, 1960 Career—126 by George (Dusty) Rice, 1951-52-53

Touchdowns

Game—4 by Larry Lawrence vs Minnesota, 1968 Season—11 by Earl Smith, 1954; Wilburn Hollis, 1960 Career—21 by George (Dusty) Rice, 1951-52-53

Field Goals

Game—4 by Dave Holsclaw vs Minnesota, 1977 Season—9 by Dave Holsclaw, 1977 Career—17 by Nick Quartaro, 1974-75-76

Points After Touchdown (kick)

Game—8 by Marcos Melendez vs Northwestern, 1968 Season—40 by Marcos Melendez, 1968 Career—59 by Bob Prescott, 1956-57-58

PAT Attempts (kick)

Game—9 by Marcos Melendez vs Northwestern, 1968 Season—44 by Marcos Melendez, 1968 Career—74 by Bob Prescott, 1956-57-58

Yards Rushing

Game—286 by Ed Podolak vs Northwestern, 1968 Season—937 by Ed Podolak, 1968 Career—1,927 by Levi Mitchell, 1969-70-71

Times Carried from Scrimmage

Game—34 by Frank Holmes vs Oregon State, 1972 Season—205 by Levi Mitchell, 1970 Career—425 by Levi Mitchell, 1969-70-71

Pass Attempts

Game—49 by Gary Snook (26 comp.; 310 yds.) vs Purdue, 1964 Season—311 by Gary Snook (151 comp.), 1964 Career—631 by Gary Snook (280 comp.), 1963-64-65

Pass Completions

Game—27 by Mike Cilek (48 att., 316 yds.) vs Illinois, 1967 Season—151 by Gary Snook, 1964 Career—280 by Gary Snook, 1963-64-65

Yards Passing

Game—316 by Mike Cilek (27 of 48) vs Illinois, 1967 Season—2,062 by Gary Snook, 1964 Career—3,738 by Gary Snook, 1963-64-65

Touchdown Passes Game—5 by Fred Riddle vs Indiana, 1963

Season—11 by Randy Duncan, 1958 Career—23 by Randy Duncan, 1956-57-58

Pass Receptions

Game—12 by Al Bream (160 yds.) vs Illinois, 1967 Season—59 by Karl Noonan (933 yds.), 1964 Career—114 by Al Bream, 1966-67-68

Yards Receiving

Game—164 by Jim Gibbons (9 catches) vs Wisconsin, 1957 Season—933 by Karl Noonan (59 catches), 1964 Career—1,642 by Al Bream, 1966-67-68

Touchdown Receptions

Game—3 by Irwin Prasse vs Indiana, 1939; Emlen Tunnell vs Indiana, 1947 Season—6 by Jack Dittmer, 1949; George Rice, 1951; Paul Krause, 1963; Kerry Reardon, 1969 Career—13 by Jack Dittmer, 1946-48-49

Total Offense

Game—337 by Larry Lawrence vs Purdue, 1969 Season—2,086 by Larry Lawrence, 1969 Career—4,026 by Ed Podolak, 1966-67-68

Miscellaneous

Punt Returns, Game—9 by Nile Kinnick vs Indiana, 1939 Punt Return Yards, Game—201 by Nile Kinnick vs Indiana, 1939 Kickoff Returns, Game—8 by Craig Clemons vs Michigan, 1971 Kickoff Return Yards, Game—187 by Sid Thomas vs. Michigan State, 1974 Scoring by Placement—13 by Alan Schuette vs Washington State, 1969 Punts, Game—16 by Nile Kinnick vs Notre Dame, 1939 Punting Yards, Game—731 by Nile Kinnick vs Notre Dame, 1939 Punting Average, Game—48.6 by Glenn Drahn vs Wisconsin, 1950 Interceptions, Season—8 by Nile Kinnick, 1939 Interceptions, Career—18 by Nile Kinnick, 1937-38-39 Blocked Punts, Game—2 by Mike Enich vs Purdue, 1939 Blocked Field Goals, Game—2 by Jim Caldwell vs Arizona, 1973 Blocked Kicks, Season—5 by Jim Caldwell, 1973

Longest Plays

Run—96 by Eddie Vincent vs Purdue (TD), 1954
Pass—87, Gary Snook to Craig Nourse vs Minnesota (TD), 1964
Field Goal—51 by Dave Holsclaw vs Michigan State, 1977
Punt Return—94 by Bob Longley vs Oregon (TD), 1949
Kickoff Return—100 by George (Dusty) Rice vs Purdue (TD), 1951, and Joe Williams vs Notre Dame (TD), 1961
Interception Return—94 by Bob Stearnes vs Montana (TD), 1954
Fumble Return—84 by Dayton Perry vs Purdue (TD), 1960
Blocked Punt Return—66 by Jim Walker vs Wisconsin (TD), 1940
Punt—83 by Lonnie Rogers vs Oregon State, 1962

Kinnick Stadium Records

Rushing

Times Carried-34 by Frank Holmes (193 yards), Iowa, vs Oregon State, 9/23/72; Bill Marek (206 yards), Wisconsin, 11/9/74

Yards Gained-286 by Ed Podolak (17 carries), Iowa, vs Northwestern, 11/9/68 Touchdowns-5 by Mike Northington, Purdue, 11/3/73

Passing

Attempts-49 by Gary Snook (26 comp., 310 yds.), Iowa, vs Purdue, 10/24/64 Completions-27 by Mike Cilek (48 att., 316 yds.), Iowa, vs Illinois, 11/25/67 Yards-316 by Mike Cilek (27 of 48), Iowa, vs Illinois, 11/25/67 Touchdowns-5 by Fred Riddle (10 of 16, 155 yds.), Iowa, vs Indiana, 10/12/63 Interceptions-7 by Gary Snook (14 of 37, 165 yds.), Iowa, vs N.C. State, 11/20/65

Total Offense

Plays-52 by Gary Snook (291 yds.), Iowa, vs Purdue, 10/24/64; Ed Podolak (330 vds.), Iowa, vs Oregon State, 9/30/67

Yards-330 by Ed Podolak (52 plays), Iowa, vs Oregon State, 9/30/67

TD's responsible for-5 by Fred Riddle (all passing), Iowa, vs Indiana, 10/12/63; Nile Kinnick (3 rush, 2 pass), Iowa, vs South Dakota, 9/30/39; Mike Northington (all rushing), Purdue, 11/3/73

Pass Receiving


Receptions-12 by Al Bream (160 yds.), Iowa, vs Illinois, 11/25/67 Yards-190 by Rex Smith (11 rec.), Illinois, 11/8/52 Touchdowns-3 by Erwin Prasse, Iowa, vs Indiana, 10/7/39; Emlen Tunnell, Iowa, vs Indiana, 10/11/47

Scoring

Touchdowns-5 by Mike Northington, Purdue, 11/3/73 Extra Points-8 by Marcos Melendez (9 att.), Iowa, vs Northwestern, 11/9/68 Field Goals-4 by Dave Holsclaw, Iowa, vs Minnesota, 10/8/77 Points-30 by Mike Northington, Purdue, 11/3/73

Longest Plays

Rush-96 by Ed Vincent, Iowa, vs Purdue (TD), 11/6/54 Pass-82 Charlie Baggett to Kirk Gibson, Michigan State (TD), 11/22/75 Punt Return-94 by Bob Longley, Iowa, vs Oregon (TD), 10/29/49 Kickoff Return-100 by Joe Williams, Iowa, vs Notre Dame (TD), 11/25/61 Interception Return-95 by Eddie McGovern, Illinois (TD), 11/6/43 Fumble Return-84 by Dayton Perry, Iowa, vs Purdue (TD), 10/22/60 Blocked Punt Return-66 by Jim Walker, Iowa, vs Wisconsin (TD), 10/12/40 Punt-96 by George O'Brien, Wisconsin, 10/18/52 Field Goal-57 by Lee Pistor, Arizona, 9/24/77



Kinnick Stadium, Capacity 60,000

Stadium Team Records

Rushing

Times Carried-82 vs South Dakota, 10/5/40 Yards Gained-595 by Minnesota, 10/27/34 Touchdowns-7 vs Washington State, 10/3/53, and by Purdue, 11/3/73

Passing

Attempts-50 vs Purdue, 10/24/64 Completions-27 vs Illinois, 11/25/67 Yards-328 vs Utah State, 9/28/57 Touchdowns-5 vs Indiana, 10/12/63 Interceptions-7 vs North Carolina State, 11/25/65

Total Offense

Plays-104 by Notre Dame, 10/5/68 Yards-696 vs Washington State, 9/27/69

Scoring

Touchdowns-10 vs Utah State, 9/28/57 Extra Points-8 vs Utah State, 9/28/57; vs Northwestern, 11/9/68 Field Goals-4 vs Minnesota, 10/8/77 Points-70 vs Utah State, 9/28/57

Miscellaneous

First Downs-36 vs Washington State, 9/27/69 Yards Penalized-145 by Notre Dame, 11/22/52


Scores by Years *at Iowa City

1889 (0-1-0)
Grinnell 0-24 1890 (1-1-0) 6-11
Grinnell*L 6-11 Iowa WesleyanW 91-0 1891 (3-2-0)
Cornell* W 64-6 Minnesota*L 4-42
W 22-0
Kansas
Knox*
1 4-24
KansasL 0-22 MissouriL 0-22 NebraskaT 10-10 Grinnell*W 18-12 1893 (3-4-0)
1893 (3-4-0) Coe
Denver A. C L 0-58 Luther* W 32-0
Koncoc L C4"00
Grinnell L 14-36 Missouri* W 34-12 Nebraska L 18-20
NebraskaL 18-20 1894 (4-4-1) Iowa State*L 8-16
Iowa State*L 8-16 Cornell
ChicagoT 18-18 WisconsinL 0-44
Kansas*W 14-12 Grinnell*W 6-0 Microwyl
NebraskaL 0-36 1895 (2-5-0)
Deepo* 1 0-10
Parsons W 28-0 Iowa State*L 0-24 Kansas L 0-54
KansasL 0-54 MissouriL 0-34 NebraskaL 0-6
Penn College W 14-12
1896 (7-1-1) Drake* W 32-0
ChicagoL 0-6 Kansas*W 6-0
Milton
NebraskaT 0-0
1897 (4-4-0)
Wilton*W 22-4 NorthwesternW 12-6
P and S* U-14
KansasL 0-56 Iowa State*L 0-6 DrakeW 16-0
Grinnell*
1898 (3-4-2)
KnoxT 0-0 ChicagoL 0-36
Drake*L 5-18 Upper Iowa*W 23-5
RushL 11-15
GrinnellT 5-5 Simpson*W 12-0 NebraskaW 6-5
NebraskaW 6-5

*at lowa City
1899 (8-0-1) Iowa Teachers* W 22-0 Chicago T 5-5 Penn* W 35-0 Rush* W 17-0 Iowa State* W 5-0 Nebraska W 30-0 Grinnell* W 16-0 Knox W 33-0 Illinois W 58-0 1900 (7-0-1) Upper Iowa* W 57-0 W 57-0
Jawa Teachers* W 22-0
Chicago
Penn*
Bush*
Iowa State* W 5-0
Nebraska W 30-0
Grinnell*
Knox
Illinois
1900 (7-0-1)
Upper Iowa* W 57-0 Iowa Teachers* W 68-0 Simpson* W 47-0 Drake* W 26-0
Iowa Teachers" W 68-0
Simpson* W 26.0
Drake* W 17-0
Simpson*
Grinnell* W 63-2
Northwestern T 5-5
1901 (6-3-0)
Drake
Iowa State* W 12-0
MinnesotaL 0-16
Coe*
Iowa Teachers* W 16-0 Drake W 6-5 Iowa State* W 12-0 Minnesota L 0-16 Coe* W 11-0 Knox* W 23-6 Illinois* L 0-27 Grinnell* W 17-11 Michiesen L 0-50
Illinois*L 0-27
Grinnell*
Grinnell ²
1902 (5-4-0)
Iowa leachers W 20-5
Simpson W 10-0
Iowa Teachers* W 26-5 Drake W 12-0 Simpson W 10-0 Minnesota* 0-34 Iowa State* W 12-6 Michigan L 0-107 Wash., Mo. W 61-0 Missouri 0-6
Iowa State*
MichiganL 0-107
Wash Mo W61-0
Valin, WO, CONTRACT
MissouriL 0-6
MissouriL 0-6 IllinoisL 0-80
IllinoisL 0-80
IllinoisL 0-80
IllinoisL 0-80
Illinois 0-80 1903 (9-2-0) 0 Cornell* W 6-0 Coe* W 16-0 Iowa Teachers* W 29-0
Illinois 0-80 1903 (9-2-0) 0 Cornell* W 6-0 Coe* W 16-0 Iowa Teachers* W 29-0
Illinois 0-80 1903 (9-2-0) 0 Cornell* W 6-0 Coe* W 16-0 Iowa Teachers* W 29-0
Illinois 0-80 1903 (9-2-0) 0 Cornell* W 6-0 Coe* W 16-0 Iowa Teachers* W 29-0
Illinois 0-80 1903 (9-2-0) 0 Cornell* W 6-0 Coe* W 16-0 Iowa Teachers* W 29-0
Illinois L 0-80 1903 (9-2-0) Cornell* W 6-0 Coe* W 16-0 Iowa Teachers* W 29-0 Drake W 22-6 Minnesota 0-75 Grinnell W 17-0 Nebraska L 6-17 Simpson W 35-2 Missouri W 16-0 W 16-0
Illinois L 0-80 1903 (9-2-0) Cornell* W 6-0 Coe* W 16-0 Iowa Teachers* W 29-0 Drake W 22-6 Minnesota L 0-75 Grinnell W 17-0 Nebraska L 6-17 Simpson W 35-2 Missouri W 16-0 Wissouri W 10-0 0 10-0
Illinois L 0-80 1903 (9-2-0) Cornell* W 6-0 Coe* W 16-0 Iowa Teachers* W 29-0 Drake W 22-6 Minnesota L 0-75 Grinnell W 17-0 Nebraska L 6-17 Simpson W 35-2 Missouri W 16-0 Wissouri W 10-0 0 10-0
Illinois L 0-80 1903 (9-2-0) Cornell* W 6-0 Coe* W 16-0 Iowa Teachers* W 29-0 Drake W 22-6 Minnesota L 0-75 Grinnell W 17-0 Nebraska L 6-17 Simpson W 35-2 Missouri W 16-0 Wissouri W 10-0 0 10-0
Illinois L 0-80 1903 (9-2-0) Cornell* W 6-0 Coe* W 16-0 Iowa Teachers* W 29-0 Drake W 29-0 Drake W 22-6 Minnesota L 0-75 0-75 0-75 Grinnell W 17-0 Nebraska L 6-17 Simpson W 35-2 Missouri W 16-0 Illinois* W 12-0 Wash., Mo. W 12-2 1904 (7-4-0) Coe* W 17-0
Illinois L 0-80 1903 (9-2-0) Cornell* W 6-0 Coe* W 16-0 Iowa Teachers* W 29-0 Drake W 22-6 Minnesota L 0-75 Grinnell W 17-0 Nebraska L 6-17 Simpson W 35-2 Missouri W 16-0 Illinois* W 12-0 W 12-0 Wash., Mo. W 12-2 1904 (7-4-0) Coe* W 17-0 Augustana* W 33-2
Illinois L 0-80 1903 (9-2-0) Cornell* W 6-0 Coe* W 16-0 Iowa Teachers* W 29-0 Drake W 22-6 Minnesota L 0-75 Grinnell W 17-0 Nebraska L 6-17 Simpson W 35-2 Missouri W 16-0 Illinois* W 12-0 Wash., Mo. W 12-2 1904 (7-4-0) Coe* W Cornell* W 88-0
Illinois L 0-80 1903 (9-2-0) Cornell* W 6-0 Coe* W 16-0 Iowa Teachers* W 29-0 Drake W 22-6 Minnesota L 0-75 Grinnell W 17-0 Nebraska L 6-17 Simpson W 35-2 Missouri W 16-0 Illinois* W 12-0 Wash., Mo. W 12-2 1904 (7-4-0) Coe* W Cornell* W 88-0 Drake W 17-0
Illinois L 0-80 1903 (9-2-0) Cornell* W 6-0 Coe* W 16-0 Iowa Teachers* W 29-0 Drake W 22-6 Minnesota L 0-75 Grinnell W 17-0 Nebraska L 6-17 Simpson W 35-2 Missouri W 16-0 Illinois* W 12-0 Wash., Mo. W 12-2 1904 (7-4-0) Coe* W Cornell* W 88-0 Drake W 17-0
Illinois L 0-80 1903 (9-2-0) Cornell* W 6-0 Coe* W 16-0 Iowa Teachers* W 29-0 Drake W 22-6 Minnesota L 0-75 Grinnell W 17-0 Nebraska L 6-17 Simpson W 35-2 Missouri W 16-0 Illinois* W 12-0 Wash., Mo. W 12-2 1904 (7-4-0) Coe* W Cornell* W 88-0 Drake W 17-0 Augustana* W 33-2 Cornell* W 88-0 Drake W 17-0 Chicago L 0-39 Jowa Teachers* W 11-5
Illinois L 0-80 1903 (9-2-0) Cornell* W 6-0 Coe* W 16-0 Iowa Teachers* W 29-0 Drake W 22-6 Minnesota L 0-75 Grinnell W 17-0 Nebraska L 6-17 Simpson W 35-2 Missouri W 16-0 Illinois* W 12-0 Wash., Mo. W 12-2 1904 (7-4-0) Coe* W Cornell* W 88-0 Drake W 17-0 Augustana* W 33-2 Cornell* W 88-0 Drake W 17-0 Chicago L 0-39 Jowa Teachers* W 11-5
Illinois L 0-80 1903 (9-2-0) Cornell* W 6-0 Coe* W 16-0 Iowa Teachers* W 29-0 Drake W 22-6 Minnesota L 0-75 Grinnell W 17-0 Nebraska L 6-17 Simpson W 35-2 Missouri W 16-0 Illinois* W 12-0 Wash., Mo. W 12-2 1904 (7-4-0) Coe* W Cornell* W 88-0 Drake W 17-0 Augustana* W 33-2 Cornell* W 88-0 Drake W 17-0 Chicago L 0-39 Iowa Teachers* W 11-5 Iowa State* W 10-6
Illinois L 0-80 1903 (9-2-0) Cornell* W 6-0 Coe* W 16-0 Iowa Teachers* W 29-0 Drake W 22-6 Minnesota L 0-75 Grinnell W 17-0 Nebraska L 6-17 Simpson W 35-2 Missouri W 16-0 Illinois* W 12-0 Wash., Mo. W 12-0 Wash., Mo. W 12-0 Coe* W 17-0 Augustana* W 33-2 Cornell* W 88-0 Drake W 17-0 Augustana* W 33-2 Cornell* W 88-0 Drake 0-39 Iowa Teachers* W 17-0 Chicago L 0-39 Iowa State* W 10-6 Nebraska L 12-17 Grinnell* W 10-6 Nebraska L 12-17 Illinois L 0-29 9-0 10-29 10-29 Illinois <t< td=""></t<>
Illinois L 0-80 1903 (9-2-0) Cornell* W 6-0 Coe* W 16-0 Iowa Teachers* W 29-0 Drake W 22-6 Minnesota L 0-75 Grinnell W 17-0 Nebraska L 6-17 Simpson W 35-2 Missouri W 16-0 Illinois* W 12-0 Wash., Mo. W 12-0 Wash., Mo. W 12-0 Coe* W 17-0 Augustana* W 33-2 Cornell* W 88-0 Drake W 17-0 Augustana* W 33-2 Cornell* W 88-0 Drake 0-39 Iowa Teachers* W 17-0 Chicago L 0-39 Iowa State* W 10-6 Nebraska L 12-17 Grinnell* W 10-6 Nebraska L 12-17 Illinois L 0-29 9-0 10-29 10-29 Illinois <t< td=""></t<>
Illinois L 0-80 1903 (9-2-0) Cornell* W 6-0 Coe* W 16-0 Iowa Teachers* W 29-0 Drake W 22-6 Minnesota L 0-75 Grinnell W 17-0 Nebraska L 6-17 Simpson W 35-2 Missouri W 16-0 Illinois* W 12-0 Wash., Mo. W 12-2 1904 (7-4-0) Coe* W Coe* W 17-0 Augustana* W 33-2 Cornell* W 88-0 Drake W 17-0 Chicago L 0-39 Iowa Teachers* W 11-5 Iowa State* W 10-6 Nebraska L 12-17 Grinnell* W 69-0 Illinois L 0-29 Minnesota L 0-11 1905 (8-2-0) M </td
Illinois L 0-80 1903 (9-2-0) Cornell* W 6-0 Coe* W 16-0 Iowa Teachers* W 29-0 Drake W 22-6 Minnesota L 0-75 Grinnell W 17-0 Nebraska L 6-17 Simpson W 35-2 Missouri W 16-0 Illinois* W 12-0 Wash., Mo. W 12-2 1904 (7-4-0) Coe* W Coe* W 17-0 Augustana* W 33-2 Cornell* W 88-0 Drake W 17-0 Chicago L 0-39 Iowa Teachers* W 17-0 Chicago L 0-39 Iowa State* W 10-6 Nebraska L 12-17 Grinnell* W 69-0 Illinois L 0-29 Minnesota L 0-11 </td
Illinois L 0-80 1903 (9-2-0) Cornell* W 6-0 Coe* W 16-0 Iowa Teachers* W 29-0 Drake W 22-6 Minnesota L 0-75 Grinnell W 17-0 Nebraska L 6-17 Simpson W 35-2 Missouri W 16-0 Illinois* W 12-0 Wash., Mo. W 12-2 1904 (7-4-0) Coe* W Cornell* W 88-0 Drake W 17-0 Augustana* W 33-2 Cornell* W 88-0 Drake W 17-0 Chicago L 0-39 Iowa Teachers* W 17-5 Iowa State* W 10-6 Nebraska L 12-17 Grinnell* W 69-0 Illinois L 0-29 Minnesota L 0-29
Illinois L 0-80 1903 (9-2-0) Cornell* W 6-0 Coe* W 16-0 Iowa Teachers* W 29-0 Drake W 22-6 Minnesota L 0-75 Grinnell W 17-0 Nebraska L 6-17 Simpson W 35-2 Missouri W 16-0 Illinois* W 12-0 Wash., Mo. W 12-2 1904 (7-4-0) Coe* W Cornell* W 88-0 Drake W 17-0 Augustana* W 33-2 Cornell* W 88-0 Drake W 17-0 Chicago L 0-39 Iowa Teachers* W 11-5 Iowa State* W 10-6 Nebraska L 12-17 Grinnell* W 69-0 Illinois L 0-29 Minnesota L 0-11
Illinois L 0-80 1903 (9-2-0) Cornell* W 6-0 Coe* W 16-0 Iowa Teachers* W 29-0 Drake W 22-6 Minnesota L 0-75 Grinnell W 17-0 Nebraska L 6-17 Simpson W 35-2 Missouri W 16-0 Illinois* W 12-0 Wash., Mo. W 12-2 1904 (7-4-0) Coe* W Cornell* W 88-0 Drake W 17-0 Augustana* W 33-2 Cornell* W 88-0 Drake W 17-0 Chicago L 0-39 Iowa Teachers* W 11-5 Iowa State* W 10-6 Nebraska L 12-17 Grinnell* W 69-0 Illinois L 0-29 Minnesota L 0-11
Illinois L 0-80 1903 (9-2-0) Cornell* W 6-0 Coe* W 16-0 Iowa Teachers* W 29-0 Drake W 29-0 Drake W 29-0 Minnesota L 0-75 Grinnell W 17-0 Nebraska L 6-17 Simpson W 35-2 Missouri W 16-0 Illinois* W 12-0 Wash., Mo. W 12-0 W 12-2 1904 (7-4-0) Coe* W 17-0 Cornell* W 13-2 Cornell* W 88-0 Drake W 17-0 Coicago L 0-39 Iowa Teachers* W 11-5 Iowa State* W 10-6
Illinois L 0-80 1903 (9-2-0) Cornell* W 6-0 Coe* W 16-0 Iowa Teachers* W 29-0 Drake W 29-0 Drake W 29-0 Minnesota L 0-75 Grinnell W 17-0 Nebraska L 6-17 Simpson W 35-2 Missouri W 16-0 Illinois* W 12-0 Wash., Mo. W 12-0 W 12-2 1904 (7-4-0) Coe* W 17-0 Cornell* W 13-2 Cornell* W 88-0 Drake W 17-0 Coicago L 0-39 Iowa Teachers* W 11-5 Iowa State* W 10-6
Illinois L 0-80 1903 (9-2-0) Cornell* W 6-0 Coe* W 16-0 Iowa Teachers* W 29-0 Drake W 29-0 Drake W 29-0 Minnesota L 0-75 Grinnell W 17-0 Nebraska L 6-17 Simpson W 35-2 Missouri W 16-0 Illinois* W 12-0 Wash., Mo. W 12-0 W 12-2 1904 (7-4-0) Coe* W 17-0 Cornell* W 13-2 Cornell* W 88-0 Drake W 17-0 Coicago L 0-39 Iowa Teachers* W 11-5 Iowa State* W 10-6
Illinois L 0-80 1903 (9-2-0) Cornell* W 6-0 Coe* W 16-0 Iowa Teachers* W 29-0 Drake W 22-6 Minnesota L 0-75 Grinnell W 17-0 Nebraska L 6-17 Simpson W 35-2 Missouri W 16-0 Illinois* W 12-0 Wash., Mo. W 12-2 1904 (7-4-0) Coe* W Coe* W 17-0 Augustana* W 33-2 Cornell* W 88-0 Drake W 17-0 Augustana* W 33-2 Cornell* W 88-0 Drake W 17-0 Chicago L 0-39 Iowa Teachers* W 17-0 Chicago L 0-29 Minnesota L 0-11 1005 (8-20) 0
Illinois L 0-80 1903 (9-2-0) Cornell* W 6-0 Coe* W 16-0 Iowa Teachers* W 29-0 Drake W 29-0 Drake Cor5 Grinnell W 17-0 Nebraska L 6-17 Simpson W 35-2 Missouri W 16-0 Illinois* W 12-0 Wash., Mo. W 12-0 Wash., Mo. W 12-0 Coe* W 17-0 Augustana* W 33-2 Cornell* W 88-0 Drake W 17-0 Augustana* W 13-2 Iowa Teachers* W 17-0 Chicago L 0-39 Iowa State* W 10-6

1906 (2-3-0) Missouri*
1907 (3-2-0) Missouri*W 21-6 DrakeW 25-4 Wisconsin*L 5-6 Illinois*W 25-12 Iowa StateL 14-20
1908 (2-5-0) Coe* W 92-0 Missouri L 5-10 Morningside W 16-0 Nebraska* L 8-11 Illinois L 0-22 Drake* L 6-12 Kansas* 5-10
1909 (2-4-1) Minnesota L 0-41 Cornell* W 3-0 Nebraska T 6-6 Missouri* L 12-13 Drake L 14-17 Iowa State* W 16-0 Kansas L 7-20
1910 (5-2-0) Morningside W 12-0 Northwestern L 5-10 Missouri L 0-5 Purdue* W 16-0 Iowa State W 2-0 Drake* W 21-0 Wash., Mo. W 38-0
1911 (3-4-0) Morningside
1912 (4-3-0) Iowa Teachers*
1913 (5-2-0) Iowa Teachers*
1914 (4-3-0) Iowa Teachers*

1915 (3-4-0) W 33-0
1915 (3-4-0) W 33-0 W 17-6 Morningside W 9-6 Northwestern L 13-51 Northwestern L 13-19 Purdue L 0-16 Iowa State L 7-51 Nebraska
1916 (W 31-6 Cornell* W 17-7 Grinnell* W 24-6 Purdue* L 0-67 Minnesota L 13-20 Monthwestern W 19-16
1917 (3-5-0) W 22-13
lowa State L 17-34 Nebraska L 17-34 1917 (3-5-0) Cornell* L 0-47 Nebraska L 0-10 Grinnell* L 0-20 Wisconsin L 14-23 Great Lakes W 35-0 South Dakota* L 14-25 Northwestern L 14-25 Northwestern W 6-3 Iowa State* W 6-3
1918 (6-2-1) 0-10
Iowa State* W October 1918 (6-2-1) Great Lakes* L 0-10 Nebraska W 12-0 Coe* W 27-0 Coe* W 34-0 Cornell* L 0-19 Illinois* L 0-19 Minnesota* W 21-0 Northwestern* W 23-7 Camp Dodge T 0-0 1919 (5-2-0) Nebraska* W 18-0
1919 (5-2-0) Wabraska*
Illinols L 7-9 Minnesota W 9-6 South Dakota* W 26-13 Northwestern W 14-7 Chicago L 6-9 Iowa State* W 10-0
1020 (5-2-0)
Indiana W 14-7 Cornell* W 63-0 Illinois L 3-20 Chicago L 0-10 Northwestern* W 20-0 Minnesota* W 28-7 Iowa State W 14-10 1921 (7-0-0)
Knox*
Indiana* W 52-14 Notre Dame* W 10-7 Illinois* W 14-2 Purdue W 13-6 Minnesota W 41-7 Indiana* W 41-0 Northwestern W 14-0
1922 (7-0-0) Knox* W 61-0
I922 (7-0-0) Knox* W 61-0 Yale W 6-0 Illinois W 8-7 Purdue* W 56-0 Minnesota* W 28-14 Ohio State W 12-9 Northwestern* W 37-3 1923 (5-3-0) Knox*
Knox* W 44-3 Okla. A&M* W 20-0 Purdue* W 7-0 Illinois* L 6-9 Ohio State W 20-0 Michigan* L 3-9 Minnesota L 7-20 Northwestern W 17-14



1924 (6-1-1)

SE Okla.* .						W	43-0
Ohio State*			4			Т	0-0
Lawrence*	×.	÷.		×.		W	13-5
Minnesota*		÷				W	13-0
							0-36
Butler*						W	7-0
Wisconsin		÷		*	×	W	21-7
Michigan*	•	÷	÷		÷	W	9-2

1925 (5-3-0)

1926 (3-5-0)

Colo. Teachers* W 24-0	
North Dakota* W 40-7	
IllinoisL 6-13	
Ohio StateL 6-23	
Carroll*	
Garlon	
Minnesota*L 0-41 WisconsinL 10-20	
Northwestern L 6-13	
Northwestern L 6-13	

1927 (4-4-0)

Monmouth*		5			.W	32-6	
Ohio State*			226	1	1	6-13	
	Č.	1	22	1	W	38-0	
Wabash*	•	• • •		*	·	0.38	
Minnesota	1	•	• •		·	0-38	
Denver*			68		1.2.1	15-0	
Illinois*	a.	5		12	. L	0-14	
Wisconsin	121	٩.		-	W	16-0	
Wisconsin	2	1	1	0	1	0-12	
Northwesterr	1		• •		. L		

1928 (6-2-0)

W 06 0
Monmouth* W 26-0
WOMMOUTH 14 19-0
Chicago
W 61-6
Ripon*
W 7-6
Minnesota* W 7-6
Dakata* W19-0
South Dakota* W 19-0
Obio State VV In-1
Ohio State W 14-7
1 7-10
MichiganL 7-10
WIGHIGAN TO THE

1929 (4-2-2)

W 46-0
Carroli* W 46-0 W 46-0
Monmouth* 67
Ohio State 7-7
Illinois* w 14.0
Wisconsin W 9.7
Minnesota* 0-7
Purdue + 0-0
Michigan

1930 (4-4-0) Bradley Tech* W 38-12 Okla. A&M* L 0-6 Centenary* L 12-19 Purdue* L 0-20 Detroit W 7-3 Marquette 0-7 Penn State* W 19-0 Nebraska* W 12-7
1931 (1-6-1) Pittsburgh*L 0-20
Pittsburgh*L 0-20 Texas A&ML 0-29 Indiana*T 0-0
Indiana*T 0-0 MinnesotaL 0-34 G. Washington*W 7-0
NebraskaL U-/
Northwestern*L 0-19
1932 (1-7-0) Bradley Tech* W 31-7 WisconsinL 0-34
WisconsinL 0-34 Indiana
Minnesota*L 6-21 G WashingtonL 6-21
MisconsinL 0-12 IndianaL 0-12 Minnesota*L 6-21 G. WashingtonL 6-21 Nebraska*L 13-14 Purdue*L 0-18 Northwestern L 6-44
Northwestern
1933 (5-3-0) Northwestern W 7-0 Bradley Tech* W 38-0 Wisconsin* W 26-7 Minnesota L 7-19 Iowa State* W 27-7 Michigan L 6-10 Purdue W 14-6 Nebraska L 6-7
1934 (2-5-1) W 24.0
1934 (2-5-1) South Dakota*W 34-0 NorthwesternW 20-7 NorthwesternL 13-14
Northwesten L 13-14 Nebraska L 6-31 Iowa State L 12-48 Minnesota* L 12-48 Indiana L 6-13 Purdue* L 6-13
MinnesotaT 0-0 Indiana
Purdue*L 6-13 Ohio StateL 7-40
1935 (4-2-2) Tach* W 26-0
Bradley Tech South Dakota
Ullinois W 19-0
Minnesota* L 6-13 L 6-12
1935 (4-2-2) Bradley Tech* W 26-0 South Dakota* W 47-2 Colgate* W 12-6 Illinois T 6-6 Indiana* L 6-13 Minnesota* L 6-12 Purdue T 0-0

1936 (3-4-1)	
South Dakota*W Illinois*T IndianaL MinnesotaL Purdue*W TempleW	33-7 0-0 6-13 0-52
1937 (1-7-0) Washington L Bradley Tech* W Wisconsin L Michigan* L Purdue L Minnesota* L Indiana* L Nebraska L 1938 (1-6-1)	0-14 14-7 6-13 6-7 0-13 10-35 0-3 0-28
UCLAL Wisconsin*L ChicagoW Colgate*L Purdue*T MinnesotaL IndianaL Nebraska*L	3-27 13-31 27-14 0-14 0-0 0-28 3-7 0-14
1939 (6-1-1) South Dakota* W Indiana* W Michigan L Wisconsin W Purdue W Notre Dame* W Minnesota* W Northwestern T	41-0 32-29 7-27 19-13 4-0 7-6 13-9 7-7
1940 (4-4-0) South Dakota* W Wisconsin* W Indiana L Minnesota L Purdue* L Nebraska L Notre Dame W Illinois* W	46-0 30-12 6-10 6-34 6-21 6-14 7-0 18-7
1941 (3-5-0) Drake*	25-8 0-6 0-23 6-7 13-7 21-0 13-34 13-14
1942 (6-4-0) Wash., Mo.*W Nebraska*W Great Lakes*L Camp Grant*W Illinois*L IndianaW Purdue*W Wisconsin*W MinnesotaL	
1943 (1-6-1) Great Lakes L Wisconsin* L Iowa Prefilght*L Indiana* T Purdue L Illinois* L Minnesota L Nebraska W	7-21 5-7 0-25 7-7 7-28 10-19 14-33 33-13

1944 (1-/-0)
Ohio State L 0-34 Illinois L 6-40 Purdue* L 7-26 Indiana 0-32 0-32 Nebraska* W 27-6 0-32 Wisconsin 1.1 7-26 Minnesota* 0-46 0-46 Iowa Preflight* L 6-30
1945 (2-7-0) Berg AAF* W 14-13 Ohio State L 0-42 Purdue L 0-40 Indiana* L 20-52 Notre Dame -L 0-56 Wisconsin* -L 7-27 Illinois
1946 (5-4-0) N. Dakota St.*
1947 (3-5-1) N. Dakota St.* W 59-0 UCLA L 7-22 Illinois*L 12-35 Indiana* W 27-14 Ohio StateT 13-13 Notre DameL 0-21 PurdueL 0-21 WisconsinL 14-46 Minnesota*W 13-7
1948 (4-5-0) Marquette*W 14-12 IndianaL 0-7 Ohio StateW 14-7 Purdue*L 13-20 Notre Dame*L 12-27 Wisconsin*W 19-13 IllinoisL 0-14 Minnesota*L 21-28 Boston UW 34-14
1949 (4-5-0) UCLA*L 25-41 PurdueW 21-7 IIIlinois*L 14-20 Indiana*W 35-9 Northwestern*W 28-21 Oregon U.*W 34-31 MinnesotaL 7-55 WisconsinL 13-35 Notre DameL 7-28
1950 (3-5-1) Southern Cal. W 20-14 Indiana
1951 (2-5-2) Kansas State* W 16-0 Purdue L 30-34 Pittsburgh* W 34-17 Michigan* L 0-21

- 01

Ohio State Minnesota*T 20-20 IllinoisL 13-40 WisconsinL 7-34 Notre DameT 20-20 1952 (0.7.5)
1952 (2-7-0) Pittsburgh L 14-26 Indiana L 13-20 Purdue L 14-41 Wisconsin* L 13-42 Ohio State* W 8-0 Minnesota L 7-17 Illinois* L 13-33 Northwestern W 39-14 Notre Dame* 0-27
1953 (5-3-1) Mich. State*L 7-21 Wash. State*W 54-12
1953 (5-3-1) Mich. State* L 7-21 Wash. State* W 54-12 Michigan L 13-14 Wyoming* W 21-7 Indiana* W 19-13 Wisconsin L 6-10 Purdue W 26-0 Minnesota* W 27-0 Notre Dame T 14-14
Minnesota*W 27-0 Notre DameT 14-14
1954 (5-4-0)
1954 (5-4-0) Mich. State*
MichiganL 13-14
Indiana
Purdue*
MinnesotaL 20-22 Notre Dame*L 18-34
1955 (3-5-1)
Minnesota L 20-22 Notre Dame* L 18-34 1955 (3-5-1) Kansas State* W 28-7 Wisconsin L 14-37 Indiana* W 20-6 Purdue* T 20-20 UCLA L 13-33 Michigan L 21-33 Minnesota* W 26-0 Ohio State L 10-20 Notre Dame L 14-17
1956 (9-1-0)
1956 (9-1-0) Indiana W 27-0 Oregon State* W 14-13 Wisconsin* W 13-7 Hawaii* W 34-0 Purdue W 21-20 Michigan* L 14-17 Minnesota W 7-0 Ohio State* W 6-0 Notre Dame* W 48-8 #Oregon State W 35-19 #Rose Bow/ W 14-13
Michigan*L 14-17
Ohio State*W 6-0
#Oregon State W 48-8 #Oregon State W 35-19 #Rose Bow/
1957 (7-1-1)
Utah State*W 70-14 Wash State* W 20-13
Utah State* W 70-14 Wash. State* W 20-13 Indiana W 47-7 Wisconsin* W 21-7 Northwestern W 6-0 Michiage
Northwestern W 6-0
Minnesota* W 44-20
Ohio StateL 13-17 Notre DameW 21-13
1958 (8-1-1)
Air Force*
Indiana*W 34-13 Wisconsin
TCU* W 17-0 Air Force* T 13-13 Indiana* W 34-13 Wisconsin W 20-9 Northwestern* W 26-20 Michigan W 37-14
Michigan W 37-14

Minnesota W 28-6 Ohio State* L 28-38 Notre Dame* W 31-21 #California W 38-12 #Rose Bowl #Rose Jappe (5-4-0)
#Rose Bowl 1959 (5-4-0) Calitornia W 42-12 Northwestern* L 10-14 Northwestern* L 16-25 Wisconsin L 7-14 Purdue W 53-0 Kansas State* W 33-0 Minnesota* W 16-7 Ohio State W 16-7 Notre Dame* L 19-20 1960 (8-1-0) 1960 (8-1-0)
Oregon State* W 22-12 Northwestern W 42-0 Mich. State W 27-15 Wisconsin* W 28-21 Purdue* W 21-14 Kansas L 10-27 Minnesota L 10-27 Obio State* W 35-12
California*
1962 (4-5-0) Oregon State*
Wash. State*
1964 (3-6-0) Idaho* W 34-24 Washington* W 28-18 Indiana W 21-20 Wisconsin L 21-31 Purdue* L 14-19 Ohio State* L 19-21 Minnesota L 13-14 Michigan* L 20-34 Notre Dame 0-28
1965 (1-9-0) Wash. State* L 0-7 Oregon State W 27-7 Wisconsin L 13-16 Purdue* L 14-17 Minnesota* L 3-14 Northwestern L 0-9 Indiana L 17-21 Mich. State* L 0-35 Ohio State L 0-38 N.C. State* L 20-28

Arizona*W	31-20
Oregon State* I	3-17
Wisconsin*	0-7
Arizona*W Oregon State*L Wisconsin*L PurdueL MinnesotaL Northwestern*L Indiana*W	0-35
Minnesota	0-17
Northwestern* I	15-24
Indiana* W	20-10
Mich State	7-56
Ohio State*	10-14
Mich. StateL Ohio State*L Miami (Fla.)L	0-44
	0-44
1967 (1-8-1)	
TCU*W Oregon State*L Notre DameL	24-9
Oregon State*L	18-38
Notre DameL	6-56
IndianaL WisconsinT	17-21
WisconsinT	21-21
Purdue*L Minnesota*L	22-41
Minnesota*L	0-10
NorthwesternL	24-39
	10-21
Illinois°L	19-21
1968 (5-5-0) Oregon State* W TCU L Notre Dame* L Indiana* L Wisconsin* W Purdue L Minnesota W Northwestern* W Ohio State* L Illinois W 1969 (5-5-0) Oregon State* L	04.00
Oregon State"W	21-20
100L	17-28
Notre Dame*L	28-51
Indiana*L	34-38
Wisconsin*W	41-0
PurdueL	14-44
MinnesotaW	35-28
Northwestern* W	68-34
Ohio State*L	27-33
IllinoisW	37-13
1060 (5.5.0)	
1707 (J-J-U)	14 40
Week State*L	14-42
wash. State w	01-35
Arizona"W	31-19
WisconsinL	17-23
WisconsinL PurdueL	31-35
WisconsinL PurdueL Mich. State*W	17-23 31-35 19-18
WisconsinL PurdueL Mich. State*W Minnesota*L	17-23 31-35 19-18 8-35
Oregon State* W Wash. State* W Arizona* W Wisconsin L Purdue L Mich. State* W Minnesota* L Indiana W	17-23 31-35 19-18 8-35 28-17
WisconsinL PurdueL Mich. State*W Minnesota*L IndianaW Michigan*L	17-23 31-35 19-18 8-35 28-17 6-51
Michigan*L IllinoisW	17-23 31-35 19-18 8-35 28-17 6-51 40-0
Michigan*L IllinoisW	17-23 31-35 19-18 8-35 28-17 6-51 40-0
Michigan*L IllinoisW 1970 (3-6-1)	6-51 40-0
Michigan*W IllinoisW 1970 (3-6-1) Oregon StateL Southern Cal*	6-51 40-0 14-21 0-48
Michigan*W IllinoisW 1970 (3-6-1) Oregon StateL Southern Cal*	6-51 40-0 14-21 0-48
Michigan*W IllinoisW 1970 (3-6-1) Oregon StateL Southern Cal*	6-51 40-0 14-21 0-48
Michigan*W Michigan*W 1970 (3-6-1) Oregon StateL Southern Cal*L ArizonaL Wisconsin*W	6-51 40-0 14-21 0-48 10-17 24-14 3-24
Michigan* W Michigan* W 1970 (3-6-1) Oregon State L Southern Cal* L Arizona L Wisconsin* W Purdue* L Mich. State L Minnesota T Indiana* W	6-51 40-0 14-21 0-48 10-17 24-14 3-24 0-37 14-14 42-13 0-55
Michigan* W Michigan* W Illinois W 1970 (3-6-1) Oregon State L Southern Cal* L Arizona L Wisconsin* W Purdue* L Mich. State L Minnesota T Indiana* W Michigan L Illinois* W	6-51 40-0 14-21 0-48 10-17 24-14 3-24 0-37 14-14 42-13 0-55
Michigan* W Michigan* W Illinois W 1970 (3-6-1) Oregon State L Southern Cal* L Arizona L Wisconsin* W Purdue* L Mich. State L Minnesota T Indiana* W Michigan L Illinois* W	6-51 40-0 14-21 0-48 10-17 24-14 3-24 0-37 14-14 42-13 0-55
Michigan* W Michigan* W 1970 (3-6-1) Oregon State L Southern Cal* L Arizona L Wisconsin* W Purdue* L Minnesota T Indiana* W Michigan L Illinois* W 1971 (1-10-0)	6-51 40-0 14-21 0-48 10-17 24-14 3-24 0-37 14-14 42-13 0-55 22-16 21-52
Michigan* W Michigan* W 1970 (3-6-1) Oregon State L Southern Cal* L Arizona L Wisconsin* W Purdue* L Mich. State L Minnesota T Indiana* W Michigan L Illinois* W 1971 (1-10-0) Ohio State L	6-51 40-0 14-21 0-48 10-17 24-14 3-24 0-37 14-14 42-13 0-55 22-16 21-52
Michigan* W Michigan* W 1970 (3-6-1) Oregon State L Southern Cal* L Arizona L Wisconsin* W Purdue* L Mich. State L Minnesota T Indiana* W Michigan L Illinois* W 1971 (1-10-0) Ohio State L Oregon State L	6-51 40-0 14-21 0-48 10-17 24-14 3-24 0-37 14-14 42-13 0-55 22-16 21-52 19-33
Michigan* W Michigan* W 1970 (3-6-1) Oregon State L Southern Cal* L Arizona L Wisconsin* W Purdue* L Mich. State L Minnesota T Indiana* W Michigan L Illinois* W 1971 (1-10-0) Ohio State L Oregon State L	2-5-17 6-51 40-0 14-21 0-48 10-17 24-14 3-24 0-37 14-14 42-13 0-55 22-16 21-52 19-33 14-44
Michigan* W Michigan* W 1970 (3-6-1) Oregon State L Southern Cal* L Arizona L Wisconsin* W Purdue* L Mich. State L Minnesota T Indiana* W Michigan L Illinois* W 1971 (1-10-0) Ohio State L Oregon State L Penn State* L Purdue L	6-51 40-0 14-21 0-48 10-17 24-14 3-24 0-37 14-14 42-13 0-55 22-16 21-52 19-33 14-44 13-45
Michigan* W Michigan* W 1970 (3-6-1) Oregon State L Southern Cal* L Arizona L Wisconsin* W Purdue* L Mich. State L Minnesota T Indiana* W Michigan L Illinois* W 1971 (1-10-0) Ohio State L Oregon State L Penn State* L Purdue L	6-51 40-0 14-21 0-48 10-17 24-14 3-24 0-37 14-14 42-13 0-55 22-16 21-52 19-33 14-44 13-45 3-28
Michigan*	6-51 40-0 14-21 0-48 10-17 24-14 3-24 0-37 14-14 42-13 0-55 22-16 21-52 19-33 14-44 13-45 3-28 14-19
Michigan* W Michigan* W 1970 (3-6-1) Oregon State L Southern Cal* L Arizona L Wisconsin* W Purdue* L Mich. State L Minnesota T Indiana* W Michigan L Illinois* W 1971 (1-10-0) Ohio State L Oregon State L Purdue L Purdue L Northwestern* L Minnesota* L	6-51 40-0 14-21 0-48 10-17 24-14 3-24 0-37 14-14 42-13 0-55 22-16 21-52 19-33 14-44 13-45 3-28 14-19 3-34
Michigan* W Michigan* W 1970 (3-6-1) Oregon State L Southern Cal* L Arizona L Wisconsin* W Purdue* L Mich. State L Minnesota T Indiana* W Michigan L Illinois* W 1971 (1-10-0) Ohio State L Oregon State L Purdue L Purdue L Northwestern* L Minnesota* L Minnesota* L Minnesota* L Minnesota* L Minnesota* L Mich. State L Mich. State L Wisconsin* W	6-51 40-0 14-21 0-48 10-17 24-14 3-24 0-37 14-14 42-13 0-55 22-16 21-52 19-33 14-44 13-45 3-28 14-19 3-34 20-16
Michigan*	26-51 6-51 40-0 14-21 0-48 10-17 24-14 3-24 0-37 14-14 42-13 0-55 22-16 21-52 19-33 14-44 13-45 3-28 14-19 3-34 20-16 7-63
Michigan* W Michigan* W IIIinois W 1970 (3-6-1) Oregon State L Southern Cal* L Arizona L Wisconsin* W Purdue* L Mich. State L Minnesota T Indiana* W 1971 (1-10-0) Ohio State L Oregon State L Penn State* L Purdue L Northwestern* L Minnesota* L Mich. State L	21-52 14-21 0-48 10-17 24-14 3-24 10-17 24-14 42-13 0-55 22-16 21-52 19-33 14-44 13-45 3-28 14-44 13-45 3-28 14-19 3-34 20-16 7-63 7-14
Michigan* W Michigan* W IIIinois W 1970 (3-6-1) Oregon State L Southern Cal* L Arizona L Wisconsin* W Purdue* L Mich. State L Minnesota T Indiana* W 1971 (1-10-0) Ohio State L Oregon State L Penn State* L Purdue L Northwestern* L Minnesota* L Mich. State L	26-51 6-51 40-0 14-21 0-48 10-17 24-14 3-24 0-37 14-14 42-13 0-55 22-16 21-52 19-33 14-44 13-45 3-28 14-19 3-34 20-16 7-63
Michigan* W Michigan* W 1970 (3-6-1) Oregon State L Southern Cal* L Arizona L Wisconsin* W Purdue* L Mich. State L Minnesota T Indiana* W 1971 (1-10-0) Ohio State L Oregon State L Penn State* L Purdue L Northwestern* L Minnesota* L Mich. State L Northwestern* L Mich. State L Michigan L Indiana* W	$\begin{array}{c} 26-71\\ 6-51\\ 40-0\\ 14-21\\ 0-48\\ 10-17\\ 24-14\\ 3-24\\ 0-37\\ 14-14\\ 42-13\\ 0-55\\ 22-16\\ 21-52\\ 19-33\\ 14-44\\ 13-45\\ 3-28\\ 14-19\\ 3-34\\ 20-16\\ 7-63\\ 7-14\\ 0-31\\ \end{array}$
Michigan* W Michigan* W 1970 (3-6-1) Oregon State L Southern Cal* L Arizona L Wisconsin* W Purdue* L Mich. State L Minnesota T Indiana* W 1971 (1-10-0) Ohio State L Minnesota* L Minnesota* L Purdue L Northwestern* L Mich. State L Mich. State L Mich. State L Mich. State L Michigan L Michigan L Michigan L Michigan L Michigan L Michigan L Indiana* W Michigan L 1972 (3-7-1) Ohio State L	21-52 14-21 0-48 10-17 24-14 3-24 0-37 14-14 42-13 0-55 22-16 21-52 19-33 14-44 13-45 3-28 14-19 3-34 20-16 7-63 7-14 0-31 0-21
Michigan* W Michigan* W 1970 (3-6-1) Oregon State L Southern Cal* L Arizona L Wisconsin* W Purdue* L Mich. State L Minnesota T Indiana* W 1971 (1-10-0) Ohio State L Oregon State L Purdue L Northwestern* L Minnesota* L Minnesota* L Minnesota* L Minnesota* L Minnesota* L Minnesota* L Minnesota* L Minnesota* L Mich. State L Mich. State L Michigan L Michigan L Michigan L Michigan L Illinois L 1972 (3-7-1) Ohio State L Oregon State* W	21-77 6-51 40-0 14-21 0-48 10-17 24-14 3-24 0-37 14-14 42-13 0-55 22-16 21-52 22-16 21-52 19-33 14-44 13-45 3-28 14-19 3-34 20-16 7-63 7-14 0-31 0-21 19-11
Michigan* W Michigan* W 1970 (3-6-1) Oregon State L Southern Cal* L Arizona L Wisconsin* W Purdue* L Mich. State L Minnesota T Indiana* W 1971 (1-10-0) Ohio State L Oregon State L Minnesota* L Mich. State L Michigan L Michigan L Michigan L Michigan L Michigan L Illinois L 1972 (3-7-1) Ohio State L Oregon State* W Penn State L	26-71 6-51 40-0 14-21 0-48 10-17 24-14 3-24 0-37 14-14 42-13 0-37 14-14 42-13 0-55 22-16 21-52 19-33 14-44 13-45 3-28 14-19 3-34 20-16 7-63 7-14 0-31 0-21 19-11 10-14
Michigan* W Michigan* W 1970 (3-6-1) Oregon State L Southern Cal* L Arizona L Wisconsin* W Purdue* L Mich. State L Minnesota T Indiana* W Michigan L Ullinois* W 1971 (1-10-0) Ohio State L Oregon State L Penn State* L Minnesota* L Minnesota* L Minnesota* L Mich. State L Northwestern* L Mich. State L Penn State L Oregon State* W Penn State L Purdue* L	20-17 6-51 40-0 14-21 0-48 10-17 24-14 3-24 0-37 14-14 42-13 0-55 22-16 21-52 19-33 14-44 13-45 3-28 14-19 3-34 20-16 7-63 7-14 0-31 0-21 19-11 10-14 0-24
Michigan* W Michigan* W 1970 (3-6-1) Oregon State L Southern Cal* L Arizona L Wisconsin* W Purdue* L Mich. State L Minnesota T Indiana* W Michigan L Ullinois* W 1971 (1-10-0) Ohio State L Oregon State L Penn State* L Minnesota* L Minnesota* L Minnesota* L Mich. State L Northwestern* L Mich. State L Penn State L Oregon State* W Penn State L Purdue* L	26-51 6-51 40-0 14-21 0-48 10-17 24-14 3-24 0-37 14-14 42-13 0-55 22-16 21-52 19-33 14-44 13-45 3-28 14-19 3-34 20-16 7-63 7-14 0-31 0-21 19-11 10-14 0-24 23-12
Michigan ⁴ W Michigan ⁴ W 1970 (3-6-1) Oregon State L Southern Cal [*] L Arizona L Wisconsin [*] W Purdue [*] L Mich. State L Minnesota T Indiana [*] W 1971 (1-10-0) Ohio State L Oregon State L Penn State [*] L Minnesota [*] L Mich. State L Wisconsin [*] W Michigan L Illinois L 1972 (3-7-1) Ohio State L Oregon State [*] W Penn State L Northwestern W	20-17 6-51 40-0 14-21 0-48 10-17 24-14 3-24 0-37 14-14 42-13 0-55 22-16 21-52 19-33 14-44 13-45 3-28 14-19 3-34 20-16 7-63 7-14 0-31 0-21 19-11 10-14 0-24
Michigan ⁴	26-51 6-51 40-0 14-21 0-48 10-17 24-14 3-24 0-37 14-14 42-13 0-55 22-16 21-52 19-33 14-44 13-45 3-28 14-19 3-34 20-16 7-63 7-14 0-31 0-21 19-11 10-14 0-24 23-12
Michigan* W Michigan* W 1970 (3-6-1) Oregon State L Southern Cal* L Arizona L Wisconsin* W Purdue* L Mich. State L Minnesota T Indiana* W Michigan L Ullinois* W 1971 (1-10-0) Ohio State L Penn State* L Mich. State L Purdue L Northwestern* L Mich. State L Wisconsin* W Michigan L Mich. State L Wisconsin* W Michigan L Mich. State L Oregon State L Michigan L Michigan L Illinois L 1972 (3-7-1) Ohio State L Oregon State* W Penn State L Northwestern W Michigan L Illinois L Mich. State L Northwestern W Minnesota L Minnesota L Minnesota L	20-17 6-51 40-0 14-21 0-48 10-17 24-14 3-24 0-37 14-14 42-13 0-55 22-16 21-52 19-33 14-44 13-45 3-28 14-19 3-34 20-16 7-63 7-14 0-31 0-21 19-11 10-14 0-24 23-12 14-43
Michigan ⁴	$\begin{array}{c} 26-71\\ 6-51\\ 40-0\\ 14-21\\ 0-48\\ 10-17\\ 24-14\\ 3-24\\ 42-13\\ 0-55\\ 22-16\\ 21-52\\ 19-33\\ 14-44\\ 13-45\\ 3-28\\ 14-19\\ 3-34\\ 20-16\\ 7-63\\ 7-14\\ 0-31\\ 0-21\\ 19-11\\ 10-14\\ 0-24\\ 23-12\\ 14-43\\ 6-6\\ \end{array}$

10// /0.0.01

 Indiana
 L
 8-16

 Illinois*
W
 15-14

 1973 (0-11-0)
 Michigan*
 L
 7-31

 UCLA
 L
 18-55
 Penn State
 L
 8-27

 Arizona*
 L
 20-23
 Northwestern
 L
 15-31

 Minnesota*
 L
 23-31
 111inois
 0-50

 Purdue*
 L
 23-48
 Wisconsin
 L
 7-35

 Ohio State
 L
 13-55
 Mich. State*
 L
 6-15

 1974 (3-8-0)
 1374
 13-65
 1374
 13-65

 1974 (3-8-0)
 Michigan
 L
 7-24

 UCLA*
 W
 21-10

 Penn State*
 L
 0-27

 Southern Cal
 L
 3-41

 Northwestern*
 W
 35-10

 Minnesota
 L
 17-23

 Illinois*
 W
 14-12

 Minnesota
 L
 17-23

 Illinois*
 W
 14-12

 Purdue
 L
 14-38

 Wisconsin*
 L
 15-28

 Ohio
 State*
 L
 10-35

 Mich.
 State
 L
 21-60

 1975 (3-8-0)

 Illinois*
 L

 Syracuse
 L

 Penn State*
 L

 Southern Cal*
 L

 Ohio State
 L

 Undiana
 W 20-10

 1976 (5-6-0)

 Illinois
L
 6-24

 Syracuse*
W
 41-3

 Penn State
W
 7-6

 Southern Cal
L
 0-55

 Ohio State*
L
 14-34

 Indiana*
L
 7-14

 Mich. State
 W 30-17

 1977 (4-7-0)

 Northwestern*
 W 24-0

 Iowa State*
 W 12-10

 Arizona*
 L 7-41

 UCLA
 L 16-34

 Minnesota*
 W 18-6

 Ohio State*
 L 6-27

 Purdue
 L 21-34

 Michigan
 L 6-23

 Indiana*
 L 21-24

 Wisconsin
 W 24-8

 Mich. State*
 L 16-22



Record by Years

		Big Ten			All Games			
Year	Coach	W-L-T	Pts.	Opp.	Rank	AA - F - 1	Pts.	Opp.
1889	None					0-1-0	0	24
1890	None					1-1-0	97	14
1891	None					3-2-0	112	68
1892	E. A. Dalton					3-2-1	124	68
1893	Benjamin Donnelly					3-4-0	178	161
1894	Roger Sherman					4-4-1	146	158
1895	None					2-5-0	42	140
1896	A. E. Bull					7-1-1	132	12
1897	Otto Wagonhurst					4-4-0	66	104
1898	Alden Knipe					3-4-2	67	95
1899	Alden Knipe					8-0-1	221	5
1900	Alden Knipe	2-0-1	50	10	T1	7-0-1	311	12
1901	Alden Knipe	0-3-0	0	93	T7	6-3-0	85	115
1902	Alden Knipe	0-3-0	0	221	Τ7	5-4-0	121	238
1903	John Chalmers	1-1-0	12	75	5	9-2-0	171	102
1904	John Chalmers	0-3-0	0	79	T7	7-4-0	257	109
1905	John Chalmers	0-2-0	0	81	T7	8-2-0	309	86
1906	Mark Catlin	0-1-0	4	18	T6	2-3-0	43	75
1907	Mark Catlin	1-1-0	30	18	4	3-2-0	90	48
1908	Mark Catlin	0-1-0	0	22	T6	2-5-0	132	65
1909	John Griffith	0-1-0	0	41	T7	2-4-1	58	97
1910	Jess Hawley	1-1-0	21	10	4	5-2-0	94	15
1911	Jess Hawley	2-2-0	23	36	T4	3-4-0	34	53
1912	Jess Hawley	1-3-0	44	124	T6	4-3-0	130	138
1913	Jess Hawley	2-1-0	144	29	T2	5-2-0	310	51
1914	Jess Hawley	1-2-0	27	14	7	4-3-0	205	36
1915	Jess Hawley	1-2-0	35	76	7	3-4-0	92	149
1916	Howard Jones	0-2-0	37	93	T8	4-3-0	121	156
1917	Howard Jones	0-2-0	14	45	T8	3-5-0	91	141
1918	Howard Jones	2-1-0	29	26	T4	6-2-1	123	36
1919	Howard Jones	2-2-0	36	31	6	5-2-0	90	44
1920	Howard Jones	3-2-0	65	44	5	5-2-0	142	54
1921	Howard Jones	5-0-0	123	15	1	7-0-0	185	36
1922	Howard Jones	5-0-0	141	33	T1	7-0-0	212	33
1923	Howard Jones	3-3-0	60	52	T5	5-3-0	124	55
1924	Burton Ingwersen	3-1-1	43	45	T2	6-1-1	106	50
1925	Burton Ingwersen	2-2-0	27	49	T4	5-3-0	122	74
1926	Burton Ingwersen	0-5-0	28	110	T8	3-5-0	113	117
1927	Burton Ingwersen	1-4-0	22	77	Т9	4-4-0	107	83
1928	Burton Ingwersen	3-2-0	41	36	T4	6-2-0	147	42
1929	Burton Ingwersen	2-2-2	36	28	T5	4-2-2	128	28
1930	Burton Ingwersen	0-1-0	0	20	Т9	4-4-0	88	74
1931	Burton Ingwersen	0-3-1	0	75	Т9	1-6-1	7	131
1932	O. M. (Ossie) Solem	0-5-0	12	129	10	1-7-0	62	171
1933	O. M. (Ossie) Solem	3-2-0	60	42	T5	5-3-0	131	56
and the second second	and the second s							

	Coach	W-L-T	Big To Pts.	en Opp.	Rank	All o	ames	
Year	O M. (Ossie) Solem	1-3-1	45	108	T8	W-L-T		Opp.
1934 1935	O. M. (Ossie) Solem	1-2-2	37	31	8	2-5-1 4-2-2	98	153
1936	o M (Ocsie) Solem	0-4-1	13	96	T8	3-4-1	122	39
1937	1 Tubbe	0-5-0	22	71	T9	1-7-0	85 36	103
1938	Irl Tubbs	1-3-1	43	80	8	1-6-1	46	120
1939	Edward Anderson	4-1-1	82	85	2	6-1-1	130	135 91
1940	Edward Anderson	2-3-0	66	84	Т6	4-4-0	125	98
1941	Edward Anderson	2-4-0	53	77	6	3-5-0	91	99
1942	Edward Anderson	3-3-0	61	87	T5	6-4-0	148	135
1943	E. P. (Slip) Madigan	0-4-1	43	94	9	1-6-1	83	153
1944		0-6-0	20	204	T8	1-7-0	53	240
1945		1-5-0	54	228	T8	2-7-0	74	310
1946		3-3-0	63	44	4	5-4-0	129	92
1947		2-3-1	79	136	T6	3-5-1	145	179
1948	and the second se	2-4-0	67	89	T5	4-5-0	127	142
1949		3-3-0	118	147	T5	4-5-0	184	247
1950		2-4-0	81	159	6	3-5-1	121	201
195	and a second	0-5-1	91	196	9	2-5-2	161	233
195		2-5-0	107	167	T6	2-7-0	121	220
195		3-3-0	98	58	T5	5-3-1	187	91
195		4-3-0	126	101	5	5-4-0	192	141
195		2-3-1	111	116	7	3-5-1	166	173
195		5-1-0	88	54	1	9-1-0	219	84
195 195		4-1-1	152	72	3	7-1-1	263	112
195		5-1-0	173	100	1	8-1-1	272	146
196		3-3-0	119	68	6	5-4-0	233	100
196		5-1-0	163	89	T1	8-1-0	234	108
196	Contraction of the second s	2-4-0	110	100	T7	5-4-0	215	162
196		3-3-0	87	116	T5	4-5-0	127	166
196		2-3-1	95	91	8	3-3-2	126	112
196		1-5-0	108	139	T9	3-6-0	170	209
196		0-7-0	47	150	10	1-9-0	94	192
196	ing inagoi	1-6-0	52	172	10	2-8-0	86	253
196	ing inagoi	0-6-1	113	174	Т9	1-8-1	161	277
196	ing inagoi	4-3-0	256	190	T5	5-5-0	322	289
197	ing inger	3-4-0	149	179	T5	5-5-0	255	
197	ind indger	3-3-1	105	173	4	3-6-1	129	
	- auterbur	1-8-0	88	302	10	1-10-0	121	379
197	Lauterbul	2-6-1	80	183	T8	3-7-1	109	
197:	Lauterbur	0-8-0	94	296	Т9	0-11-0	140	
197	⁴ Bob Commings	2-6-0	133	230	Τ7	3-8-0	Value	
197	Bob Commings	3-5-0	149	212	Τ7	3-8-0		
197	Bob Commings	3-5-0	113	170	Τ7	5-6-0		
197	7 Bob Commings	3-5-0	136	144	Т6	4-7-0	171	229
	TOTALS	139-239-2				352-359	-33	

Herky and the Hawkeyes

The University of Iowa borrowed its athletic nickname from the state of Iowa many years ago. The name Hawkeye was originally applied to a hero in a fictional novel. The Last of the Mohicans, written by James Fenimore Cooper. Author Cooper had the Delaware Indians bestow the name on a white scout who lived and hunted with them.



In 1838, 12 years after the book was published, people in the territory of lowa acquired the nickname, chiefly through the efforts of Judge David Rorer of Burlington and James G. Edwards of Ft. Madison. Edwards, editor of the Ft. Madison. Edwards, editor of the Ft. Madison *Patriot*, moved his paper to Burlington in 1843 and renamed it the *Burlington Hawk-Eye*. The two men continued their campaign to popularize the name and were rewarded when territorial officials gave it their formal approval.

The Hawkeye nickname gained a tangible symbol in 1948 when a cartoon character, later to be named Herky the Hawk, was hatched. The creator was Richard Spencer III, instructor of journalism. The impish hawk was an immediate hit and he acquired a name through a state-wide contest staged by the athletic department. John Franklin, a Belle Plaine alumnus, was the man who suggested Herky.

Since his birth more than 25 years ago, Herky has symbolized Iowa athletics and epitomized University life. He even donned a military uniform during the Korean War and became the insignia of the 124th Fighter Squadron.

During the mid-1950s Herky came to life at a football game as the Iowa mascot with a black leather head and gold felt feathers. Since then Herky has become a familiar figure at Hawkeye athletic events.

Floyd of Rosedale

A bet in 1935 between Minnesota Governor Floyd B. Olson and Iowa Governor Clyde Herring gave birth to Floyd of Rosedale. Tensions between the two state universities had been running high and a wager was made in an effort to relieve the situation. After lowa lost the game, Herring presented Olson with Floyd of Rosedale, a fullblooded champion pig and a brother of Blue Boy of Will Rogers's movie, "State Fair." Olson presented the pig to the University of Minnesota and commissioned St. Paul sculptor Charles Brioscho to capture Floyd's image. The result is a bronze pig 21 inches long and 15 inches high. Floyd currently resides in Iowa City as a result of last year's lowa victory.





Captains Dave Becker, Tim Gutshall, Jon Lazar, and Tom Rusk